
# Absolute Return Manager Watch<sup>™</sup> Survey for the month ending February 2023





Alexforbes: winner of the Best Investment Survey Provider at the Africa Global Funds Awards for 2019, 2020 and 2021



				GEN	ERAL INFORMATION				
	Portfolio Inception date	GIPS™ (Verified/ Compliant)	Global / Domestic Mandate	Managed ito Regulation 28? (Y/N)			No.of funds in composite	Portfolio Size (R m)	Admin - efficiency : Date data submitted
					STMENT MANAGERS EADLINE CPI + 3%				
				H	EADLINE CPI + 3%	Torrels both positive returns even quarter and CDL 20/ pp. or Cosh (20/ pp. ever relling			
OMIG Capital Builder	Mar 2008	v	Domestic	Y	Headline CPI + 3%	Targets both positive returns every quarter and CPI+3% pa, or Cash+2% pa over rolling 3-year periods.	1	734	10 Mar 2023
Absa Asset Management Absolute CPI +3%	Oct 2002	V	Domestic	Y	Headline CPI + 3%		1	2 221	07 Mar 2023
Alexander Forbes Investments Stable Focus Balondolozi Absolute Return Fund	Apr 2005 Mar 2012	С	Domestic Domestic	Y	Headline CPI + 3% Headline CPI + 3%	No negative returns over rolling 12 month period	N/A 1	4 054	10 Mar 2023 09 Mar 2023
Mianzo Absolute Return Fund	Jan 2015		Domestic	Ŷ	Headline CPI + 3%	Limit negative returns in any 1 year rolling period.	1	723	14 Mar 2023
Momentum Investments Real Return	Jul 2003		Domestic	V	Headline CPI + 3%		1	319	14 Mar 2023
Prescient Positive Return	Jan 1999	V	Domestic	Y	Headline CPI + 3%		7	1 215	10 Mar 2023
PSG Stable Fund	Sep 2011		Domestic	Y	Headline CPI + 3%		1	2 893	09 Mar 2023
						SIM targets low volatility real returns that match the upside return objective (e.g. CPI+X %) over rolling three-year periods. At the same time, they target not to lose capital over			
SIM Absolute	Dec 2001	v	Domestic	Y	Headline CPI + 3%	rolling one-year periods	3	2 179	07 Mar 2023
Taquanta True Absolute	Oct 2013	V	Domestic	N	Headline CPI + 3%		1	7 134	14 Mar 2023
Alexander Forbes Investments Stable Focus Combined			Domestic and Global				N/A	3 022	10 Mar 2023
Matrix Global Absolute CPI + 3%	Jun 2014		Domestic and Global	Y	Headline CPI + 3%		1	4 577	09 Mar 2023
Truffle Low Equity Fund	Aug 2016		Domestic and Global	~	Headline CPI + 3%	Provide investment protection over a rolling one-year period, and generate income over the medium term at low levels of risk.		3 988	09 Mar 2023
Trane Low Equity Pana	Aug 2016		Domestic and Global		Headline GFI # 3%	Capital protection over rolling 12 month periods, and CPI + 3% over a 3 year rolling		3 900	09 Wal 2023
SIM CPI + 3% Global	Aug 2007	V	Domestic and Global	Y	Headline CPI + 3%	period	4	503	07 Mar 2023
SMM Cautious Absolute Fund	Apr 2018		Domestic and Global		Headline CPI + 3%		N/A	76	06 Mar 2023
				HEADLINE CPI + 4%	6				
Coronation Absolute Domestic	Jan 2004	V	Domestic	Y	Headline CPI + 4%	Preserve capital over a rolling 12m period	5	2 046	10 Mar 2023
Absa Asset Management Absolute Domestic CPI+4%	Aug 2009	V	Domestic	Y	Headline CPI + 4%		5	2 122	07 Mar 2023
Alexander Forbes Investments Real Return Focus Local Argon SA Absolute Return	May 2003 Oct 2006	v	Domestic Domestic	Y	Headline CPI + 4% Headline CPI + 4%	No negative returns over rolling 12 month period No negative returns over 1 year rolling period.	N/A 1	5 581 209	10 Mar 2023 08 Mar 2023
Sentio Absolute Return Fund	Feb 2011	· ·	Domestic	Y	Headline CPI + 4%	No negative returns over 1 year rolling period.	2	261	09 Mar 2023
Mergence CPI + 4% Fund Momentum Investments Absolute Strategies	Oct 2009 Dec 2003	V	Domestic Domestic	Y	Headline CPI + 4% Headline CPI + 4%		5	189 905	13 Mar 2023 14 Mar 2023
Abax Absolute fund	Jul 2012		Domestic and Global	Ý	Headline CPI + 4%		1	7 264	10 Mar 2023
Absa Asset Management Absolute Global CPI +4%	Dec 2006	V	Domestic and Global	Y	Headline CPI + 4%		3	3 499	07 Mar 2023
Alexander Forbes Investments Real Return Focus Portfolio	Nov 2002		Domestic and Global	Y	Headline CPI + 4%	No negative returns over rolling 12 month period	N/A	2 992	10 Mar 2023
Argon Absolute Return Global Balanced CPI+4% Fund	Oct 2015	V	Domestic and Global	Y	Headline CPI + 4%	-	3	1 140	08 Mar 2023
Matrix Global Absolute CPI+4%	Nov 2017		Domestic and Global	Y	Headline CPI + 4%		1	2 727	09 Mar 2023
Old Mutual Multi-Managers Defensive Balanced Fund OMIG Stable Growth Fund	Sep 2002 Jul 2007	V V	Domestic and Global Domestic and Global	Y	Headline CPI + 4% Headline CPI + 4%	Non-negative returns over rolling 1-year periods	1	727	10 Mar 2023 10 Mar 2023
Sasfin Absolute Fund	Mar 2013	· ·	Domestic and Global	Ŷ	Headline CPI + 4%		2	1 095	10 Mar 2023
				HEADLINE CPI + 5%	6	The primary objective is to outperform CPI by 5% (gross of fees) over a rolling 3-year period. The secondary objective is to reduce the risk of capital loss over any rolling 12-			
M&G Domestic Real Return Plus 5%	Nov 2009	v	Domestic	Y	Headline CPI + 5%	month period. SIM targets low volatility real returns that match the upside return objective (e.g. CPI+X %) over rolling three-year periods. At the same time, they target not to lose capital over	3	1 301	07 Mar 2023
SIM CPI + 5%	Jan 2007	v	Domestic	Y	Headline CPI + 5%	rolling one-year periods	1	538	07 Mar 2023
Argon Absolute Return CPI+5%	Oct 2017	V	Domestic and Global	Y	Headline CPI + 5%	December and the same and the states and a	2	417	08 Mar 2023
Coronation Absolute Foord Absolute	Aug 1999 Jun 2002	V	Domestic and Global Domestic and Global	Y	Headline CPI + 5% Headline CPI + 5%	Preserve capital over a rolling 12m period	1	3 307 185	10 Mar 2023 06 Mar 2023
						The primary objective is to outperform CPI by 5% (gross of fees) over a rolling 3-year			
M&G Real Return + 5%	Dec 2002	v	Domestic and Global	Y	Headline CPI + 5%	period. The secondary objective is to reduce the risk of capital loss over any rolling 12- month period.	2	21 687	07 Mar 2023
Mergence Global CPI+5% Fund	Sep 2012	V	Domestic and Global	Y	Headline CPI + 5%		2	7 432	13 Mar 2023
Nedgroup Investments Opportunity Fund OMIG Wealth Defender	Jun 2011 Aug 2003	C V	Domestic and Global Domestic and Global	Y	Headline CPI + 5% Headline CPI + 5%		N/A	7 714 4 824	13 Mar 2023 10 Mar 2023
		v				SIM targets low volatility real returns that match the upside return objective (e.g. CPI+X %) over rolling three-year periods. At the same time, they target not to lose capital over	17	9 777	
SIM CPI + 5% Global	Dec 2003	v	Domestic and Global	<u> </u>	Headline CPI + 5%	rolling one-year periods	17	3111	07 Mar 2023
SMM Moderate Absolute Fund	May 2003		Domestic and Global	Y	Headline CPI + 5%		1	1 096	06 Mar 2023
STANLIB Absolute Plus Fund STANLIB Multi-Manager Real Return Fund	Dec 2005 Mar 2005	V	Domestic and Global Domestic and Global	Y	Headline CPI + 5% Headline CPI + 5%	Capital preservation over a rolling 12 month period	0	7 181	13 Mar 2023 14 Mar 2023
Constant manager (Carryotan Fang	10101 2003		Somestic and Global	IN				1000	. 4 IVIdi 2023
				HEADLINE CPI + 6%					
						The primary objective is to outperform CPI by 6% (gross of fees) over a rolling 3-year period. The secondary objective is to reduce the risk of capital loss over any rolling 12- month period. The primary objective is to outperform CPI by 6% (gross of fees) over a rolling 3-year period. The secondary objective is to reduce the risk of capital loss over			
M&G Domestic Real Return Plus 6%	Dec 2002	v	Domestic	Y	Headline CPI + 6%	any rolling 12-month period.	3	1 947	07 Mar 2023
SIM CPI + 6%	Jan 2003	v	Domestic	v	Headline CPI + 6%	SIM targets low volatility real returns that match the upside return objective (e.g. CPI+X %) over rolling three-year periods. At the same time, they target not to lose capital over rolling one-year periods	1	921	07 Mar 2023
		v				The fund performance objectives is no negative returns in any 1 year rolling period and			
Mianzo Global Absolute Return - CPI+6% Ninety One Opportunity Composite	Mar 2016 Aug 1999	V	Domestic and Global Domestic and Global	Y Y	Headline CPI + 6% Headline CPI + 6%	out performance of the benchmark (CPI+6% over a 3 vear period). Capital protection over rolling 12 month periods and CPI + 6% over a 3 year rolling	1	1 626 75 379	14 Mar 2023 10 Mar 2023
SIM CPI + 6% Global	Oct 2001	v	Domestic and Global	Y	Headline CPI + 6%	Capital protection over rolling 12 month periods and CP1 + 6% over a 3 year rolling period	6	1 279	07 Mar 2023
	1				TOTAL			219 710	I

			Empowerment Shareholding		We endorse/are	e signatories to:
Manager	Empowerment Rating	Total empowerment Shareholding (%)	Ownership/Partner(s)	Empowerment shareholding composition as a percentage of total empowerment ownership	CRISA (Code for Responsible Investing in South Africa)	PRI (United Nations Principle: for Responsible Investing
Abax Investments	Level 3	20.24%	Ikamva Abax Group Pty Ltd	100.00%	Yes	No
Absa Asset Management	Level 1	58.23%	Flow-through from Absa Financial Services Limited Flow-through from ARC Financial Services Investments (Pty) Ltd Flow-through from Sanlam Limited	17.50% 20.60% 61.90%	Yes	Yes
Alexander Forbes Investments	Level 1	51.38%	Flow-through from Alexforbes Group Holdings	100.00%	Yes	Yes
Argon	Level 1	78.90%	External Holding Staff Share Trust	33.00% 18.00% 49.00%	Yes	Yes
Balondolozi Investment Services	Level 1	54.07%	Balondolozi Employee Trust Fund Pedro Samuel Family Trust	49.00%	Yes	Yes
Coronation	Level 1	30.52%	Black Staff Black-non-staff Imvula	35.32% 10.45% 54.23%	Yes	Yes
Foord	Level 4	22.40%	Black senior management Imbewu Yethu Empowerment Investments (RF)(Pty) Ltd	10.71% 89.29%	Yes	Yes
MandG Investments	Level 1	31.57%	MandG Staff Thesele Group	30.32% 69.68%	Yes	Yes
Matrix Fund Managers	Level 1	29.15%	Employees Sanlam Investment Holdings	21.48% 78.52%	Yes	Yes
Mergence Investment Managers	Level 2	79.51%	1x senior staff member Non-South African (Male) 1x senior staff member white (female) 3x senior staff members white (Male) 4x senior staff members black (Male) Founding partner/s and staff black (Male)	2.19% 2.19% 15.03% 17.35% 63.24%	Yes	Yes
Mianzo Asset Management	Level 1	100.00%	Luvo Tyandela Mianzo Employee Trust	55.00% 45.00%	Yes	Yes
Momentum AM	Level 1	52.05%	Coronation Asset Management Shareholder Government Employees Pension Fund Kagiso Tiso Other shareholders Rand Merchant Investment Holdings	20.90% 8.70% 7.40% 36.70% 26.30%	Yes	Yes
Nedgroup Investments	Level 1	40.07%	Nedbank Limited	100.00%	Yes	Yes
Ninety One	Level 1	26.22%	Ninety One Limited	100.00%	Yes	Yes
Old Mutual Multi-Managers	Level 1	22.60%	Flow-through from Old Mutual Life Assurance Company (SA)	100.00%	Yes	Yes
OMIG	Level 1	28.79%	Flow-through from Old Mutual Limited	100.00%	Yes	Yes
Prescient	Level 1	54.20%	Prescient South Africa (Pty) Ltd	100.00%	Yes	Yes
PSG Asset Management	Level 8	8.36%	Empowerment Shareholding Flow-through from Absa Financial Services Limited Flow-through from ARC Financial Services Investments (Pty) Ltd	100.00% 17.50% 20.60%	Yes	Yes
Sanlam Multi-Managers	Level 1	58.23%	Flow-through from Sanlam Limited	61.90%	Yes	Yes
Sasfin Asset Managers	Level 1	73.77%	Wiphold Mohamed Mayet Rayhaan Joosub RMI Investment Managers Sentio Staff Trust Trougot von Czettritz	100.00% 25.30% 25.30% 30.00% 14.30% 5.10%	Yes	<u>No</u>
SIM	Level 1	58.23%	Flow-through from Absa Financial Services Limited Flow-through from ARC Financial Services Investments (Pty) Ltd Flow-through from Sanlam Limited	17.50% 20.60% 61.90%	Yes	Yes
STANLIB	Level 1	32.72%	Liberty Group	100.00%	Yes	Yes
STANLIB Multi Managers	Level 2	22.90%	Liberty Group DEC Investment Holding Company (Pty) Ltd Taquanta Black Staff	100.00% 53.23% 5.13%	Yes	Yes
Taquanta Asset Managers	Level 1	56.97%	Work Biz Trading (Pty) Ltd	41.64%	Yes	No
Truffle	Level 1	23.80%	RMI Investment Managers Staff	88.70% 11.30%	Yes	No

			INVI	ESTMENT DATA	A TO THE END OI	F FEBRUARY 2	2023						
				PEF	RFORMANCE DA	ТА							
	Month	Quarter	Year to Date	1	Year	3 Ye	ears (p.a.)	5 Ye	ars (p.a.)	7 Ye	ears (p.a.)	10 Ye	ears (p.a.)
	Portfolio	Portfolio	Portfolio	Portfolio	Benchmark	Portfolio	Benchmark	Portfolio	Benchmark	Portfolio	Benchmark	Portfolio	Benchmark
				HE	EADLINE CPI + 3%								
Absa Asset Management Absolute CPI +3%	0.28%	2.45%	1.85%	6.68%	9.89%	7.52%	8.25%	8.78%	7.84%	8.90%	8.02%	8.21%	8.16%
Alexander Forbes Investments Stable Focus	0.13%	2.98%	2.39%	7.02%	9.89%	8.58%	8.25%	7.66%	7.84%	7.75%	8.02%	7.65%	8.16%
Alexander Forbes Investments Stable Focus Combined	0.47%	3.96%	3.39%	7.43%	9.89%	8.43%	8.25%	8.21%	7.84%	7.71%	8.02%	*	*
Balondolozi Absolute Return Fund	-0.71%	3.97%	3.94%	7.11%	9.89%	12.10%	8.25%	10.03%	7.84%	9.61%	8.02%	*	*
Matrix Global Absolute CPI + 3%	0.22%	3.30%	3.52%	8.21%	9.89%	12.10%	8.25%	9.52%	7.84%	9.65%	8.02%	*	*
Mianzo Absolute Return Fund	-0.59%	3.38%	3.43%	6.10%	9.89%	9.92%	8.25%	7.16%	7.84%	8.66%	8.02%	*	*
Momentum Investments Real Return	0.07%	2.18%	1.98%	7.57%	9.89%	9.97%	8.25%	8.94%	7.84%	8.64%	8.02%	8.39%	8.16%
OMIG Capital Builder	-0.63%	2.40%	2.38%	2.54%	9.89%	6.69%	8.25%	5.45%	7.84%	6.21%	8.02%	6.36%	8.16%
Prescient Positive Return	0.01%	2.46%	1.75%	1.98%	9.89%	8.43%	8.25%	7.49%	7.84%	7.24%	8.02%	7.39%	8.16%
PSG Stable Fund	2.06%	6.40%	5.88%	12.52%	9.89%	14.57%	8.25%	8.81%	7.84%	9.57%	8.02%	*	*
SIM Absolute	-0.31%	2.05%	1.60%	5.83%	9.89%	7.98%	8.25%	7.33%	7.84%	8.28%	8.02%	8.27%	8.16%
SIM CPI + 3% Global	0.01%	3.16%	3.04%	6.73%	9.89%	7.26%	8.25%	7.67%	7.84%	*	*	*	*
SMM Cautious Absolute Fund	0.69%	3.83%	3.60%	7.24%	9.89%	*	*	*	*	*	*	*	*
Taguanta True Absolute	0.80%	2.69%	1.70%	9.18%	9.89%	8.20%	8.25%	9.66%	7.84%	10.49%	8.02%	*	*
Truffle Low Equity Fund	0.50%	2.79%	3.35%	13.32%	9.89%	13.15%	8.25%	12.96%	7.84%	*	*	*	*
				HE	EADLINE CPI + 4%	16							
Abax Absolute fund	0.82%	4.40%	4.47%	10.93%	10.89%	10.27%	9.25%	9.88%	8.84%	*	*	· ·	*
Absa Asset Management Absolute Domestic CPI+4%	0.00%	2.13%	2.04%	7.30%	10.89%	9.43%	9.25%	8.13%	8.84%	8.26%	9.02%	8.05%	9.16%
Absa Asset Management Absolute Global CPI +4%	0.46%	3.04%	2.92%	7.26%	10.89%	9.13%	9.25%	7.83%	8.84%	7.03%	9.02%	7.90%	9.16%
Alexander Forbes Investments Real Return Focus Local	-0.22%	3.28%	3.35%	8.71%	10.89%	12.15%	9.25%	8.24%	8.84%	8.78%	9.02%	8.41%	9.16%
Alexander Forbes Investments Real Return Focus Portfolio	0.30%	4.47%	4.42%	8.99%	10.89%	11.01%	9.25%	8.81%	8.84%	8.42%	9.02%	8.91%	9.16%
Argon Absolute Return Global Balanced CPI+4% Fund	-0.59%	3.49%	3.85%	8.02%	10.89%	9.57%	9.25%	7.41%	8.84%	7.65%	9.02%	*	*
Argon SA Absolute Return	-0.90%	2.81%	3.12%	6.49%	10.89%	9.26%	9.25%	6.74%	8.84%	7.47%	9.02%	8.04%	9.16%
Coronation Absolute Domestic	-0.57%	3.27%	3.77%	6.90%	10.89%	12.37%	9.25%	7.47%	8.84%	8.08%	9.02%	7.62%	9.16%
Matrix Global Absolute CPI+4%	-0.02%	3.28%	3.82%	7.49%	10.89%	13.01%	9.25%	9.42%	8.84%	*	*	*	*
Mergence CPI + 4% Fund	-1.17%	2.01%	2.20%	5.17%	10.89%	9.72%	9.25%	7.11%	8.84%	7.36%	9.02%	7.14%	9.16%
Momentum Investments Absolute Strategies	-0.88%	2.17%	2.72%	6.06%	10.89%	12.16%	9.25%	8.13%	8.84%	8.27%	9.02%	7.69%	9.16%
Old Mutual Multi-Managers Defensive Balanced Fund	0.24%	6.24%	6.46%	9.16%	10.89%	9.90%	9.25%	8.71%	8.84%	7.79%	9.02%	9.10%	9.16%
ONIG Stable Growth Fund	0.02%	3.41%	3.45%	6.60%	10.89%	9.90%	9.25%	8.57%	8.84%	8.77%	9.02%	9.05%	9.16%
Sasfin Absolute Fund	0.75%	3.37%	3.45%	7.12%	10.89%	11.34%	9.25%	9.12%	8.84%	0.11%	9.02%	9.05%	9.10%
Sasin Absolute Pulla Sentio Absolute Return Fund	-1.31%	1.10%	1.78%	0.90%	10.89%	10.47%	9.25%	5.02%	8.84%	5.31%	9.02%	*	*
Consumer Drive Inflation (Headline CDI) [] Not eadler AECDI	0.00%	0.50%	0.08%		RKET STATISTIC			4.9.49/		5.029/		E 160/	
Consumer Price Inflation (Headline CPI) [I-Net code: AECPI] STEFI	-0.09%	0.56%	0.28%	6.89% 5.70%		5.25% 4.80%		4.84%		5.02% 6.27%		5.16% 6.17%	
Number of Participants	30	30	30	30		29		29		24		16	

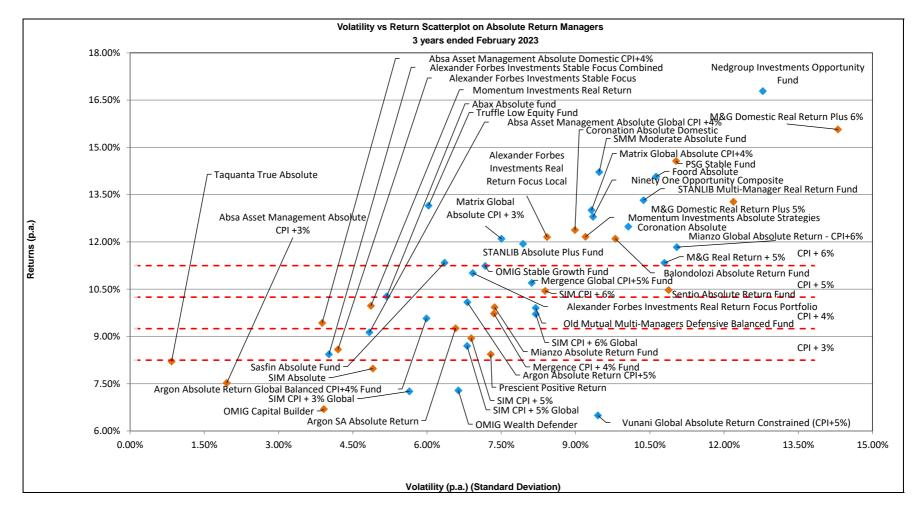
			INV	ESTMENT DAT	TO THE END O	F FEBRUARY 2	023						
				PE	RFORMANCE DA	ТА							
	Month		Year to Date			3 Ye	ars (p.a.)	5 Ye	ars (p.a.)	7 Years (p.a.)		10 Ye	ars (p.a.)
	Portfolio	Portfolio	Portfolio	Portfolio	Benchmark	Portfolio	Benchmark	Portfolio	Benchmark	Portfolio	Benchmark	Portfolio	Benchmark
				н	EADLINE CPI + 5								
Argon Absolute Return CPI+5%	-0.72%	3.75%	4.57%	7.67%	11.89%	10.08%	10.25%	7.66%	9.84%	*	*	*	*
Coronation Absolute	0.75%	7.25%	7.88%	8.87%	11.89%	12.48%	10.25%	9.28%	9.84%	8.95%	10.02%	9.37%	10.16%
Foord Absolute	0.59%	9.31%	9.00%	15.70%	11.89%	14.07%	10.25%	10.01%	9.84%	7.99%	10.02%	9.71%	10.16%
M&G Domestic Real Return Plus 5%	-0.57%	3.35%	3.19%	7.58%	11.89%	13.27%	10.25%	7.17%	9.84%	8.25%	10.02%	*	*
M&G Real Return + 5%	0.33%	5.10%	4.97%	9.54%	11.89%	11.33%	10.25%	7.48%	9.84%	7.30%	10.02%	8.77%	10.16%
Mergence Global CPI+5% Fund	-0.76%	3.62%	4.89%	6.85%	11.89%	10.70%	10.25%	8.40%	9.84%	8.40%	10.02%	8.67%	10.16%
Nedgroup Investments Opportunity Fund	-0.03%	4.93%	4.49%	16.59%	11.89%	16.79%	10.25%	12.02%	9.84%	10.48%	10.02%	11.25%	10.16%
OMIG Wealth Defender	-0.25%	2.66%	2.67%	1.22%	11.89%	7.29%	10.25%	6.09%	9.84%	6.26%	10.02%	7.63%	10.16%
SIM CPI + 5%	-0.94%	2.01%	2.20%	5.85%	11.89%	8.94%	10.25%	7.16%	9.84%	8.22%	10.02%	8.48%	10.16%
SIM CPI + 5% Global	-0.03%	3.93%	4.57%	7.30%	11.89%	8.70%	10.25%	8.44%	9.84%	8.28%	10.02%	9.33%	10.16%
SMM Moderate Absolute Fund	0.81%	4.57%	5.06%	8.61%	11.89%	14.22%	10.25%	11.92%	9.84%	10.11%	10.02%	10.77%	10.16%
STANLIB Absolute Plus Fund	0.33%	3.21%	4.62%	11.62%	11.89%	11.94%	10.25%	9.71%	9.84%	9.12%	10.02%	9.62%	10.16%
STANLIB Multi-Manager Real Return Fund	0.51%	5.82%	6.62%	8.97%	11.89%	13.32%	10.25%	10.22%	9.84%	9.16%	10.02%	9.28%	10.16%
				L	EADLINE CPI + 6	2/				I		<u> </u>	
	0.700/	0.740/	1.000/				11.05%	7.74%	10.84%	9.04%	11.02%	9.17%	44.400/
M&G Domestic Real Return Plus 6%	-0.70%	3.74%	4.09%	8.66%	12.89%	15.57%	11.25%			9.04%	11.02%	9.17%	11.16%
Mianzo Global Absolute Return - CPI+6%	-0.19%	4.14%	4.54%	5.18%	12.89%	11.83%	11.25%	8.53%	10.84%			-	
Ninety One Opportunity Composite	0.57%	7.59%	7.47%	11.55%	12.89%	12.79%	11.25%	10.33%	10.84%	8.76%	11.02%	10.26%	11.16%
SIM CPI + 6%	-1.35%	2.02%	2.62%	5.71%	12.89%	10.44%	11.25%	7.56%	10.84%	8.58%	11.02%	8.92%	11.16%
SIM CPI + 6% Global	-0.36%	3.99%	4.90%	7.16%	12.89%	9.71%	11.25%	8.55%	10.84%		*		
				MA	RKET STATISTI	CS		1				1	
Consumer Price Inflation (Headline CPI) [I-Net code: AECPI]	-0.09%	0.56%	0.28%	6.89%		5.25%		4.84%		5.02%		5.16%	
STEFI	0.54%	1.69%	1.13%	5.70%		4.80%		5.78%		6.27%		6.17%	
Number of Participants	18	18	18	18		18		18		15		14	

Return (p.a.)           Absa Asset Management Absolute CPI +3%         6.68%           Alexander Forbes Investments Stable Focus         7.02%           Alexander Forbes Investments Stable Focus Combined         7.43%           Balondolozi Absolute Return Fund         7.11%           Matrix Global Absolute CPI + 3%         8.21%           Mianzo Absolute Return Fund         6.10%           Momentum Investments Real Return         7.57%           OMIG Capital Builder         2.54%           Prescient Positive Return         1.98%           PSG Stable Fund         12.52%           SIM Absolute         5.83%           SIM Cautious Absolute Fund         7.24%           Taquanta True Absolute         9.18%           Truffle Low Equity Fund         13.32%           Absa Asset Management Absolute Global CPI+4%         7.30%           Absa Asset Management Absolute Global CPI+4%         7.26%           Alexander Forbes Investments Real Return Focus Portfolio         8.99%           Argon Absolute Return         6.49%           Coronation Absolute Domestic         6.49%	Volatility 2.26% 4.13% 4.46% 10.89% 6.47% 5.49% 3.97% 5.01% 7.12% 7.57% 5.37% 5.37%	83.33% 75.00% 66.67% 50.00% 66.67% 58.33% 66.67% 66.67% 66.67% 66.67% 66.67% 66.67%	1 Year Worst month -0.61% -1.63% -1.63% -1.61% -2.54% -1.87% -1.87% -1.77% -2.49% -4.84% -3.57%	Maximum drawdown H -0.61% -1.63% -1.61% -6.29% -2.54% -2.35% -1.77% -2.61% -5.87%	3 Year Return (p.a.) EADLINE CPI + 3 7.52% 8.58% 8.43% 12.10% 12.10% 9.92% 9.92%	Volatility % 1.95% 4.20% 4.02% 9.80% 7.50% 7.37% 4.87%	3 Years % positive months 91.67% 83.33% 75.00% 69.44% 77.78% 75.00%	Worst month -1.14% -3.83% -2.49% -7.35% -5.58%	Maximum drawdown -1.14% -3.83% -2.49% -7.35% -5.58%	5 Year Return (p.a.) 7.66% 8.21% 10.03% 9.52%	Volatility 1.62% 3.50% 3.59% 8.28% 6.43%	5 Years % positive months 95.00% 85.00% 76.67% 68.33%	Worst month -1.14% -3.83% -2.49% -7.35%	Maximum drawdown -1.14% -4.64% -2.84% -10.00%
Return (p.a.)           Absa Asset Management Absolute CPI +3%         6.68%           Alexander Forbes Investments Stable Focus         7.02%           Alexander Forbes Investments Stable Focus Combined         7.43%           Balondolozi Absolute Return Fund         7.11%           Matrix Global Absolute Return Fund         8.21%           Minzo Absolute Return Fund         6.10%           Momentum Investments Real Return         7.57%           OMIG Capital Builder         2.54%           Prescient Postiwe Return         1.98%           PSG Stable Fund         12.52%           SIM Absolute         5.83%           SIM Cautious Absolute Fund         7.24%           Taquanta True Absolute Fund         7.24%           Truffle Low Equity Fund         13.32%           Abax Absolute fund         10.93%           Abas Absolute fund         1.03%           Abas Absolute fund         1.03%           Abas Absolute fund         10.93%           Abas Absolute Fund         1.03%           Abas Absolute Fund         1.04%           Truffle Low Equity Fund         13.32%           Abax Absolute Fund         10.93%           Absa Asset Management Absolute Domestic CPI+4%         7.26%	2.26% 4.13% 4.46% 10.89% 6.47% 5.97% 5.01% 7.12% 7.57% 4.45% 5.37% 5.75%	months 83.33% 75.00% 66.67% 66.67% 58.33% 75.00% 58.33% 66.67% 83.33% 66.67%	-0.61% -1.63% -4.24% -2.54% -1.87% -1.87% -1.77% -2.49% -4.84%	drawdown H -0.61% -1.63% -6.29% -2.54% -2.35% -1.77% -2.61%	Return (p.a.) EADLINE CPI + 3 7.52% 8.58% 8.43% 12.10% 12.10% 9.92% 9.97%	% 4.20% 4.02% 9.80% 7.50% 7.37%	91.67% 83.33% 75.00% 69.44% 77.78%	-1.14% -3.83% -2.49% -7.35% -5.58%	drawdown -1.14% -3.83% -2.49% -7.35% -5.58%	Return (p.a.) 8.78% 7.66% 8.21% 10.03%	1.62% 3.50% 3.59% 8.28%	95.00% 85.00% 76.67% 68.33%	-1.14% -3.83% -2.49%	drawdown -1.14% -4.64% -2.84%
Alexander Forbes Investments Stable Focus         7.02%           Alexander Forbes Investments Stable Focus Combined         7.43%           Balondolozi Absolute Return Fund         7.11%           Matrix Global Absolute CPI + 3%         8.21%           Mianzo Absolute Return Fund         6.10%           Momentum Investments Real Return         7.57%           OMIG Capital Builder         2.54%           Prescient Positive Return         1.98%           SIM Absolute Fund         12.52%           SIM Absolute Return         7.24%           Taquanta True Absolute Fund         7.24%           Truffie Low Equity Fund         13.32%           Abax Absolute fund         10.93%           Abasa Absolute fund         10.93%           Abax Absolute fund         10.33%           Abax Absolute fund         7.26%           Alexander Forbes Investments Real Return Focus Local         8.71%           Alexander Forbes Investments Real Return Focus Portfolio         8.99%           Argon Absolute Return Global Balanced CPI+4% Fund         8.02%           Argon Absolute Return Global Balanced CPI+4% Fund         8.02%	4.13% 4.46% 10.89% 6.47% 5.49% 3.97% 5.01% 7.12% 7.57% 4.45% 5.37% 5.75%	75.00% 66.67% 50.00% 66.67% 75.00% 58.33% 66.67% 83.33% 66.67% 66.67%	-1.63% -1.61% -4.24% -2.54% -1.87% -1.77% -2.49% -4.84%	-0.61% -1.63% -1.61% -6.29% -2.54% -2.35% -1.77% -2.61%	7.52% 8.58% 8.43% 12.10% 12.10% 9.92% 9.97%	1.95% 4.20% 4.02% 9.80% 7.50% 7.37%	83.33% 75.00% 69.44% 77.78%	-3.83% -2.49% -7.35% -5.58%	-3.83% -2.49% -7.35% -5.58%	7.66% 8.21% 10.03%	3.50% 3.59% 8.28%	85.00% 76.67% 68.33%	-3.83% -2.49%	-4.64% -2.84%
Alexander Forbes Investments Stable Focus         7.02%           Alexander Forbes Investments Stable Focus Combined         7.43%           Balondolozi Absolute Return Fund         7.11%           Matrix Global Absolute CPI + 3%         8.21%           Mianzo Absolute Return Fund         6.10%           Momentum Investments Real Return         7.57%           OMIG Capital Builder         2.54%           Prescient Positive Return         1.98%           SIM Absolute Fund         12.52%           SIM Absolute Return         7.24%           Taquanta True Absolute Fund         7.24%           Truffie Low Equity Fund         13.32%           Abax Absolute fund         10.93%           Abasa Absolute fund         10.93%           Abax Absolute fund         10.33%           Abax Absolute fund         7.26%           Alexander Forbes Investments Real Return Focus Local         8.71%           Alexander Forbes Investments Real Return Focus Portfolio         8.99%           Argon Absolute Return Global Balanced CPI+4% Fund         8.02%           Argon Absolute Return Global Balanced CPI+4% Fund         8.02%	4.13% 4.46% 10.89% 6.47% 5.49% 3.97% 5.01% 7.12% 7.57% 4.45% 5.37% 5.75%	75.00% 66.67% 50.00% 66.67% 75.00% 58.33% 66.67% 83.33% 66.67% 66.67%	-1.63% -1.61% -4.24% -2.54% -1.87% -1.77% -2.49% -4.84%	-1.63% -1.61% -6.29% -2.54% -2.35% -1.77% -2.61%	8.58% 8.43% 12.10% 12.10% 9.92% 9.97%	4.20% 4.02% 9.80% 7.50% 7.37%	83.33% 75.00% 69.44% 77.78%	-3.83% -2.49% -7.35% -5.58%	-3.83% -2.49% -7.35% -5.58%	7.66% 8.21% 10.03%	3.50% 3.59% 8.28%	85.00% 76.67% 68.33%	-3.83% -2.49%	-4.64% -2.84%
Alexander Forbes Investments Stable Focus Combined         7.43%           Balondolozi Absolute Return Fund         7.11%           Matrix Global Absolute CPI + 3%         8.21%           Mianzo Absolute Return Fund         6.10%           Momentum Investments Real Return         7.57%           OMIG Capital Builder         2.54%           Prescient Positive Return         1.98%           PSG Stable Fund         12.52%           SIM Absolute Global         6.73%           SIM Absolute Fund         7.24%           Taquanta True Absolute Fund         7.24%           Taquanta True Absolute Fund         7.24%           Abax Absolute Fund         13.32%           Abax Absolute Fund         7.26%           Alexander Forbes Investments Real Return Focus Local         8.71%           Alexander Forbes Investments Real Return Focus Duccal         8.71%           Alexander Forbes Investments Real Return Focus Duccal         8.99%           Argon Absolute Return Global Balanced CPI+4% Fund         8.02%           Argon Absolute Return Global Balanced CPI+4% Fund         8.02%           Argon Absolute Return Global Balanced CPI+4% Fund         8.09%	4.46% 10.89% 6.47% 5.49% 3.97% 5.01% 7.12% 7.57% 4.45% 5.37% 5.37%	66.67% 50.00% 66.67% 58.33% 75.00% 58.33% 66.67% 83.33% 66.67%	-1.61% -4.24% -2.54% -1.87% -1.77% -2.49% -4.84%	-1.61% -6.29% -2.54% -2.35% -1.77% -2.61%	8.43% 12.10% 12.10% 9.92% 9.97%	4.02% 9.80% 7.50% 7.37%	75.00% 69.44% 77.78%	-2.49% -7.35% -5.58%	-2.49% -7.35% -5.58%	8.21% 10.03%	3.59% 8.28%	76.67% 68.33%	-2.49%	-2.84%
Balondoizi Absolute Return Fund         7.11%           Matrix Global Absolute CPI + 3%         8.21%           Mianzo Absolute Return Fund         6.10%           Mianzo Absolute Return Fund         6.10%           Momentum Investments Real Return         7.57%           OMIG Capital Builder         2.54%           Prescient Positive Return         1.98%           PSG Stable Fund         12.52%           SIM Absolute         5.83%           SIM Capital Suider         6.73%           SIM Capital Subjet         5.83%           SIM Capital Absolute Fund         7.24%           Taquanta True Absolute Fund         7.24%           Truffie Low Equity Fund         10.93%           Absa Absolute fund         10.32%           Absa Absolute fund         10.93%           Absa Asset Management Absolute Oomestic CPI+4%         7.30%           Absa Asset Management Absolute Global CPI +4%         7.26%           Alexander Forbes Investments Real Return Focus Local         8.71%           Alexander Forbes Investments Real Return Focus Portfolio         8.99%           Argon Absolute Return Global Balanced CPI+4% Fund         8.02%           Argon Absolute Return Global Balanced CPI+4% Fund         6.49%           Coronation Absolute Domestic	10.89% 6.47% 5.49% 3.97% 5.01% 7.12% 7.57% 4.45% 5.37% 5.37%	50.00% 66.67% 58.33% 75.00% 58.33% 66.67% 83.33% 66.67%	-4.24% -2.54% -1.87% -1.77% -2.49% -4.84%	-6.29% -2.54% -2.35% -1.77% -2.61%	12.10% 12.10% 9.92% 9.97%	9.80% 7.50% 7.37%	69.44% 77.78%	-7.35% -5.58%	-7.35% -5.58%	10.03%	8.28%	68.33%		
Matrix Global Absolute CPI + 3%         8.21%           Mianzo Absolute Return Fund         6.10%           Momentum Investments Real Return         7.57%           OMIG Capital Builder         2.54%           Prescient Positive Return         1.98%           PSG Stable Fund         12.52%           SIM Absolute         5.83%           SIM CPI + 3% Global         6.73%           SIM Caludoux Absolute Fund         7.24%           Taquenta True Absolute         9.18%           Truffle Low Equity Fund         10.93%           Absa Absolute fund         10.93%           Absa Absolute fund         7.26%           Alexander Forbes Investments Real Return Focus Local         8.71%           Alexander Forbes Investments Real Return Focus Portfolio         8.99%           Argon Absolute Return Global Balanced CPI+4% Fund         8.02%           Argon Absolute Return Global Balanced CPI+4% Fund         8.02%           Argon Absolute Return Global Balanced CPI+4% Fund         8.02%	6.47%           5.49%           3.97%           5.01%           7.12%           7.57%           4.45%           5.37%           5.75%	66.67% 58.33% 75.00% 58.33% 66.67% 83.33% 66.67%	-2.54% -1.87% -1.77% -2.49% -4.84%	-2.54% -2.35% -1.77% -2.61%	12.10% 9.92% 9.97%	7.50%	77.78%	-5.58%	-5.58%				-7.35%	-10.00%
Mianzo Absolute Return Fund         6.10%           Momentum Investments Real Return         7.57%           OMIG Capital Builder         2.54%           Prescient Positive Return         19.8%           PSG Stable Fund         12.52%           SIM Absolute         5.83%           SIM Capital Jouider         6.73%           SIM Capital Absolute         5.83%           SIM Capital Absolute Fund         7.24%           Taquanta True Absolute Fund         7.24%           Truffle Low Equity Fund         13.32%           Abax Absolute fund         13.32%           Abax Absolute fund         7.26%           Alexander Forbes Investments Real Return Focus Local         8.71%           Alexander Forbes Investments Real Return Focus Dortolio         8.99%           Argon Absolute Return Global Balanced CPI+4% Fund         8.02%	5.49% 3.97% 5.01% 7.12% 7.57% 4.45% 5.37% 5.75%	58.33% 75.00% 58.33% 66.67% 83.33% 66.67%	-1.87% -1.77% -2.49% -4.84%	-2.35% -1.77% -2.61%	9.92% 9.97%	7.37%				9.52%	6.43%			
Momentum Investments Real Return         7.57%           OMIG Capital Builder         2.54%           Prescient Positive Return         1.98%           PSG Stable Fund         12.52%           SIM Absolute         5.83%           SIM CPI + 3% Global         6.73%           SIM Cautious Absolute Fund         7.24%           Taquanta True Absolute Fund         7.24%           Taquanta True Absolute Fund         7.24%           Abax Absolute fund         13.32%           Abax Absolute fund         13.32%           Abax Absolute fund         10.93%           Abax Absolute fund         10.93%           Abax Absolute fund         10.93%           Abax Absolute fund         10.93%           Abexander Forbes Investments Real Return Focus Local         8.71%           Alexander Forbes Investments Real Return Focus Dortolio         8.99%           Argon Absolute Return Global Balanced CPI+4% Fund         8.02%           Argon Absolute Return Global Balanced CPI+4% Fund         6.49%           Coronation Absolute Domestic         6.90%	3.97% 5.01% 7.12% 7.57% 4.45% 5.37% 5.75%	75.00% 58.33% 66.67% 83.33% 66.67%	-1.77% -2.49% -4.84%	-1.77% -2.61%	9.97%		75.00%					71.67%	-5.58%	-7.75%
OMIG Capital Builder         2.54%           Prescient Positive Return         1.98%           PSG Stable Fund         12.52%           SIM Absolute         5.83%           SIM Capital Guide         6.73%           SIM Capital Absolute         5.83%           SIM CPI + 3% Global         6.73%           SMM Cautious Absolute Fund         7.24%           Taquanta True Absolute Fund         7.24%           Truffie Low Equity Fund         10.93%           Abax Absolute fund         10.93%           Abax Absolute fund         10.93%           Abax Absolute fund         7.26%           Alexander Forbes Investments Real Return Focus Local         8.71%           Alexander Forbes Investments Real Return Focus Portfolio         8.99%           Argon Absolute Return Global Balanced CPI+4% Fund         8.02%           Argon Absolute Return Global Balanced CPI+4% Fund         6.49%           Coronation Absolute Domestic         6.90%	5.01% 7.12% 7.57% 4.45% 5.37% 5.75%	58.33% 66.67% 83.33% 66.67%	-2.49% -4.84%	-2.61%		1 97%		-7.74%	-7.74%	7.16%	6.91%	71.67%	-7.74%	-10.82%
Prescient Positive Return         1.98%           PSG Stable Fund         12.52%           SIM Absolute         5.83%           SIM CPI + 3% Global         6.73%           SMM Cautious Absolute Fund         7.24%           Taquanta True Absolute         9.18%           Truffle Low Equity Fund         13.32%           Abax Absolute fund         10.93%           Abax Absolute fund         7.20%           Abax Absolute Fund         7.30%           Abax Absolute fund         10.93%           Absa Asset Management Absolute Boloal CPI+4%         7.26%           Alexander Forbes Investments Real Return Focus Local         8.71%           Alexander Forbes Investments Real Return Focus Portfolio         8.99%           Argon Absolute Return Global Balanced CPI+4% Fund         8.02%           Argon Absolute Return Solue Domestic         6.49%           Coronation Absolute Domestic         6.90%	7.12% 7.57% 4.45% 5.37% 5.75%	66.67% 83.33% 66.67%	-4.84%			4.07 70	86.11%	-5.19%	-5.19%	8.94%	4.08%	81.67%	-5.19%	-5.99%
PSG Stable Fund     12.52%       SIM Absolute     5.83%       SIM CPI + 3% Global     6.73%       SMM Cautious Absolute Fund     7.24%       Taquanta True Absolute Fund     9.18%       Truffle Low Equity Fund     13.32%       Abax Absolute fund     13.32%       Abax Absolute fund     7.30%       Abax Absolute fund     10.93%       Abax Absolute fund     10.93%       Abax Absolute fund     7.30%       Abax Absolute fund     7.26%       Alexander Forbes Investments Real Return Focus Local     8.71%       Alexander Forbes Investments Real Return Focus Portfolio     8.99%       Argon Absolute Return Global Balanced CPI+4% Fund     8.02%	7.57% 4.45% 5.37% 5.75%	83.33% 66.67%		-5.87%	6.69%	3.92%	69.44%	-2.49%	-3.15%	5.45%	3.53%	65.00%	-2.49%	-3.15%
PSG Stable Fund     12.52%       SIM Absolute     5.83%       SIM CPI + 3% Global     6.73%       SMM Cautious Absolute Fund     7.24%       Taquanta True Absolute Fund     9.18%       Truffle Low Equity Fund     13.32%       Abax Absolute fund     13.32%       Abax Absolute fund     7.30%       Abax Absolute fund     10.93%       Abax Absolute fund     10.93%       Abax Absolute fund     7.30%       Abax Absolute fund     7.26%       Alexander Forbes Investments Real Return Focus Local     8.71%       Alexander Forbes Investments Real Return Focus Portfolio     8.99%       Argon Absolute Return Global Balanced CPI+4% Fund     8.02%	7.57% 4.45% 5.37% 5.75%	83.33% 66.67%			8.43%	7.29%	75.00%	-6.50%	-6.50%	7.49%	6.36%	70.00%	-6.50%	-9.48%
SIM CPI + 3% Global     6.73%       SMM Cautious Absolute Fund     7.24%       Taquanta True Absolute     9.18%       Truffle Low Equity Fund     13.32%       Abax Absolute fund     10.93%       Absa Asset Management Absolute Domestic CPI+4%     7.30%       Absa Asset Management Absolute Global CPI +4%     7.26%       Alexander Forbes Investments Real Return Focus Local     8.71%       Argon Absolute Return Global Balanced CPI+4% Fund     8.02%	5.37% 5.75%			-3.57%	14.57%	11.03%	80.56%	-12.15%	-12.15%	8.81%	9.20%	71.67%	-12.15%	-15.46%
SMM Cautious Absolute Fund     7.24%       Taquania True Absolute     9.18%       Truffle Low Equity Fund     13.32%       Abax Absolute fund     10.93%       Absa Asset Management Absolute Domestic CPI+4%     7.30%       Absa Asset Management Absolute Global CPI+4%     7.26%       Alexander Forbes Investments Real Return Focus Local     8.71%       Alexander Forbes Investments Real Return Focus Local     8.99%       Argon Absolute Return Global Balanced CPI+4% Fund     8.02%       Argon Absolute Return     6.49%       Coronation Absolute Domestic     6.90%	5.75%	75.00%	-1.85%	-1.85%	7.98%	4.91%	83.33%	-5.22%	-5.22%	7.33%	4.05%	81.67%	-5.22%	-6.24%
Taguanta True Absolute     9.18%       Truffle Low Equity Fund     13.32%       Abax Absolute fund     10.93%       Abax Absolute fund     10.93%       Absa Asset Management Absolute Domestic CPI+4%     7.30%       Alexander Forbes Investments Real Return Focus Local     8.71%       Alexander Forbes Investments Real Return Focus Portfolio     8.99%       Argon Absolute Return Global Balanced CPI+4% Fund     8.02%       Argon SA Absolute Return     6.49%       Coronation Absolute Domestic     6.90%			-1.99%	-1.99%	7.26%	5.64%	80.56%	-5.82%	-5.82%	7.67%	4.84%	76.67%	-5.82%	-6.73%
Truffle Low Equity Fund     13.32%       Abax Absolute fund     10.93%       Absa Asset Management Absolute Domestic CPI+4%     7.30%       Absa Asset Management Absolute Global CPI +4%     7.26%       Alexander Forbes Investments Real Return Focus Local     8.71%       Alexander Forbes Investments Real Return Focus Portfolio     8.99%       Argon Absolute Return Global Balanced CPI+4% Fund     8.02%       Argon Absolute Return     6.49%       Coronation Absolute Domestic     6.90%		75.00%	-2.25%	-2.25%	*	*	*	•	•	•		*	*	•
Truffle Low Equity Fund     13.32%       Abax Absolute fund     10.93%       Absa Asset Management Absolute Domestic CPI+4%     7.30%       Absa Asset Management Absolute Global CPI +4%     7.26%       Alexander Forbes Investments Real Return Focus Local     8.71%       Alexander Forbes Investments Real Return Focus Portfolio     8.99%       Argon Absolute Return Global Balanced CPI+4% Fund     8.02%       Argon Absolute Return     6.49%       Coronation Absolute Domestic     6.90%	0.43%	100.00%	0.58%	0.00%	8.20%	0.84%	97.22%	-0.60%	-0.60%	9.66%	0.84%	98.33%	-0.60%	-0.60%
Absa Asset Management Absolute Domestic CPI+4%     7.30%       Absa Asset Management Absolute Global CPI +4%     7.26%       Alexander Forbes Investments Real Return Focus Local     8.71%       Alexander Forbes Investments Real Return Focus Portfolio     8.99%       Argon Absolute Return Global Balanced CPI+4% Fund     8.02%       Argon Absolute Return     6.49%       Coronation Absolute Domestic     6.90%	6.17%	66.67%	-2.27%	-2.27%	13.15%	6.03%	72.22%	-2.43%	-2.93%	12.96%	5.62%	75.00%	-2.43%	-3.44%
Absa Asset Management Absolute Domestic CPI+4%     7.30%       Absa Asset Management Absolute Global CPI +4%     7.26%       Alexander Forbes Investments Real Return Focus Local     8.71%       Alexander Forbes Investments Real Return Focus Portfolio     8.99%       Argon Absolute Return Global Balanced CPI+4% Fund     8.02%       Argon Absolute Return     6.49%       Coronation Absolute Domestic     6.90%				н	EADLINE CPI + 4	%								
Absa Asset Management Absolute Domestic CPI+4%     7.30%       Absa Asset Management Absolute Global CPI +4%     7.26%       Alexander Forbes Investments Real Return Focus Local     8.71%       Alexander Forbes Investments Real Return Focus Portfolio     8.99%       Argon Absolute Return Global Balanced CPI+4% Fund     8.02%       Argon Absolute Return     6.49%       Coronation Absolute Domestic     6.90%	5.76%	66.67%	-1.94%	-1.94%	10.27%	5.19%	75.00%	-3.20%	-3.20%	9.88%	4.72%	75.00%	-3.20%	-3.85%
Absa Asset Management Absolute Global CPI +4%     7.26%       Alexander Forbes Investments Real Return Focus Local     8.71%       Alexander Forbes Investments Real Return Focus Portfolio     8.99%       Argon Absolute Return Global Balanced CPI+4% Fund     8.02%       Argon SA Absolute Return     6.49%       Coronation Absolute Domestic     6.90%	3.60%	66.67%	-1.23%	-1.23%	9.43%	3.88%	86.11%	-3.67%	-3.67%	8.13%	3.28%	85.00%	-3.67%	-4.77%
Alexander Forbes Investments Real Return Focus Local         8.71%           Alexander Forbes Investments Real Return Focus Portfolio         8.99%           Argon Absolute Return Global Balanced CPI+4% Fund         8.02%           Argon SA Absolute Return         6.49%           Coronation Absolute Domestic         6.90%	4.06%	83.33%	-1.92%	-1.92%	9.13%	4.84%	88.89%	-4.87%	-4.87%	7.83%	4.12%	83.33%	-4.87%	-6.27%
Alexander Forbes Investments Real Return Focus Portfolio         8.99%           Argon Absolute Return Global Balanced CPI+4% Fund         8.02%           Argon SA Absolute Return         6.49%           Coronation Absolute Domestic         6.90%	7.74%	50.00%	-3.13%	-3.27%	12.15%	8.43%	72.22%	-8.93%	-8.93%	8.24%	7.19%	65.00%	-8.93%	-12.04%
Argon SA Absolute Return 6.49% Coronation Absolute Domestic 6.90%	7.11%	75.00%	-2.77%	-2.77%	11.01%	6.92%	80.56%	-5.97%	-5.97%	8.81%	6.08%	73.33%	-5.97%	-7.84%
Argon SA Absolute Return 6.49% Coronation Absolute Domestic 6.90%	6.93%	41.67%	-2.19%	-2.21%	9.57%	5.99%	66.67%	-4.78%	-4.78%	7.41%	5.64%	63.33%	-4.78%	-7.12%
Coronation Absolute Domestic 6.90%	7.60%	41.67%	-2.59%	-2.88%	9.26%	6.58%	66.67%	-5.70%	-5.70%	6.74%	6.04%	61.67%	-5.70%	-8.67%
	9.13%	50.00%	-4.19%	-4.83%	12.37%	8.99%	72.22%	-7.93%	-7.93%	7.47%	7.93%	65.00%	-7.93%	-12.09%
1.43/0	7.87%	50.00%	-3.42%	-3.42%	13.01%	9.32%	66.67%	-7.33%	-7.33%	9.42%	8.20%	65.00%	-7.33%	-10.61%
Mergence CPI + 4% Fund 5.17%	6.85%	41.67%	-2.69%	-2.97%	9.72%	7.35%	66.67%	-6.96%	-6.96%	7.11%	6.56%	61.67%	-6.96%	-9.75%
Momentum Investments Absolute Strategies 6.06%	8.31%	50.00%	-3.50%	-4.08%	12.16%	9.20%	72.22%	-9.14%	-9.14%	8.13%	7.87%	65.00%	-9.14%	-12.67%
	9.40%	66.67%	-3.46%	-3.70%	9.90%	8.20%	72.22%	-6.29%	-6.29%	8.71%	7.33%	66.67%	-6.29%	-7.98%
	5.79%	66.67%	-2.81%	-2.81%	11.24%	7.18%	77.78%	-6.83%	-6.83%	8.57%	6.11%	75.00%	-6.83%	-9.09%
	5.36%	75.00%	-3.04%	-3.04%	11.34%	6.36%	80.56%	-6.18%	-6.18%	9.12%	5.32%	76.67%	-6.18%	-7.78%
	5.36% 8.36%	50.00%	-3.04%	-3.04%	10.47%	10.88%	66.67%	-10.85%	-10.85%	9.12% 5.02%	9.39%	60.00%	-10.85%	-7.78%
				MA	RKET STATISTI	~								
Consumer Price Inflation (Headline CPI) [I-Net code; AECPI] 6.89%				1012	5.25%	1.54%				4.84%	1.36%			
STEFI 5.70%	1.60%				4.80%	0.32%				5.78%	0.41%			

					ESTMENT DAT	A TO THE END	OF FEBRUARY								
	1 Year Return (p.a.)		% positive months		Maximum drawdown	3 Year Return (p.a.)		% positive months		Maximum drawdown	5 Year Return (p.a.)		% positive months		Maximum drawdown
						HEADLINE CPI +	5%								
Argon Absolute Return CPI+5%	7.67%	8.55%	41.67%	-2.88%	-3.35%	10.08%	6.81%	63.89%	-3.73%	-3.73%	7.66%	6.78%	61.67%	-3.73%	-6.96%
Coronation Absolute	8.87%	11.02%	58.33%	-4.04%	-5.86%	12.48%	10.07%	72.22%	-8.15%	-8.15%	9.28%	8.81%	70.00%	-8.15%	-11.49%
Foord Absolute	15.70%	10.05%	66.67%	-2.44%	-2.44%	14.07%	10.63%	66.67%	-3.75%	-6.15%	10.01%	10.37%	63.33%	-4.70%	-11.71%
M&G Domestic Real Return Plus 5%	7.58%	9.64%	58.33%	-4.17%	-5.20%	13.27%	12.19%	72.22%	-13.64%	-13.64%	7.17%	10.41%	63.33%	-13.64%	-18.94%
M&G Real Return + 5%	9.54%	8.19%	66.67%	-3.20%	-3.20%	11.33%	10.80%	75.00%	-12.34%	-12.34%	7.48%	9.27%	70.00%	-12.34%	-15.51%
Mergence Global CPI+5% Fund	6.85%	9.02%	41.67%	-3.18%	-3.53%	10.70%	8.12%	69.44%	-6.07%	-6.07%	8.40%	7.43%	66.67%	-6.07%	-9.58%
Nedgroup Investments Opportunity Fund	16.59%	6.41%	75.00%	-1.51%	-1.51%	16.79%	12.78%	83.33%	-16.21%	-16.21%	12.02%	11.02%	71.67%	-16.21%	-20.36%
OMIG Wealth Defender	1.22%	5.57%	41.67%	-2.89%	-4.70%	7.29%	6.63%	66.67%	-5.87%	-6.46%	6.09%	6.30%	63.33%	-5.87%	-9.06%
SIM CPI + 5%	5.85%	6.92%	58.33%	-2.83%	-3.12%	8.94%	6.89%	77.78%	-7.32%	-7.32%	7.16%	5.94%	73.33%	-7.32%	-9.76%
SIM CPI + 5% Global	7.30%	7.88%	50.00%	-2.97%	-3.53%	8.70%	6.81%	69.44%	-5.53%	-5.53%	8.44%	5.99%	68.33%	-5.53%	-6.92%
SMM Moderate Absolute Fund	8.61%	8.57%	75.00%	-3.76%	-3.76%	14.22%	9.48%	77.78%	-8.65%	-8.65%	11.92%	8.12%	73.33%	-8.65%	-11.09%
STANLIB Absolute Plus Fund	11.62%	8.31%	66.67%	-2.34%	-2.34%	11.94%	7.94%	72.22%	-7.00%	-7.00%	9.71%	6.57%	73.33%	-7.00%	-7.84%
STANLIB Multi-Manager Real Return Fund	8.97%	10.13%	58.33%	-3.88%	-4.51%	13.32%	10.37%	72.22%	-7.78%	-7.78%	10.22%	9.26%	68.33%	-7.78%	-11.33%
					ŀ	HEADLINE CPI +	6%								
M&G Domestic Real Return Plus 6%	8.66%	11.72%	50.00%	-4.90%	-6.40%	15.57%	14.30%	69.44%	-15.41%	-15.41%	7.74%	12.40%	63.33%	-15.41%	-23.04%
Vianzo Global Absolute Return - CPI+6%	5,18%	8.39%	41.67%	-3.51%	-5.61%	11.83%	11.04%	66.67%	-9.42%	-9.42%	8.53%	9.83%	68.33%	-9.42%	-13.86%
Ninety One Opportunity Composite	11.55%	10.10%	58.33%	-3.34%	-3.73%	12.79%	9.35%	66.67%	-3.62%	-7.41%	10.33%	9.19%	63.33%	-4.27%	-8.69%
SIM CPI + 6%	5.71%	9.17%	58.33%	-3.88%	-4.65%	10.44%	8.39%	75.00%	-7.93%	-7.93%	7.56%	7.35%	66.67%	-7.93%	-10.85%
SIM CPI + 6% Global	7.16%	9.39%	50.00%	-3.69%	-4.64%	9.71%	8.20%	69.44%	-6.67%	-6.67%	8.55%	7.24%	66.67%	-6.67%	-8.84%
			1	1	M	ARKET STATIST	ICS	1	1	[	1		1	1	
Consumer Price Inflation (Headline CPI) [I-Net code: AECPI]	6.89%	1.60%				5.25%	1.54%				4.84%	1.36%	1		
STEFI	5.70%	0.27%				4.80%	0.32%				5.78%	0.41%			

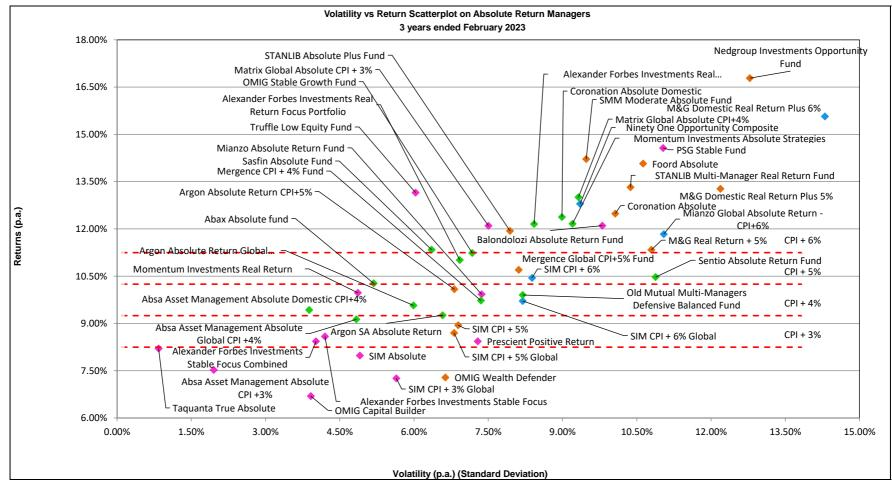
INVESTMENT DA	TA TO THE END OF F	EBRUARY 2023			
			Calendar Year		
	2022	2021	2020	2019	2018
	HEADLINE CPI + 3%				
Absa Asset Management Absolute CPI +3%	5.73%	8.03%	8.19%	11.52%	9.63%
Alexander Forbes Investments Stable Focus	6.02%	9.44%	7.71%	9.61%	4.07%
Alexander Forbes Investments Stable Focus Combined	3.73%	10.43%	9.16%	9.69%	5.12%
Balondolozi Absolute Return Fund	5.28%	15.25%	8.87%	12.47%	4.67%
Matrix Global Absolute CPI + 3%	4.75%	17.42%	9.05%	9.22%	5.32%
Mianzo Absolute Return Fund	5.01%	14.66%	3.10%	11.86%	-0.47%
Momentum Investments Real Return	7.07%	14.35%	5.61%	9.60%	6.37%
OMIG Capital Builder	-0.40%	9.61%	8.60%	6.20%	1.84%
Prescient Positive Return	1.91%	16.99%	1.74%	11.25%	3.87%
PSG Stable Fund	8.97%	21.86%	3.15%	3.82%	2.79%
SIM Absolute	5.88%	8.90%	7.01%	9.71%	4.44%
SIM CPI + 3% Global	4.06%	10.41%	5.07%	10.29%	5.20%
SMM Cautious Absolute Fund	3.32%	*	*	*	*
Taquanta True Absolute	8.56%	8.30%	7.86%	11.81%	12.33%
Truffle Low Equity Fund	11.71%	14.32%	11.08%	14.01%	10.22%
	HEADLINE CPI + 4%				
Abax Absolute fund	5.79%	14.12%	7.29%	11.16%	7.58%
Absa Asset Management Absolute Domestic CPI+4%	6.52%	11.88%	6.61%	8.79%	5.22%
Absa Asset Management Absolute Global CPI +4%	4.68%	13.70%	4.88%	7.36%	3.95%
Alexander Forbes Investments Real Return Focus Local	7.67%	18.69%	3.17%	8.22%	1.28%
Alexander Forbes Investments Real Return Focus Portfolio	4.51%	17.87%	5.49%	8.79%	3.29%
Argon Absolute Return Global Balanced CPI+4% Fund	5.97%	13.77%	2.56%	9.84%	1.09%
0	5.86%	12.59%	2.56%	10.18%	-0.23%
Argon SA Absolute Return Coronation Absolute Domestic	5.58%	12.59%	4.20%	8.45%	-0.23%
Matrix Global Absolute CPI+4%	4.18%	19.85%	7.90%	9.81%	3.29%
Mergence CPI + 4% Fund	5.42%	12.47%	5.73%	8.53%	0.12%
Momentum Investments Absolute Strategies	6.10%	19.39%	4.22%	8.83%	0.47%
Old Mutual Multi-Managers Defensive Balanced Fund	0.44%	17.00%	6.28%	11.90%	0.95%
OMIG Stable Growth Fund	3.96%	18.67%	5.96%	7.75%	3.67%
Sasfin Absolute Fund	3.38%	21.20%	5.13%	8.56%	5.24%
Sentio Absolute Return Fund	1.54%	18.67%	4.76%	6.05%	-4.45%
	IARKET STATISTICS				
Consumer Price Inflation (Headline CPI) [I-Net code: AECPI]	7.41%	5.47%	3.17%	3.56%	5.18%
STEFI	5.21%	3.81%	5.39%	7.29%	7.25%

INVESTMENT DAT	FA TO THE END OF F	EBRUARY 2023	3		
			Calendar Year		
	2022	2021	2020	2019	2018
H	IEADLINE CPI + 5%				
Argon Absolute Return CPI+5%	4.05%	16.69%	1.71%	11.62%	-0.27%
Coronation Absolute	0.50%	17.76%	8.68%	11.46%	-0.21%
Foord Absolute	4.77%	14.07%	12.06%	12.36%	-3.60%
M&G Domestic Real Return Plus 5%	6.88%	22.83%	1.70%	6.23%	-3.65%
M&G Real Return + 5%	4.37%	21.59%	0.45%	7.84%	-3.62%
Mergence Global CPI+5% Fund	3.11%	13.35%	7.92%	10.62%	0.22%
Nedgroup Investments Opportunity Fund	12.02%	30.82%	-1.13%	18.02%	-2.12%
OMIG Wealth Defender	-3.23%	18.31%	2.67%	10.03%	-1.35%
SIM CPI + 5%	6.05%	12.03%	3.84%	10.42%	2.39%
SIM CPI + 5% Global	2.56%	14.16%	5.27%	11.32%	4.15%
SMM Moderate Absolute Fund	3.33%	23.85%	9.92%	14.20%	3.94%
STANLIB Absolute Plus Fund	6.94%	16.16%	8.03%	8.85%	1.78%
STANLIB Multi-Manager Real Return Fund	0.62%	21.36%	9.24%	11.97%	1.04%
H	IEADLINE CPI + 6%				
M&G Domestic Real Return Plus 6%	7.69%	26.72%	0.94%	6.35%	-5.12%
Mianzo Global Absolute Return - CPI+6%	3.60%	16.35%	5.57%	15.22%	1.33%
Ninety One Opportunity Composite	-0.86%	19.19%	12.05%	13.81%	-0.19%
SIM CPI + 6%	6.32%	14.63%	4.30%	10.67%	0.21%
SIM CPI + 6% Global	2.45%	16.30%	5.08%	11.72%	1.92%
M	ARKET STATISTICS				
Consumer Price Inflation (Headline CPI) [I-Net code: AECPI]	7.41%	5.47%	3.17%	3.56%	5.18%
STEFI	5.21%	3.81%	5.39%	7.29%	7.25%



Domestic Mandate

Domestic and Global Mandate



CPI + 3%

🔶 CPI + 4%

CPI + 5%

CPI + 6%

### EXPLANATORY NOTES

### **General Disclaimers :**

This document has been prepared for use by clients of the Alexforbes Group. Any other third party that is not a client of the Alexforbes Group and for whose specific use this document has not been supplied, must be aware that Alexforbes Group shall not be liable for any damage, loss or liability of any nature incurred by any third party and resulting from the information contained herein.

The information contained herein is supplied on an "as is" basis and has not been compiled to meet any third party's individual requirements. It is the responsibility of any third party to satisfy himself or herself, prior to relying on this information that the content meets the third party's individual requirements.

Nothing in this document, when read in isolation and without professional advice, should be construed as solicitation, offer, advice, recommendation, or any other enticement to acquire or dispose of any financial product, advice or investment, or to engage in any financial transaction or investment. A third party should consult with an authorised financial advisor prior to making any financial decisions.

Alexforbes has taken all reasonable steps to ensure the quality and accuracy of the contents of this document and encourages all readers to report incorrect and untrue information, subject to the right of Alexforbes to determine, in its sole and absolute discretion, the contents of this document. Irrespective of the attempts by Alexforbes to ensure the correctness of this document, Alexforbes does not make any warranties or representations that the content will in all cases be true, correct or free from any errors. In particular, certain aspects of this document might rely on or be based on information supplied to Alexforbes by other persons or institutions.

FAIS Notice and Disclaimer: This information is not advice as defined and contemplated in the Financial Advisory and Intermediary Services Act, 37 of 2002, as amended. Alexforbes shall not be liable for any actions taken by any person based on the correctness of this information.

### General :

Managers are ranked from highest to lowest active return. In some cases rankings may be different due to return differences disguised by the rounding.

Rankings are purely for illustrative purposes.

### Performance Statistics:

Reasonable use of the survey may be made for purposes of comment and study provided that full acknowledgement is made to "Alexforbes". The rankings and statistical information have been supplied for illustrative purposes only. Performance figures are shown gross of fees. Performance should not be judged over a short period of time. Past performance is not necessarily a guide to future performance. Inflation figures lagged by one month. Characteristics updated quarterly. Median Compounded : The longer term median returns reflected are calculated by compounding the monthly median returns over the various periods. While all possible care is taken in the compilation of the survey, reliance is placed on information received from investment managers.

### Statistical Definitions :

The Median is the value above or below which half the managers fall. The Upper Quartile is the value above which one quarter of the managers fall. The Lower Quartile is the value below which one quarter of the managers fall.

### **Risk Analysis Definitions :**

### "Volatility" is the annualised standard deviation of the manager's monthly returns.

"Volatility" is a measure of the variability of the manager's returns.

### "Active return" is the return earned by the manager less the return on the benchmark.

"Active Return" is a measure of the value that the manager has added or detracted over the benchmark return.

#### "Tracking Error" is the annualised standard deviation of the monthly "Active Returns".

"Tracking Error" is a measure of the variability of the manager's returns relative to the benchmark returns.

### "Information Ratio" is the "Active Return" divided by the "Tracking Error".

"Information Ratio" is a measure of the value added per unit of risk taken relative to the benchmark.

#### GIPS™ - Status:

C - Indication that manager is compliant but not verified

V - Indication that manager is verified

More information can be obtained from http://www.gipsstandards.org/