
# Absolute Return Manager Watch<sup>™</sup> Survey for the month ending August 2022





Alexforbes: winner of the Best Investment Survey Provider at the Africa Global Funds Awards for 2019, 2020 and 2021



					ERAL INFORMATION				
	Portfolio Inception date	GIPS™ (Verified/ Compliant)	Global / Domestic Mandate	Managed ito Regulation 28? (Y/N)			No.of funds in composite	Portfolio Size (R m)	Admin - efficiency : Date data submitted
				INVE	STMENT MANAGERS				
				н	EADLINE CPI + 3%				
						Targets both positive returns every quarter and CPI+3% pa, or Cash+2% pa over rolling			
OMIG Capital Builder Absa Asset Management Absolute CPI +3%	Mar 2008 Oct 2002	V	Domestic Domestic	Y	Headline CPI + 3% Headline CPI + 3%	3-vear periods.	1	2 076	08 Sep 2022
Alexander Forbes Investments Stable Focus	Apr 2005	v	Domestic	Y	Headline CPI + 3% Headline CPI + 3%	No negative returns over rolling 12 month period	N/A	3 977	09 Sep 2022 13 Sep 2022
Balondolozi Absolute Return Fund	Mar 2012	С	Domestic	Ŷ	Headline CPI + 3%		1	143	07 Sep 2022
Mianzo Absolute Return Fund	Jan 2015		Domestic	Y	Headline CPI + 3%	Limit negative returns in any 1 year rolling period.	1	707	13 Sep 2022
Momentum Investments Real Return	Jul 2003		Domestic	Y	Headline CPI + 3%		1	313	14 Sep 2022
Prescient Positive Return	Jan 1999	V	Domestic	Ý	Headline CPI + 3%		6	1 028	09 Sep 2022
PSG Stable Fund	Sep 2011		Domestic	Y	Headline CPI + 3%	SIM targets low volatility real returns that match the upside return objective (e.g. CPI+X	1	2 654	09 Sep 2022
						SIM targets low volatility real returns that match the upside return objective (e.g. CPI+X %) over rolling three-year periods. At the same time, they target not to lose capital over			
SIM Absolute	Dec 2001	v	Domestic	Y	Headline CPI + 3%	rolling one-year periods	3	2 123	06 Sep 2022
Taquanta True Absolute	Oct 2013	V	Domestic	N	Headline CPI + 3%		1	6 771	12 Sep 2022
Alexander Forbes Investments Stable Focus Combined			Domestic and Global				N/A	2 548	13 Sep 2022
Matrix Global Absolute CPI + 3%	Jun 2014		Domestic and Global	Y	Headline CPI + 3%		1	4 312	09 Sep 2022
						Provide investment protection over a rolling one-year period, and generate income over			
Truffle Low Equity Fund	Aug 2016		Domestic and Global	Y	Headline CPI + 3%	the medium term at low levels of risk. Capital protection over rolling 12 month periods, and CPI + 3% over a 3 year rolling	1	2 886	08 Sep 2022
SIM CPI + 3% Global	Aug 2007	v	Domestic and Global	Y	Headline CPI + 3%	period period	3	375	06 Sep 2022
SMM Cautious Absolute Fund	Apr 2018		Domestic and Global		Headline CPI + 3%		N/A	120	05 Sep 2022
		l	I						l
Coronation Absolute Domestic	Jan 2004	V	Domestic	HEADLINE CPI + 4	Headline CPI + 4%	Preserve capital over a rolling 12m period	5	1 921	12 Sep 2022
Absa Asset Management Absolute Domestic CPI+4%	Aug 2009	V	Domestic	Y	Headline CPI + 4% Headline CPI + 4%	Preserve capital over a rolling 12m period	5	1 921	09 Sep 2022
Alexander Forbes Investments Real Return Focus Local	May 2003		Domestic	Ý	Headline CPI + 4%	No negative returns over rolling 12 month period	N/A	5 562	13 Sep 2022
Argon SA Absolute Return	Oct 2006	С	Domestic	Y	Headline CPI + 4%	No negative returns over 1 year rolling period.	1	193	07 Sep 2022
Sentio Absolute Return Fund	Feb 2011		Domestic	Y	Headline CPI + 4%		2	275	12 Sep 2022
Mergence CPI + 4% Fund	Oct 2009	v	Domestic	Y	Headline CPI + 4%		2	658	14 Sep 2022
Momentum Investments Absolute Strategies	Dec 2003		Domestic	Y	Headline CPI + 4%		1	958	14 Sep 2022
Abax Absolute fund	Jul 2012		Domestic and Global	Y	Headline CPI + 4%		1	6 606	13 Sep 2022
Absa Asset Management Absolute Global CPI +4% Alexander Forbes Investments Real Return Focus Portfolio	Dec 2006 Nov 2002	V	Domestic and Global Domestic and Global	Y	Headline CPI + 4% Headline CPI + 4%	No negative returns over rolling 12 month period	3 N/A	3 608	09 Sep 2022 13 Sep 2022
Alexander Fordes investments Real Return Focus Fortiono	1407 2002		Domestic and Global		rieduline Crit+476	No negative returns over rolling 12 month period	IN/O	3 000	13 360 2022
Argon Absolute Return Global Balanced CPI+4% Fund	Oct 2015	С	Domestic and Global	Y	Headline CPI + 4%		4	1 635	07 Sep 2022
Matrix Global Absolute CPI+4% Old Mutual Multi-Managers Defensive Balanced Fund	Nov 2017 Sep 2002	N	Domestic and Global Domestic and Global	Y	Headline CPI + 4% Headline CPI + 4%	Non-negative returns over rolling 1-year periods	1	2 455 677	09 Sep 2022 15 Sep 2022
Old Mutual Multi-Managers Derensive Balanced Fund	Jul 2002	v	Domestic and Global	Y	Headline CPI + 4% Headline CPI + 4%	Non-negative returns over rolling 1-year periods	1	7 364	08 Sep 2022
Sasfin Absolute Fund	Mar 2013		Domestic and Global	Y	Headline CPI + 4%		2	993	13 Sep 2022
				HEADLINE CPI + 5°	6	The primary objective is to outperform CPI by 5% (gross of fees) over a rolling 3-year			
						period. The secondary objective is to outperiorm CP1 by 5% (gross of rees) over a rolling 5-year period. The secondary objective is to reduce the risk of capital loss over any rolling 12-			
M&G Domestic Real Return Plus 5%	Nov 2009	v	Domestic	Y	Headline CPI + 5%	month period.	3	1 235	06 Sep 2022
						SIM targets low volatility real returns that match the upside return objective (e.g. CPI+X %) over rolling three-year periods. At the same time, they target not to lose capital over			
SIM CPI + 5%	Jan 2007	v	Domestic	Y	Headline CPI + 5%	%) over rolling inree-year periods. At the same time, they target not to lose capital over rolling one-year periods	2	582	06 Sep 2022
Argon Absolute Return CPI+5%	Oct 2017	c	Domestic and Global	Y	Headline CPI + 5%		2	382	07 Sep 2022
Coronation Absolute	Aug 1999	V	Domestic and Global	Y	Headline CPI + 5%	Preserve capital over a rolling 12m period	1	2 993	12 Sep 2022
Foord Absolute	Jun 2002	V	Domestic and Global	Y	Headline CPI + 5%		1	181	06 Sep 2022
				-		The primary objective is to outperform CPI by 5% (gross of fees) over a rolling 3-year			
						period. The secondary objective is to reduce the risk of capital loss over any rolling 12-			
M&G Real Return + 5%	Dec 2002	V	Domestic and Global	Y	Headline CPI + 5%	month period.	2	20 748	06 Sep 2022
							0		
Mergence Global CPI+5% Fund Nedgroup Investments Opportunity Fund	Sep 2012	V C	Domestic and Global Domestic and Global	Y	Headline CPI + 5% Headline CPI + 5%		2 N/A	6 878	14 Sep 2022 13 Sep 2022
Mergence Global CPI+5% Fund Nedgroup Investments Opportunity Fund OMIG Wealth Defender							2 N/A 3		14 Sep 2022 13 Sep 2022 08 Sep 2022
Nedgroup Investments Opportunity Fund	Jun 2011	Ċ	Domestic and Global	Ý	Headline CPI + 5%	SIM targets low volatility real returns that match the upside return objective (e.g. CPI+X	N/A	6 589	13 Sep 2022
Nedgroup Investments Opportunity Fund OMIG Wealth Defender	Jun 2011 Aug 2003	Ċ	Domestic and Global Domestic and Global	Ý	Headline CPI + 5% Headline CPI + 5%	%) over rolling three-year periods. At the same time, they target not to lose capital over	N/A 3	6 589 4 922	13 Sep 2022 08 Sep 2022
Nedgroup Investments Opportunity Fund	Jun 2011 Aug 2003 Dec 2003	C V	Domestic and Global	Ý	Headline CPI + 5% Headline CPI + 5% Headline CPI + 5%	SIM targets: low volatility real returns that match the upside return objective (e.g. CP+X %) over rolling three-year periods. At the same time, they target not to (see capital over rolling one-year periods	N/A	6 589	13 Sep 2022
Nedgroup Investments Opportunity Fund OMIG Wealth Defender SIM CPI + 5% Global SMM Moderate Absolute Fund	Jun 2011 Aug 2003 Dec 2003 May 2003	v v	Domestic and Global Domestic and Global Domestic and Global Domestic and Global	Ý Y Y	Headline CPI + 5% Headline CPI + 5% Headline CPI + 5% Headline CPI + 5%	%) over rolling three-year periods. At the same time, they target not to lose capital over rolling one-year periods	N/A 3	6 589 4 922 9 890 640	13 Sep 2022 08 Sep 2022 06 Sep 2022 05 Sep 2022
Nedgroup Investments Opportunity Fund OMIG Wealth Defender SIM CPI + 5%, Global SIM Moderate Absolute Fund SIM Moderate Absolute Fund	Jun 2011           Aug 2003           Dec 2003           May 2003           Dec 2005	C V	Domestic and Global Domestic and Global Domestic and Global Domestic and Global Domestic and Global	Ý Y Y Y	Headline CPI + 5% Headline CPI + 5% Headline CPI + 5% Headline CPI + 5% Headline CPI + 5%	%) over rolling three-year periods. At the same time, they target not to lose capital over	N/A 3 19 1 1	6 589 4 922 9 890 640 6 138	13 Sep 2022 08 Sep 2022 06 Sep 2022 05 Sep 2022 13 Sep 2022
Nedgroup Investments Opportunity Fund OMIG Wealth Defender SIM CPI + 5% Global SMM Moderate Absolute Fund STAVLB Absolute Flus Fund STAVLB Multi-Manager Real Return Fund	Jun 2011 Aug 2003 Dec 2003 May 2003 Dec 2005 Mar 2005	V V V	Domestic and Global Domestic and Global Domestic and Global Domestic and Global Domestic and Global	Y Y Y Y Y Y N	Headline CPI + 5% Headline CPI + 5% Headline CPI + 5% Headline CPI + 5% Headline CPI + 5%	%) over rolling three-year periods. At the same time, they target not to lose capital over rolling one-year periods	N/A 3 19 1 1 1 0	6 589 4 922 9 890 640 6 138 961	13 Sep 2022 08 Sep 2022 06 Sep 2022 05 Sep 2022 13 Sep 2022 14 Sep 2022
Nedgroup Investments Opportunity Fund OMIG Wealth Defender SIM CPI + 5%, Global SIM Moderate Absolute Fund SIM Moderate Absolute Fund	Jun 2011           Aug 2003           Dec 2003           May 2003           Dec 2005	v v	Domestic and Global Domestic and Global Domestic and Global Domestic and Global Domestic and Global	Y Y Y Y Y Y Y	Headline CPI + 5% Headline CPI + 5%	%) over rolling three-year periods. At the same time, they target not to lose capital over rolling one-year periods	N/A 3 19 1 1	6 589 4 922 9 890 640 6 138	13 Sep 2022 08 Sep 2022 06 Sep 2022 05 Sep 2022 13 Sep 2022
Nedgroup Investments Opportunity Fund OMIG Wealth Defender SIM CPI + 5% Global SMM Moderate Absolute Fund STAVLB Absolute Flus Fund STAVLB Multi-Manager Real Return Fund	Jun 2011 Aug 2003 Dec 2003 May 2003 Dec 2005 Mar 2005	V V V	Domestic and Global Domestic and Global Domestic and Global Domestic and Global Domestic and Global	Y Y Y Y Y Y N	Headline CPI + 5% Headline CPI + 5%	%) over rolling three-year periods. At the same time, they target not to lose capital over rolling one-year periods Capital preservation over a rolling 12 month period	N/A 3 19 1 1 1 0	6 589 4 922 9 890 640 6 138 961	13 Sep 2022 08 Sep 2022 06 Sep 2022 05 Sep 2022 13 Sep 2022 14 Sep 2022
Nedgroup Investments Opportunity Fund OMIG Wealth Defender SIM CPI + 5% Global SMM Moderate Absolute Fund STANLIB Absolute Fund STANLIB Absolute Fund STANLIB Absolute Return Constrained (CPI+5%)	Jun 2011 Aug 2003 Dec 2003 May 2003 Dec 2005 Mar 2005	V V V V	Domestic and Global Domestic and Global Domestic and Global Domestic and Global Domestic and Global Domestic and Global Domestic and Global	Y Y Y Y N N Y HEADLINE CPI + 6°	Headline CPI + 5%. Headline CPI + 5%.	%) over rolling three-year periods. At the same time, they target not to lose capital over rolling one-year periods.	N/A 3 19 1 1 1 0 1	6 589 4 922 9 890 640 6 138 961 2 019	13 Sep 2022 08 Sep 2022 06 Sep 2022 05 Sep 2022 13 Sep 2022 14 Sep 2022 06 Sep 2022
Nedgroup Investments Opportunity Fund OMIG Wealth Defender SIM CPI + 5% Global SMM Moderate Absolute Fund STAVLB Absolute Flus Fund STAVLB Multi-Manager Real Return Fund	Jun 2011 Aug 2003 Dec 2003 May 2003 Dec 2005 Mar 2005	V V V	Domestic and Global Domestic and Global Domestic and Global Domestic and Global Domestic and Global	Y Y Y Y Y Y Y	Headline CPI + 5% Headline CPI + 5%	%) over rolling three-year periods. At the same time, they target not to lose capital over rolling one-year periods. Capital oreservation over a rolling 12 month period Capital oreservation over a rolling 12 month period The primary objective is to outperform CPI by 6% (gross of fees) over a rolling 3-year period. The secondary objective is to reduce the risk of capital loss over any rolling 12- month period. The primary objective is to outperform CPI by 6% (gross of fees) over any rolling 13- month period. The secondary objective is to outperform CPI by 6% (gross of fees) over any rolling 13-month period.	N/A 3 19 1 1 1 0	6 589 4 922 9 890 640 6 138 961	13 Sep 2022 08 Sep 2022 06 Sep 2022 05 Sep 2022 13 Sep 2022 14 Sep 2022
Nedgroup Investments Opportunity Fund OMIG Wealth Defender SIM CPI + 5% Global SMM Moderate Absolute Fund STANLIB Absolute Fund STANLIB Absolute Fund STANLIB Absolute Return Constrained (CPI+5%)	Jun 2011 Aug 2003 Dec 2003 May 2003 Dec 2005 Mar 2005	V V V V	Domestic and Global Domestic and Global Domestic and Global Domestic and Global Domestic and Global Domestic and Global Domestic and Global	Y Y Y Y N N Y HEADLINE CPI + 6°	Headline CPI + 5%. Headline CPI + 5%.	%) over rolling three-year periods. At the same time, they target not to lose capital over rolling one-year periods.	N/A 3 19 1 1 1 0 1	6 589 4 922 9 890 640 6 138 961 2 019	13 Sep 2022 08 Sep 2022 06 Sep 2022 05 Sep 2022 13 Sep 2022 14 Sep 2022 06 Sep 2022
Nedgroup Investments Opportunity Fund OMIG Wealth Defender SIM CPI + 5% Global SIM Motorize Absolute Fund STANLB Autorite Plus Fund STANLB Autorite Plus Fund STANLB Autorite Plus Fund Vunani Global Absolute Return Constrained (CPI+5%) M&G Domestic Real Return Plus 6% SIM CPI + 6% Mianzo Global Absolute Return - CPI+6%	Jun 2011 Aug 2003 Dec 2003 May 2003 Dec 2005 Mar 2005 Mar 2005 Dec 2002	C V V V V	Domestic and Global Domestic and Global Domestic and Global Domestic and Global Domestic and Global Domestic and Global Domestic and Global	Y Y Y Y N N HEADLINE CPI + 6' Y	Headline CPI + 5%.           Headline CPI + 6%.           Headline CPI + 6%.           Headline CPI + 6%.           Headline CPI + 6%.	%) over rolling three-year periods. At the same time, they target not to lose capital over rolling one-year periods. Capital oreservation over a rolling 12 month period. The primary objective is to outperform CPI by 6% (gross of fees) over a rolling 3-year period. The secondary objective is to reduce the risk of capital loss over any rolling 12- month period. The primary objective is to reduce the risk of capital loss over any rolling 13- month period. The primary objective is to reduce the risk of capital loss over any rolling 13- month period. The secondary objective is to treduce the risk of capital loss over any rolling 13-month period. SIM targets low volatility real returns that match the upside return objective (e.g. CPI+X %) over rolling three-year priods. At the same time, they target not to lose capital over	N/A 3 19 1 1 1 0 1	6 589 4 922 9 890 640 6 138 961 2 019 1 953	13 Sep 2022 08 Sep 2022 06 Sep 2022 05 Sep 2022 13 See 2022 14 Sep 2022 06 Sep 2022 06 Sep 2022
Nedgroup Investments Opportunity Fund OMIG Weath Defender SIM CPI + 5% Global SMM Moderate Absolute Fund STANLB Aboute Funs Fund STANLB Audit Buturn Kenner Fund Vunari Global Absolute Return Constrained (CPI+5%) M&G Domestic Real Return Plus 6% SIM CPI + 6%	Jun 2011 Aug 2003 Dec 2003 Mey 2003 Dec 2005 Mar 2005 Mar 2005 Mar 2005 Dec 2002 Jan 2003	C V V V V	Domestic and Global Domestic	Y Y Y Y N N HEADLINE CPI + 6' Y	Headline CPI + 5%. Headline CPI + 6%.	<ul> <li>%) over rolling three-year periods. At the same time, they target not to lose capital over rolling ane-year periods.</li> <li>Capital oreservation over a rolling 12 month period.</li> <li>The primary objective is to outperform CPI by 6% (gross of fees) over a rolling 3-year period. The secondary objective is to roduce the first of capital loss over any rolling 12-month period. The primary objective is to roduce the first of capital loss over any rolling 12-month period. The primary objective is to roduce the first of capital so over any rolling 12-month period. The secondary objective is to roduce the first of capital so over any rolling 13-year period. The secondary objective is to roduce the first of capital so over any rolling 12-month period.</li> <li>SiM targets low volatility real returns that match the upside return objective (e.g. CPI+X %) over rolling three-year periods. At the same time, they target not to lose capital over a out performance objective (as the benchmark (CPI+6% over a 3 year period).</li> </ul>	N/A 3 19 1 1 1 0 1	6 589 4 922 9 890 640 6 138 961 2 019 1 953 849	13 Sep 2022 08 Sep 2022 06 Sep 2022 05 Sep 2022 13 Sep 2022 14 Sep 2022 06 Sep 2022 06 Sep 2022 06 Sep 2022 06 Sep 2022 13 Sep 2022 13 Sep 2022
Nedgroup Investments Opportunity Fund OMIG Wealth Defender SIM CPI + 5% Global SIM Motorize Absolute Fund STANLB Autorite Plus Fund STANLB Autorite Plus Fund STANLB Autorite Plus Fund Vunani Global Absolute Return Constrained (CPI+5%) M&G Domestic Real Return Plus 6% SIM CPI + 6% Mianzo Global Absolute Return - CPI+6%	Jun 2011 Aug 2003 Dec 2003 May 2003 Dec 2005 May 2005 May 2005 May 2005 May 2005 May 2005 May 2005 May 2005 May 2005 May 2002 Jan 2003 May 2016	C V V V V V V	Domestic and Global Domestic and Global	Y Y Y Y N N HEADLINE CPI + 6' Y	Headline CPI + 5%.           Headline CPI + 6%.           Headline CPI + 6%.           Headline CPI + 6%.           Headline CPI + 6%.	%) over rolling three-year periods. At the same time, they target not to lose capital over rolling one-year periods. Capital preservation over a rollino 12 month period. The primary objective is to outperform CPI by 6% (gross of fees) over a rolling 3-year period. The secondary objective is to reduce the risk of capital loss over any rolling 12- month period. The primary objective is to reduce the risk of capital loss over any rolling 13- month period. The primary objective is to reduce the risk of capital loss over any rolling 13- month period. The secondary objective is to reduce the risk of capital loss over any rolling 13-month period. SIM targets low volatility real returns that mach the upside return objective (e.g. CPHx %) over rolling the-year periods. The fund performance objectives is no negative returns in any 1 year rolling period and ver The fund performance objectives is no negative returns in any 1 year rolling period and ver	N/A 3 19 1 1 0 1 1 3 3	6 589 4 922 9 890 640 6 138 961 2 019 1 953 849 1 496	13 Sep 2022 08 Sep 2022 06 Sep 2022 05 Sep 2022 13 Sep 2022 14 Sep 2022 06 Sep 2022 06 Sep 2022 06 Sep 2022

				022			
			Empowerment Shareholding	We endorse/are signatories to:			
Manager	Empowerment Rating	Total empowerment Shareholding (%)	Ownership/Partner(s)	Empowerment shareholding composition as a percentage of total empowerment ownership	CRISA (Code for Responsible Investing in South Africa)	PRI (United Nations Principle for Responsible Investing	
Abax Investments	Level 3	20.24%	Ikamva Abax Group Pty Ltd	100.00%	Yes	No	
Absa Asset Management	Level 1	17.56%	Absa Group Limited	100.00%	Yes	Yes	
Alexander Forbes Investments	Level 1	51.38%	Flow-through from Alexforbes Group Holdings	100.00%	Yes	Yes	
			Executive Management	33.00%			
Argon	Level 1	78.90%	External Holding Staff Share Trust	18.00% 49.00%	Yes	Yes	
Balondolozi Investment Services	Level 1	54.07%	Balondolozi Employee Trust Fund Pedro Samuel Family Trust	49.00% 51.00%	Yes	Yes	
Coronation	Level 1	29.51%	Black Staff Black-non-staff	33.65% 10.71%	Yes	Yes	
Foord	Level 4	22.40%	Invula Black senior management	55.64% 10.71%	Yes	Yes	
MandG Investments	Level 1	31.57%	Imbewu Yethu Empowerment Investments (RF)(Pty) Ltd MandG Staff Thesele Group	89.29% 30.32% 69.68%	Yes	Yes	
Martha Frend Marana	Level 4	07.700/	Employees	17.36%	Yes	 	
Matrix Fund Managers	Level 1	27.70%	Sanlam Investment Holdings 1x senior staff member Non-South African (Male)	82.64%	Yes	Yes	
lergence Investment Managers	Level 2	79.51%	1x senior staff members white (female) 3x senior staff members white (Male) 4x senior staff members black (Male) Founding partner/s and staff black (Male)	2.13% 2.19% 15.03% 17.35% 63.24%	Yes	Yes	
Mianzo Asset Management	Level 1	100.00%	Luvo Tyandela Mianzo Employee Trust	55.00% 45.00%	Yes	Yes	
Momentum AM	Level 1	52.05%	Coronation Asset Management Shareholder Government Employees Pension Fund Kagiso Tiso Other shareholders Rand Merchant Investment Holdings	20.90% 8.70% 7.40% 36.70% 26.30%	Yes	Yes	
Nedgroup Investments	Level 1	40.07%	Nedbank Limited	100.00%	Yes	Yes	
linety One	Level 1	26.22%	Ninety One Limited	100.00%	Yes	Yes	
Dld Mutual Multi-Managers	Level 1	22.60%	Flow-through from Old Mutual Life Assurance Company (SA)	100.00%	Yes	Yes	
DMIG	Level 1	28.79%	Flow-through from Old Mutual Limited	100.00%	Yes	Yes	
Prescient	Level 1	54.99%	Prescient South Africa (Pty) Ltd	100.00%	Yes	Yes	
SG Asset Management	Level 8	8.36%	Empowerment Shareholding	100.00%	Yes	Yes	
			ARC Financial Services (Pty) Ltd	25.00%			
Sanlam Multi-Managers	Level 2	57.22%	Sanlam Limited	75.00%	Yes	No	
Sasfin Asset Managers	Level 1	25.20%	Sasfin Holdings Limited	100.00%	Yes	No	
			Mohamed Mayet Rayhaan Joosub RMI Investment Managers Sentio Staff Trust	25.30% 25.30% 30.00% 14.30%			
Sentio Capital	Level 2	70.74%	Trougot von Czettritz	5.10%	Yes	No	
SIM	Level 2	57.22%	ARC Financial Services (Pty) Ltd Sanlam Limited	25.00% 75.00%	Yes	Yes	
TANLIB	Level 2	23.73%	Liberty Group	100.00%	Yes	Yes	
STANLIB Multi Managers	Level 2	22.90%	Liberty Group	100.00%	Yes	Yes	
			DEC Investment Holding Company (Pty) Ltd Taguanta Black Staff	55.60%			
aquanta Asset Managers	Level 1	60.00%	Work Biz Trading (Pty) Ltd	39.53%	Yes	No	
Truffle	Level 1	23.50%	RMI Investment Managers Staff	88.94% 11.06%	Yes	No	
Vunani Fund Managers	Level 1	74.80%	Lexshell 630 Investments (Pty) Ltd Tocosize Pty Ltd Vunani Capital	11.00% 30.00% 59.00%	Yes	Yes	

			INV	ESTMENT DA	TA TO THE END O	F AUGUST 20	22						
				PE	RFORMANCE DAT	A							
	Month	Quarter	Year to Date	1	l Year	3 Ye	ears (p.a.)	5 Ye	ars (p.a.)	7 Ye	ars (p.a.)	10 Ye	ears (p.a.)
	Portfolio	Portfolio	Portfolio	Portfolio		Portfolio		Portfolio	Benchmark	Portfolio		Portfolio	Benchmark
				н	EADLINE CPI + 3%								
Absa Asset Management Absolute CPI +3%	0.38%	0.96%	3.03%	5.54%	10.88%	7.65%	8.22%	8.86%	7.95%	8.35%	8.05%	8.31%	8.30%
Alexander Forbes Investments Stable Focus	0.53%	0.02%	2.63%	5.19%	10.88%	7.50%	8.22%	7.35%	7.95%	7.04%	8.05%	7.67%	8.30%
Alexander Forbes Investments Stable Focus Combined	0.60%	0.59%	0.84%	4.45%	10.88%	7.32%	8.22%	7.53%	7.95%	7.18%	8.05%	*	*
Balondolozi Absolute Return Fund	-0.88%	-2.65%	-1.99%	5.36%	10.88%	8.40%	8.22%	8.40%	7.95%	*	*	*	*
Matrix Global Absolute CPI + 3%	0.37%	-0.25%	0.74%	5.76%	10.88%	9.58%	8.22%	8.97%	7.95%	9.22%	8.05%	*	*
Mianzo Absolute Return Fund	0.09%	-0.38%	1.79%	6.87%	10.88%	7.83%	8.22%	6.75%	7.95%	*	*	*	*
Momentum Investments Real Return	0.63%	0.35%	3.31%	7.94%	10.88%	8.97%	8.22%	8.59%	7.95%	8.09%	8.05%	8.55%	8.30%
OMIG Capital Builder	0.96%	-1.17%	-1.74%	1.32%	10.88%	5.66%	8.22%	5.60%	7.95%	5.98%	8.05%	6.61%	8.30%
Prescient Positive Return	-0.17%	-2.54%	-0.16%	9.21%	10.88%	7.41%	8.22%	7.30%	7.95%	7.07%	8.05%	7.65%	8.30%
PSG Stable Fund	0.73%	-1.05%	3.10%	9.36%	10.88%	10.37%	8.22%	7.78%	7.95%	8.36%	8.05%	*	*
SIM Absolute	0.34%	-0.27%	1.95%	4.42%	10.88%	7.04%	8.22%	7.02%	7.95%	7.78%	8.05%	8.23%	8.30%
SIM CPI + 3% Global	0.25%	0.01%	0.74%	4.77%	10.88%	6.12%	8.22%	6.75%	7.95%	*	*	*	*
SMM Cautious Absolute Fund	0.62%	1.16%	1.57%	7.27%	10.88%	*	*	*	*	*	*	*	*
Taguanta True Absolute	0.73%	2.02%	5.10%	7.63%	10.88%	8.29%	8.22%	9.86%	7.95%	10.48%	8.05%	*	*
Truffle Low Equity Fund	1.71%	2.22%	8.75%	13.67%	10.88%	12.84%	8.22%	11.33%	7.95%	*	*	*	*
										1			
		1		н	EADLINE CPI + 4%					,			
Abax Absolute fund	0.56%	0.70%	1.30%	7.19%	11.88%	8.30%	9.22%	8.43%	8.95%	*	*	*	*
Absa Asset Management Absolute Domestic CPI+4%	0.50%	0.63%	2.85%	5.78%	11.88%	8.15%	9.22%	7.89%	8.95%	7.45%	9.05%	8.14%	9.30%
Absa Asset Management Absolute Global CPI +4%	0.83%	0.68%	1.72%	5.18%	11.88%	7.39%	9.22%	7.01%	8.95%	6.57%	9.05%	7.90%	9.30%
Alexander Forbes Investments Real Return Focus Local	-0.12%	-1.52%	2.21%	7.19%	11.88%	8.89%	9.22%	7.50%	8.95%	7.32%	9.05%	8.31%	9.30%
Alexander Forbes Investments Real Return Focus Portfolio	0.12%	-0.49%	0.14%	5.85%	11.88%	8.24%	9.22%	7.69%	8.95%	7.52%	9.05%	8.87%	9.30%
Argon Absolute Return Global Balanced CPI+4% Fund	-0.15%	-0.59%	1.25%	6.59%	11.88%	6.87%	9.22%	6.30%	8.95%	*	*	*	*
Argon SA Absolute Return	-0.41%	-1.51%	0.86%	5.56%	11.88%	6.67%	9.22%	5.94%	8.95%	6.27%	9.05%	7.88%	9.30%
Coronation Absolute Domestic	-0.03%	-1.78%	0.98%	5.77%	11.88%	8.81%	9.22%	6.26%	8.95%	6.38%	9.05%	7.73%	9.30%
Matrix Global Absolute CPI+4%	0.24%	-1.13%	0.17%	5.25%	11.88%	9.87%	9.22%	*	*	*	*	*	*
Mergence CPI + 4% Fund	-0.29%	-1.07%	1.06%	4.83%	11.88%	7.28%	9.22%	5.97%	8.95%	6.53%	9.05%	7.14%	9.30%
Momentum Investments Absolute Strategies	-0.13%	-1.63%	1.53%	5.96%	11.88%	9.39%	9.22%	7.68%	8.95%	7.36%	9.05%	7.61%	9.30%
Old Mutual Multi-Managers Defensive Balanced Fund	0.66%	0.78%	-2.29%	3.47%	11.88%	7.36%	9.22%	6.91%	8.95%	7.13%	9.05%	9.02%	9.30%
OMIG Stable Growth Fund	0.86%	-0.70%	0.84%	5.61%	11.88%	9.06%	9.22%	8.14%	8.95%	8.07%	9.05%	9.26%	9.30%
Sasfin Absolute Fund	0.23%	-0.49%	0.35%	7.09%	11.88%	9.46%	9.22%	8.80%	8.95%	0.07%	9.05 /o *	9.20%	9.30 /0 *
Sentio Absolute Return Fund	-0.41%	-2.83%	-0.92%	2.20%	11.88%	9.46%	9.22%	5.74%	8.95%	4.50%	9.05%	*	*
	0	2.0070	0.0270	2.207.0			0.2270	0	0.0070		0.0070		
				MA	ARKET STATISTIC	S							
Consumer Price Inflation (Headline CPI) [I-Net code: AECPI]	1.54%	3.32%	6.40%	7.88%		5.22%		4.95%		5.05%		5.30%	
STEFI	0.45%	1.28%	3.10%	4.43%		4.90%		5.86%		6.28%		6.11%	
Number of Participants	30	30	30	30		29		28		21		16	

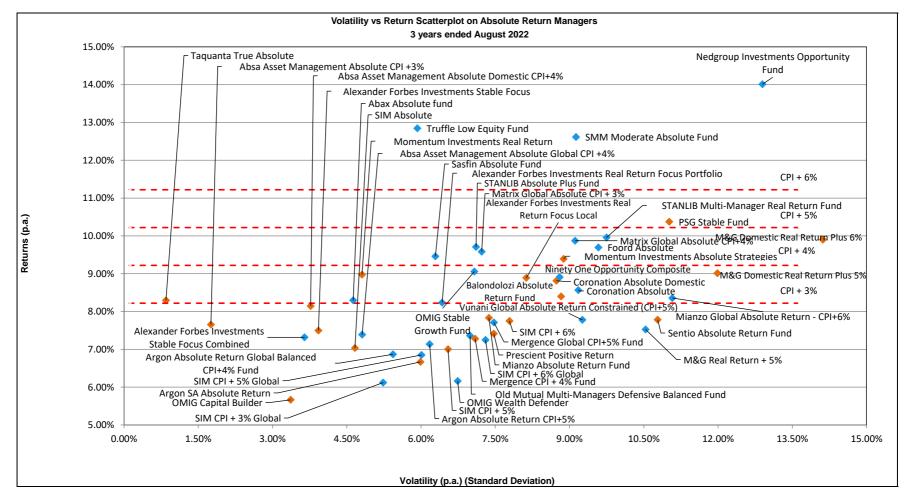
			INV	ESTMENT DA	TA TO THE END C	OF AUGUST 202	22						
				PE	RFORMANCE DAT	ΓA							
	Month	Quarter	Year to Date	Year to Date 1 Year		3 Ye	ars (p.a.)	5 Ye	5 Years (p.a.)		7 Years (p.a.)		ears (p.a.)
	Portfolio	Portfolio	Portfolio	Portfolio	Benchmark	Portfolio	Benchmark	Portfolio	Benchmark	Portfolio	Benchmark	Portfolio	Benchmark
					EADLINE CPI + 5%								
Argon Absolute Return CPI+5%	-0.79%	-1.19%	-0.64%	6.29%	12.88%	7.14%	10.22%	*	*	*	*	*	*
Coronation Absolute	0.46%	-0.29%	-2.59%	2.55%	12.88%	8.57%	10.22%	7.19%	9.95%	7.38%	10.05%	9.38%	10.30%
Foord Absolute	0.99%	1.33%	0.00%	6.55%	12.88%	9.69%	10.22%	6.83%	9.95%	6.34%	10.05%	9.42%	10.30%
M&G Domestic Real Return Plus 5%	-0.45%	-2.39%	1.26%	6.80%	12.88%	9.01%	10.22%	6.63%	9.95%	6.80%	10.05%	*	*
M&G Real Return + 5%	0.07%	-0.64%	-0.19%	6.61%	12.88%	7.53%	10.22%	5.91%	9.95%	6.34%	10.05%	8.80%	10.30%
Mergence Global CPI+5% Fund	-0.29%	-1.07%	-0.21%	3.97%	12.88%	7.71%	10.22%	7.05%	9.95%	7.46%	10.05%	8.57%	10.30%
Nedgroup Investments Opportunity Fund	1.71%	2.10%	6.73%	21.37%	12.88%	14.01%	10.22%	9.27%	9.95%	9.14%	10.05%	11.42%	10.30%
OMIG Wealth Defender	0.64%	-1.00%	-4.64%	1.16%	12.88%	6.16%	10.22%	5.53%	9.95%	6.01%	10.05%	8.17%	10.30%
SIM CPI + 5%	0.01%	-1.35%	1.12%	4.46%	12.88%	7.00%	10.22%	6.57%	9.95%	7.39%	10.05%	8.42%	10.30%
SIM CPI + 5% Global	-0.01%	-0.41%	-1.02%	4.52%	12.88%	6.85%	10.22%	7.14%	9.95%	7.74%	10.05%	9.23%	10.30%
SMM Moderate Absolute Fund	0.39%	0.22%	0.69%	8.13%	12.88%	12.62%	10.22%	10.67%	9.95%	9.49%	10.05%	10.91%	10.30%
STANLIB Absolute Plus Fund	-0.26%	1.21%	3.45%	7.74%	12.88%	9.71%	10.22%	8.04%	9.95%	8.22%	10.05%	9.60%	10.30%
STANLIB Multi-Manager Real Return Fund	0.37%	-1.02%	-2.83%	3.79%	12.88%	9.96%	10.22%	8.52%	9.95%	8.02%	10.05%	8.97%	10.30%
Vunani Global Absolute Return Constrained (CPI+5%)	-0.10%	-1.81%	-2.26%	0.80%	12.88%	7.78%	10.22%	6.27%	9.95%	6.42%	10.05%	8.17%	10.30%
					EADLINE CPI + 6%	(							
M&G Domestic Real Return Plus 6%	-1.06%	-3.35%	0.73%	7.17%	13.88%	9.90%	11.22%	6.96%	10.95%	7.19%	11.05%	9.06%	11.30%
Mianzo Global Absolute Return - CPI+6%	-0.20%	-1.34%	-0.48%	4.65%	13.88%	8.36%	11.22%	7.85%	10.95%	1.1970	*	9.00%	*
Ninety One Opportunity Composite	-0.40%	0.93%	-4.21%	2.88%	13.88%	8.91%	11.22%	8.39%	10.95%	8.49%	11.05%	10.05%	11.30%
SIM CPI + 6%	-0.40%	-2.55%	0.24%	4.44%	13.88%	7.75%	11.22%	6.64%	10.95%	7.46%	11.05%	8.75%	11.30%
SIM CPI + 6% Global	-0.22%	-2.55%	-1.88%	4.44%	13.88%	7.25%	11.22%	6.99%	10.95%	1.40%	11.05%	6.75%	*
	-0.22 /0	-1.20%	-1.00 /0	4.29%	13.00 /0	1.2070	11.22 /0	0.0070	10.3370			1	
				MA	RKET STATISTIC	s		1		1		1	
Consumer Price Inflation (Headline CPI) [I-Net code: AECPI]	1.54%	3.32%	6.40%	7.88%		5.22%		4.95%		5.05%		5.30%	
STEFI	0.45%	1.28%	3.10%	4.43%		4.90%		5.86%		6.28%		6.11%	
Number of Participants	19	19	19	19		19		18		16		15	

				IN\	ESTMENT DAT	TA TO THE END	OF AUGUST 2	022							
			1												
	1 Year Return (p.a.)		% positive months		Maximum drawdown	3 Year Return (p.a.)		% positive months		Maximum drawdown	5 Year Return (p.a.)		% positive months		Maximum drawdown
					н	EADLINE CPI + 3									
Absa Asset Management Absolute CPI +3%	5.54%	1.67%	91.67%	-0.61%	-0.61%	7.65%	1.76%	94.44%	-1.14%	-1.14%	8.86%	1.50%	96.67%	-1.14%	-1.14%
Alexander Forbes Investments Stable Focus	5.19%	3.10%	75.00%	-1.63%	-1.63%	7.50%	3.93%	83.33%	-3.83%	-4.64%	7.35%	3.25%	86.67%	-3.83%	-4.64%
Alexander Forbes Investments Stable Focus Combined	4.45%	3.28%	66.67%	-1.61%	-1.61%	7.32%	3.65%	75.00%	-2.49%	-2.84%	7.53%	3.36%	75.00%	-2.49%	-2.84%
Balondolozi Absolute Return Fund	5.36%	8.56%	58.33%	-4.24%	-5.64%	8.40%	8.83%	69.44%	-7.35%	-10.00%	8.40%	7.40%	70.00%	-7.35%	-10.00%
Matrix Global Absolute CPI + 3%	5.76%	4.57%	75.00%	-2.54%	-2.54%	9.58%	7.23%	77.78%	-5.58%	-7.75%	8.97%	6.08%	73.33%	-5.58%	-7.75%
Mianzo Absolute Return Fund	6.87%	3.99%	83.33%	-1.87%	-2.35%	7.83%	7.37%	75.00%	-7.74%	-10.82%	6.75%	6.82%	73.33%	-7.74%	-10.82%
Momentum Investments Real Return	7.94%	3.86%	75.00%	-1.77%	-1.77%	8.97%	4.81%	83.33%	-5.19%	-5.99%	8.59%	3.97%	83.33%	-5.19%	-5.99%
OMIG Capital Builder	1.32%	4.03%	50.00%	-2.49%	-3.05%	5.66%	3.37%	66.67%	-2.49%	-3.05%	5.60%	3.34%	65.00%	-2.49%	-3.05%
Prescient Positive Return	9.21%	8.56%	66.67%	-4.84%	-5.87%	7.41%	7.47%	72.22%	-6.50%	-9.48%	7.30%	6.28%	68.33%	-6.50%	-9.48%
PSG Stable Fund	9.36%	5.78%	83.33%	-3.57%	-3.57%	10.37%	11.02%	77.78%	-12.15%	-15.46%	7.78%	8.86%	73.33%	-12.15%	-15.46%
SIM Absolute	4.42%	3.16%	75.00%	-1.85%	-1.85%	7.04%	4.66%	86.11%	-5.22%	-6.24%	7.02%	3.80%	85.00%	-5.22%	-6.24%
SIM CPI + 3% Global	4.77%	3.52%	83.33%	-1.99%	-1.99%	6.12%	5.23%	77.78%	-5.82%	-6.73%	6.75%	4.61%	73.33%	-5.82%	-6.73%
SMM Cautious Absolute Fund	7.27%	5.03%	66.67%	-2.15%	-2.15%	*	*	*	•				*	•	•
Taguanta True Absolute	7.63%	0.24%	100.00%	0.48%	0.00%	8.29%	0.85%	97.22%	-0.60%	-0.60%	9.86%	0.88%	98.33%	-0.60%	-0.60%
Truffle Low Equity Fund	13.67%	6.02%	75.00%	-2.27%	-2.27%	12.84%	5.93%	75.00%	-2.43%	-3.44%	11.33%	5.89%	73.33%	-3.41%	-4.12%
					н	EADLINE CPI + 4	%								
Abax Absolute fund	7.19%	4.13%	75.00%	-1.94%	-1.94%	8.30%	4.63%	75.00%	-3.20%	-3.85%	8,43%	4.59%	75.00%	-3.20%	-3.85%
Absa Asset Management Absolute Domestic CPI+4%	5.78%	2.66%	83.33%	-1.23%	-1.23%	8.15%	3.77%	88.89%	-3.67%	-4.77%	7.89%	3.12%	88.33%	-3.67%	-4.77%
Absa Asset Management Absolute Global CPI +4%	5.18%	3.31%	91.67%	-1.92%	-1.92%	7.39%	4.81%	86.11%	-4.87%	-6.27%	7.01%	4.09%	81.67%	-4.87%	-6.27%
Alexander Forbes Investments Real Return Focus Local	7.19%	5.41%	66.67%	-3.13%	-3.13%	8.89%	8.13%	72.22%	-8.93%	-12.04%	7.50%	6.73%	70.00%	-8.93%	-12.04%
Alexander Forbes Investments Real Return Focus Portfolio	5.85%	4.97%	75.00%	-2.77%	-2.77%	8.24%	6.43%	77.78%	-5.97%	-7.84%	7.69%	5.68%	70.00%	-5.97%	-7.84%
Argon Absolute Return Global Balanced CPI+4% Fund	6.59%	4.75%	58.33%	-2.19%	-2.21%	6.87%	5.43%	69.44%	-4.78%	-7.12%	6.30%	5.07%	66.67%	-4.78%	-7.12%
Argon SA Absolute Return	5.56%	5.13%	58.33%	-2.59%	-2.69%	6.67%	5.99%	66.67%	-5.70%	-8.67%	5.94%	5.40%	65.00%	-5.70%	-8.67%
Coronation Absolute Domestic	5.77%	7.34%	66.67%	-4.19%	-4.83%	8.81%	8.74%	72.22%	-7.93%	-12.09%	6.26%	7.39%	66.67%	-7.93%	-12.09%
Matrix Global Absolute CPI+4%	5.25%	5.45%	66.67%	-3.42%	-3.42%	9.87%	9.11%	69.44%	-7.33%	-10.61%	*	*	*	*	*
Mergence CPI + 4% Fund	4.83%	5.24%	58.33%	-2.69%	-2.97%	7.28%	7.09%	66.67%	-6.96%	-9.75%	5.97%	6.20%	61.67%	-6.96%	-9.75%
Momentum Investments Absolute Strategies	5.96%	6.24%	66.67%	-3.50%	-3.99%	9.39%	8.88%	72.22%	-9.14%	-12.67%	7.68%	7.41%	70.00%	-9.14%	-12.67%
Old Mutual Multi-Managers Defensive Balanced Fund	5.96%	6.24%	58.33%	-3.50%	-3.99%	9.39%	6.99%	72.22%	-9.14%	-12.67%	6.91%	6.63%	63.33%	-9.14%	-12.67%
Old Mutual Multi-Managers Defensive Balanced Fund OMIG Stable Growth Fund	3.47%	4.84%	58.33%	-2.53%	-5.50%	9.06%	<u>6.99%</u> 7.08%	80.56%	-6.29%	-7.98%	6.91%	5.93%	63.33%	-6.83%	-7.98%
Sasfin Absolute Fund	7.09%	4.84%	83.33%	-2.81%	-2.81%	9.06%	6.29%	83.33%	-6.18%	-9.09%	8.80%	5.93%	80.00%	-6.18%	-9.09%
Sentio Absolute Pund	2.20%	6.97%	66.67%	-3.04%	-5.48%	7.78%	10.78%	63.89%	-10.85%	-15.04%	5.74%	9.29%	63.33%	-10.85%	-15.60%
	7 000/	1.000/			MA	RKET STATISTIC					4.0500	4.05%			
Consumer Price Inflation (Headline CPI) [I-Net code: AECPI] STEFI	7.88%	1.36%				5.22%	1.53%				4.95%	1.35%			
SIEFI	4.43%	0.16%	l			4.90%	0.35%	<u> </u>			5.86%	0.43%	I	l	!

				IN	VESTMENT D	TA TO THE END	OF AUGUST 2	022							
	1 Year Return (p.a.)		% positive months		Maximum drawdown	3 Year Return (p.a.)		% positive months		Maximum drawdown	5 Year Return (p.a.)		% positive months		Maximum drawdown
						HEADLINE CPI +	5%								
Argon Absolute Return CPI+5%	6.29%	6.32%	50.00%	-2.88%	-3.35%	7.14%	6.17%	66.67%	-3.73%	-6.96%	*	•	•	*	•
Coronation Absolute	2.55%	7.37%	58.33%	-4.04%	-6.25%	8.57%	9.18%	72.22%	-8.15%	-11.49%	7.19%	8.13%	68.33%	-8.15%	-11.49%
Foord Absolute	6.55%	4.88%	66.67%	-2.24%	-2.76%	9.69%	9.58%	63.89%	-3.75%	-6.94%	6.83%	10.03%	60.00%	-4.70%	-11.71%
M&G Domestic Real Return Plus 5%	6.80%	7.15%	66.67%	-4.17%	-4.17%	9.01%	11.99%	69.44%	-13.64%	-18.14%	6.63%	10.04%	65.00%	-13.64%	-18.94%
M&G Real Return + 5%	6.61%	5.97%	66.67%	-3.20%	-3.20%	7.53%	10.54%	72.22%	-12.34%	-15.51%	5.91%	9.00%	66.67%	-12.34%	-15.51%
Mergence Global CPI+5% Fund	3.97%	5.64%	58.33%	-3.18%	-3.53%	7.71%	7.47%	72.22%	-6.07%	-9.58%	7.05%	6.94%	66.67%	-6.07%	-9.58%
Nedgroup Investments Opportunity Fund	21.37%	6.26%	83.33%	-1.36%	-1.36%	14.01%	12.90%	83.33%	-16.21%	-20.36%	9.27%	11.30%	70.00%	-16.21%	-20.36%
OMIG Wealth Defender	1.16%	6.37%	50.00%	-2.89%	-6.46%	6.16%	6.74%	69.44%	-5.87%	-9.06%	5.53%	6.41%	63.33%	-5.87%	-9.06%
SIM CPI + 5%	4.46%	4.53%	83.33%	-2.83%	-3.12%	7.00%	6.55%	83.33%	-7.32%	-9.76%	6.57%	5.47%	78.33%	-7.32%	-9.76%
SIM CPI + 5% Global	4.52%	5.17%	58.33%	-2.97%	-3.56%	6.85%	6.01%	69.44%	-5.53%	-6.92%	7.14%	5.52%	66.67%	-5.53%	-6.92%
SMM Moderate Absolute Fund	8.13%	6.90%	75.00%	-3.76%	-3.76%	12.62%	9.13%	80.56%	-8.65%	-11.09%	10.67%	7.86%	71.67%	-8.65%	-11.09%
STANLIB Absolute Plus Fund	7.74%	6.13%	66.67%	-2.34%	-2.34%	9.71%	7.11%	72.22%	-7.00%	-7.84%	8.04%	6.05%	70.00%	-7.00%	-7.84%
STANLIB Multi-Manager Real Return Fund	3.79%	6.76%	58.33%	-3.88%	-5.64%	9.96%	9.75%	72.22%	-7.78%	-11.33%	8.52%	8.73%	68.33%	-7.78%	-11.33%
Vunani Global Absolute Return Constrained (CPI+5%)	0.80%	7.10%	58.33%	-4.33%	-5.59%	7.78%	9.26%	69.44%	-8.15%	-11.51%	6.27%	7.94%	68.33%	-8.15%	-11.51%
						HEADLINE CPI +	6%								
M&G Domestic Real Return Plus 6%	7.17%	8.32%	66.67%	-4.90%	-4.98%	9,90%	14.12%	69.44%	-15.41%	-21.43%	6.96%	11.87%	65.00%	-15.41%	-23.04%
Mianzo Global Absolute Return - CPI+6%	4.65%	6.25%	58.33%	-3.51%	-5.61%	8.36%	11.08%	69.44%	-9.42%	-13.86%	7.85%	9.63%	70.00%	-9.42%	-13.86%
Ninety One Opportunity Composite	2.88%	8.30%	41.67%	-3.52%	-7.27%	8.91%	8.80%	61.11%	-4.27%	-7.27%	8.39%	8.59%	58.33%	-4.27%	-8.69%
SIM CPI + 6%	4.44%	6.08%	75.00%	-3.88%	-4.63%	7.75%	7.79%	72.22%	-7.93%	-10.85%	6.64%	6.70%	68.33%	-7.93%	-10.85%
SIM CPI + 6% Global	4.29%	6.08%	58.33%	-3.69%	-4.63%	7.25%	7.30%	69.44%	-6.67%	-8.84%	6.99%	6.66%	65.00%	-6.67%	-8.84%
			1		M	ARKET STATIST	ICS	<u> </u>					<u> </u>		
Consumer Price Inflation (Headline CPI) [I-Net code: AECPI]	7.88%	1.36%				5.22%	1.53%				4.95%	1.35%			
STEFI	4.43%	0.16%				4.90%	0.35%				5.86%	0.43%			

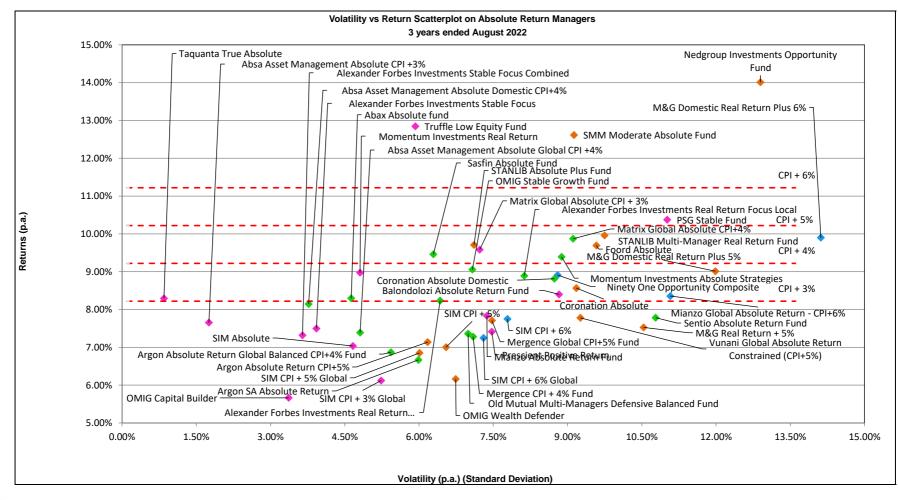
	ATA TO THE END OF	AUGUST 2022								
	Calendar Year									
	2021	2020	2019	2018	2017					
	HEADLINE CPI + 3%									
Absa Asset Management Absolute CPI +3%	8.03%	8.19%	11.52%	9.63%	10.44%					
Alexander Forbes Investments Stable Focus	9.44%	7.71%	9.61%	4.07%	9.19%					
Alexander Forbes Investments Stable Focus Combined	10.43%	9.16%	9.69%	5.12%	8.24%					
Balondolozi Absolute Return Fund	15.25%	8.87%	12.47%	4.67%	12.47%					
Matrix Global Absolute CPI + 3%	17.42%	9.05%	9.22%	5.32%	12.25%					
		0.400/	44.000/	0.470/	10.000/					
Mianzo Absolute Return Fund	14.66%	3.10%	11.86%	-0.47%	13.20%					
Momentum Investments Real Return	14.35%	5.61%	9.60%	6.37%	9.25%					
OMIG Capital Builder	9.61%	8.60%	6.20%	1.84%	11.06%					
Prescient Positive Return	16.99%	1.74%	11.25%	3.87%	7.91%					
PSG Stable Fund	21.86%	3.15%	3.82%	2.79%	11.64%					
SIM Absolute	8.90%	7.01%	9.71%	4.44%	10.53%					
SIM CPI + 3% Global	10.41%	5.07%	10.29%	5.20%	9.10%					
SMM Cautious Absolute Fund	*	*	*	*	3.1076					
Taguanta True Absolute	8.30%	7.86%	11.81%	12.33%	12.71%					
Truffle Low Equity Fund	14.32%	11.08%	14.01%	10.22%	4.97%					
	14.5270	11.0078	14.0176	10.2270	4.37 /0					
	HEADLINE CPI + 4%		1							
Abax Absolute fund	14.12%	7.29%	11.16%	7.58%	*					
Absa Asset Management Absolute Domestic CPI+4%	11.88%	6.61%	8.79%	5.22%	9.73%					
Absa Asset Management Absolute Global CPI +4%	13.70%	4.88%	7.36%	3.95%	8.20%					
Alexander Forbes Investments Real Return Focus Local	18.69%	3.17%	8.22%	1.28%	11.85%					
Alexander Forbes Investments Real Return Focus Portfolio	17.87%	5.49%	8.79%	3.29%	10.05%					
Argon Absolute Return Global Balanced CPI+4% Fund	13.77%	2.56%	9.84%	1.09%	10.68%					
Argon SA Absolute Return	12.59%	2.30%	10.18%	-0.23%	11.53%					
8	12.59%	4.20%	8.45%	-0.23%	10.31%					
Coronation Absolute Domestic					10.31%					
Matrix Global Absolute CPI+4%	19.85%	7.90%	9.81%	3.29%	-					
Mergence CPI + 4% Fund	12.47%	5.73%	8.53%	0.12%	11.01%					
Momentum Investments Absolute Strategies	19.39%	4.22%	8.83%	0.47%	9.84%					
Old Mutual Multi-Managers Defensive Balanced Fund	17.00%	6.28%	11.90%	0.95%	8.25%					
OMIG Stable Growth Fund	18.67%	5.96%	7.75%	3.67%	12.41%					
Sasfin Absolute Fund	21.20%	5.13%	8.56%	5.24%	*					
Sentio Absolute Return Fund	18.67%	4.76%	6.05%	-4.45%	4.94%					
	MARKET STATISTICS		1							
Consumer Price Inflation (Headline CPI) [I-Net code: AECPI]	5.47%	3.17%	3.56%	5.18%	4.62%					
STEFI	3.81%	5.39%	7.29%	7.25%	7.54%					

INVESTMENT D	ATA TO THE END OF	AUGUST 2022			
			Calendar Year		
	2021	2020	2019	2018	2017
H	IEADLINE CPI + 5%				
Argon Absolute Return CPI+5%	16.69%	2.06%	11.62%	-0.27%	*
Coronation Absolute	17.76%	8.68%	11.46%	-0.21%	8.93%
Foord Absolute	14.07%	12.06%	12.36%	-3.60%	7.52%
M&G Domestic Real Return Plus 5%	22.83%	1.70%	6.23%	-3.65%	13.20%
M&G Real Return + 5%	21.59%	0.45%	7.84%	-3.62%	11.86%
Mergence Global CPI+5% Fund	13.35%	7.92%	10.62%	0.22%	12.80%
Nedgroup Investments Opportunity Fund	30.82%	-1.13%	18.02%	-2.12%	4.65%
OMIG Wealth Defender	18.31%	2.67%	10.03%	-1.35%	11.43%
SIM CPI + 5%	12.03%	3.84%	10.42%	2.39%	11.43%
SIM CPI + 5% Global	14.16%	5.27%	11.32%	4.15%	9.56%
SMM Moderate Absolute Fund	23.85%	9.92%	14.20%	3.94%	7.99%
STANLIB Absolute Plus Fund	16.16%	8.03%	8.85%	1.78%	13.45%
STANLIB Multi-Manager Real Return Fund	21.36%	9.24%	11.97%	1.04%	10.35%
Vunani Global Absolute Return Constrained (CPI+5%)	17.20%	5.13%	7.56%	1.08%	10.58%
ŀ	IEADLINE CPI + 6%				
M&G Domestic Real Return Plus 6%	26.72%	0.94%	6.35%	-5.12%	15.75%
Mianzo Global Absolute Return - CPI+6%	16.35%	5.57%	15.22%	1.33%	10.19%
Ninety One Opportunity Composite	19.19%	12.05%	13.81%	-0.19%	10.20%
SIM CPI + 6%	14.63%	4.30%	10.67%	0.21%	12.51%
SIM CPI + 6% Global	16.30%	5.08%	11.72%	1.92%	10.58%
M	ARKET STATISTICS		<u> </u>		
Consumer Price Inflation (Headline CPI) [I-Net code: AECPI]	5.47%	3.17%	3.56%	5.18%	4.62%
STEFI	3.81%	5.39%	7.29%	7.25%	7.54%



Domestic Mandate

Domestic and Global Mandate



CPI + 3%

CPI + 4%

CPI + 5%

CPI + 6%

#### EXPLANATORY NOTES

#### **General Disclaimers :**

This document has been prepared for use by clients of the Alexforbes Group. Any other third party that is not a client of the Alexforbes Group and for whose specific use this document has not been supplied, must be aware that Alexforbes Group shall not be liable for any damage, loss or liability of any nature incurred by any third party and resulting from the information contained herein.

The information contained herein is supplied on an "as is" basis and has not been compiled to meet any third party's individual requirements. It is the responsibility of any third party to satisfy himself or herself, prior to relying on this information that the content meets the third party's individual requirements.

Nothing in this document, when read in isolation and without professional advice, should be construed as solicitation, offer, advice, recommendation, or any other enticement to acquire or dispose of any financial product, advice or investment, or to engage in any financial transaction or investment. A third party should consult with an authorised financial advisor prior to making any financial decisions.

Alexforbes has taken all reasonable steps to ensure the quality and accuracy of the contents of this document and encourages all readers to report incorrect and untrue information, subject to the right of Alexforbes to determine, in its sole and absolute discretion, the contents of this document. Irrespective of the attempts by Alexforbes to ensure the correctness of this document, Alexforbes does not make any warranties or representations that the content will in all cases be true, correct or free from any errors. In particular, certain aspects of this document might rely on or be based on information supplied to Alexforbes by other persons or institutions.

FAIS Notice and Disclaimer: This information is not advice as defined and contemplated in the Financial Advisory and Intermediary Services Act, 37 of 2002, as amended. Alexforbes shall not be liable for any actions taken by any person based on the correctness of this information.

### General :

Managers are ranked from highest to lowest active return. In some cases rankings may be different due to return differences disguised by the rounding.

Rankings are purely for illustrative purposes.

### Performance Statistics:

Reasonable use of the survey may be made for purposes of comment and study provided that full acknowledgement is made to "Alexforbes". The rankings and statistical information have been supplied for illustrative purposes only. Performance figures are shown gross of fees. Performance should not be judged over a short period of time. Past performance is not necessarily a guide to future performance. Inflation figures lagged by one month. Characteristics updated quarterly. Median Compounded : The longer term median returns reflected are calculated by compounding the monthly median returns over the various periods. While all possible care is taken in the compilation of the survey, reliance is placed on information received from investment managers.

#### Statistical Definitions :

The Median is the value above or below which half the managers fall. The Upper Quartile is the value above which one quarter of the managers fall. The Lower Quartile is the value below which one quarter of the managers fall.

### **Risk Analysis Definitions :**

### "Volatility" is the annualised standard deviation of the manager's monthly returns.

"Volatility" is a measure of the variability of the manager's returns.

#### "Active return" is the return earned by the manager less the return on the benchmark.

"Active Return" is a measure of the value that the manager has added or detracted over the benchmark return.

#### "Tracking Error" is the annualised standard deviation of the monthly "Active Returns".

"Tracking Error" is a measure of the variability of the manager's returns relative to the benchmark returns.

#### "Information Ratio" is the "Active Return" divided by the "Tracking Error".

"Information Ratio" is a measure of the value added per unit of risk taken relative to the benchmark.

#### GIPS™ - Status:

C - Indication that manager is compliant but not verified

V - Indication that manager is verified

More information can be obtained from http://www.gipsstandards.org/