
Absolute Return Manager Watch[™] Survey for the month ending November 2022





Alexforbes: winner of the Best Investment Survey Provider at the Africa Global Funds Awards for 2019, 2020 and 2021



				GEN	NERAL INFORMATION				
	Portfolio Inception date	GIPS™ (Verified/ Compliant)	Global / Domestic Mandate	Managed ito Regulation 28? (Y/N)			No.of funds in composite	Portfolio Size (R m)	Admin - efficiency : Date data submitted
					ESTMENT MANAGERS				
					IEADLINE CPI + 3%				
OMIC Copital Builder	Mar 2008	v	Domestic	~	Headline CPI + 3%	Targets both positive returns every quarter and CPI+3% pa, or Cash+2% pa over rolling		718	00 Dec 2022
OMIG Capital Builder Absa Asset Management Absolute CPI +3%	Oct 2008	v	Domestic	Y	Headline CPI + 3% Headline CPI + 3%	3-year periods.	1	2 170	09 Dec 2022 08 Dec 2022
Alexander Forbes Investments Stable Focus	Apr 2005		Domestic	Ý	Headline CPI + 3%	No negative returns over rolling 12 month period	N/A	4 160	13 Dec 2022
Balondolozi Absolute Return Fund	Mar 2012	С	Domestic	Y	Headline CPI + 3%		2	177	08 Dec 2022
Mianzo Absolute Return Fund	Jan 2015		Domestic	Y	Headline CPI + 3%	Limit negative returns in any 1 year rolling period.	1	675	14 Dec 2022
Momentum Investments Real Return	Jul 2003		Domestic	Y	Headline CPI + 3%		1	330	13 Dec 2022
Prescient Positive Return	Jan 1999	V	Domestic	Y	Headline CPI + 3%		7	1 206	12 Dec 2022
PSG Stable Fund	Sep 2011		Domestic	Y	Headline CPI + 3%	SIM targets low volatility real returns that match the upside return objective (e.g. CPI+X %) over rolling three-year periods. At the same time, they target not to lose capital over	1	2 700	12 Dec 2022
SIM Absolute	Dec 2001	V	Domestic	Y	Headline CPI + 3%	rolling one-year periods	3	2 195	09 Dec 2022
Taquanta True Absolute	Oct 2013	V	Domestic	N	Headline CPI + 3%		1	6 953	12 Dec 2022
Alexander Forbes Investments Stable Focus Combined			Domestic and Global				N/A	2 876	13 Dec 2022
Matrix Global Absolute CPI + 3%	Jun 2014		Domestic and Global	Y	Headline CPI + 3%		1	4 356	09 Dec 2022
Truffle Low Equity Fund	Aug 2016		Domestic and Global	Y	Headline CPI + 3%	Provide investment protection over a rolling one-year period, and generate income over the medium term at low levels of risk. Capital protection over rolling 12 month periods, and CPI + 3% over a 3 year rolling	1	3 544	08 Dec 2022
SIM CPI + 3% Global	Aug 2007	V	Domestic and Global	Y	Headline CPI + 3%	period	4	489	09 Dec 2022
SMM Cautious Absolute Fund	Apr 2018		Domestic and Global		Headline CPI + 3%		N/A	133	07 Dec 2022
		· · · · · · · · · · · · · · · · · · ·	I		EADLINE CPI + 4%				
Coronation Absolute Domestic	Jan 2004	V	Domestic	Y	Headline CPI + 4%	Processe canital over a rolling 12m period	5	2 001	12 Dec 2022
Absa Asset Management Absolute Domestic CPI+4%	Aug 2009	v	Domestic	Y	Headline CPI + 4% Headline CPI + 4%	Preserve capital over a rolling 12m period	5	2 191	08 Dec 2022
Alexander Forbes Investments Real Return Focus Local	May 2003		Domestic	Y	Headline CPI + 4%	No negative returns over rolling 12 month period	N/A	5 647	13 Dec 2022
Argon SA Absolute Return	Oct 2006	V	Domestic	Y	Headline CPI + 4%	No negative returns over 1 year rolling period.	1	204	09 Dec 2022
Sentio Absolute Return Fund	Feb 2011		Domestic	r	Headline CPI + 4%		2	282	12 Dec 2022
Mergence CPI + 4% Fund	Oct 2009	V	Domestic	Y	Headline CPI + 4%		2	186	12 Dec 2022
Momentum Investments Absolute Strategies	Dec 2003		Domestic	Y	Headline CPI + 4%		1	960	13 Dec 2022
Abax Absolute fund Absa Asset Management Absolute Global CPI +4%	Jul 2012 Dec 2006	v	Domestic and Global Domestic and Global	Y	Headline CPI + 4% Headline CPI + 4%		1	6 902 3 518	12 Dec 2022 08 Dec 2022
Alexander Forbes Investments Real Return Focus Portfolio	Nov 2002	· ·	Domestic and Global	Y	Headline CPI + 4%	No negative returns over rolling 12 month period	N/A	3 035	13 Dec 2022
Argon Absolute Return Global Balanced CPI+4% Fund Matrix Global Absolute CPI+4%	Oct 2015	V	Domestic and Global	Y	Headline CPI + 4% Headline CPI + 4%		3	1 103 2 636	09 Dec 2022
Old Mutual Multi-Managers Defensive Balanced Fund	Nov 2017 Sep 2002	V	Domestic and Global Domestic and Global	Y	Headline CPI + 4%	Non-negative returns over rolling 1-year periods	1	679	09 Dec 2022 12 Dec 2022
OMIG Stable Growth Fund	Jul 2007	V V	Domestic and Global	Y	Headline CPI + 4%		1	7 524	09 Dec 2022
Sasfin Absolute Fund	Mar 2013		Domestic and Global	Y	Headline CPI + 4%		2	1 095	13 Dec 2022
	-		1	H	EADLINE CPI + 5%				
						The primary objective is to outperform CPI by 5% (gross of fees) over a rolling 3-year			
M&G Domestic Real Return Plus 5%	Nov 2009	v	Domestic	Y	Headline CPI + 5%	period. The secondary objective is to reduce the risk of capital loss over any rolling 12- month period. SIM targets low volatility real returns that match the upside return objective (e.g. CPI+X	3	1 278	07 Dec 2022
SIM CPI + 5%	Jan 2007	v	Domestic	Y	Headline CPI + 5%	%) over rolling three-year periods. At the same time, they target not to lose capital over rolling one-year periods.	2	529	09 Dec 2022
Argon Absolute Return CPI+5%	Oct 2017	V	Domestic and Global	Y	Headline CPI + 5%		2	402	09 Dec 2022
Coronation Absolute Foord Absolute	Aug 1999 Jun 2002	V	Domestic and Global Domestic and Global	Y	Headline CPI + 5% Headline CPI + 5%	Preserve capital over a rolling 12m period	1	3 097 178	12 Dec 2022 06 Dec 2022
100107000000	00112002		Duritotio and Oloba		ridddiine or r r o /o				OU DOU LULL
M&G Real Return + 5%	Dec 2002	v	Domestic and Global	v	Headline CPI + 5%	The primary objective is to outperform CPI by 5% (gross of fees) over a rolling 3-year period. The secondary objective is to reduce the risk of capital loss over any rolling 12- month period.	2	21 077	07 Dec 2022
Mergence Global CPI+5% Fund	Sep 2012	V	Domestic and Global	Y	Headline CPI + 5%		2	7 184	12 Dec 2022
Nedgroup Investments Opportunity Fund	Jun 2011	С	Domestic and Global	Y	Headline CPI + 5%		N/A	7 211	12 Dec 2022
OMIG Wealth Defender	Aug 2003	v	Domestic and Global	Y	Headline CPI + 5%	SIM targets low volatility real returns that match the upside return objective (e.g. CPI+X %) over rolling three-year periods. At the same time, they target not to lose capital over	3	4 827	09 Dec 2022
SIM CPI + 5% Global	Dec 2003	V	Domestic and Global	Y	Headline CPI + 5%	rolling one-year periods	18	9 543	09 Dec 2022
SMM Moderate Absolute Fund STANLIB Absolute Plus Fund	May 2003 Dec 2005	V	Domestic and Global Domestic and Global	Y	Headline CPI + 5% Headline CPI + 5%	Canital preservation over a rolling 12 month pariod	1	649	07 Dec 2022 10 Dec 2022
STANLIB Multi-Manager Real Return Fund	Mar 2005	v	Domestic and Global Domestic and Global	T N	Headline CPI + 5% Headline CPI + 5%	Capital preservation over a rolling 12 month period	0	963	10 Dec 2022 14 Dec 2022
				н	IEADLINE CPI + 6%				
						The primary objective is to outperform CPI by 6% (gross of fees) over a rolling 3-year period. The secondary objective is to reduce the risk of capital loss over any rolling 12- month period. The primary objective is to outperform CPI by 6% (gross of fees) over a rolling 3-year period. The secondary objective is to reduce the risk of capital loss over a rolling 3-year period. The secondary objective is to reduce the risk of capital loss over a rolling 3-year period. The secondary objective is to reduce the risk of capital loss over a rolling 3-year period. The secondary objective is to reduce the risk of roll roll roll roll roll roll roll r			
M&G Domestic Real Return Plus 6%	Dec 2002	v	Domestic	Y	Headline CPI + 6%	any rolling 12-month period. SIM targets low volatility real returns that match the upside return objective (e.g. CPI+X	3	2 009	07 Dec 2022
SIM CPI + 6%	Jan 2003	v	Domestic	Y	Headline CPI + 6%	%) over rolling three-year periods. At the same time, they target not to lose capital over rolling one-year periods The fund performance objectives is no negative returns in any 1 year rolling period and	1	905	09 Dec 2022
Mianzo Global Absolute Return - CPI+6% Ninety One Opportunity Composite	Mar 2016 Aug 1999	v	Domestic and Global Domestic and Global	Y Y	Headline CPI + 6% Headline CPI + 6%	out performance of the benchmark (CPI+6% over a 3 year period).	1 11	1 563 70 508	14 Dec 2022 09 Dec 2022
SIM CPI + 6% Global	Oct 2001	v	Domestic and Global	Y	Headline CPI + 6%	Capital protection over rolling 12 month periods and CPI + 6% over a 3 year rolling period	5	1 160	09 Dec 2022
					TOTAL			210 630	[

		E	BEE AND ESG DETAILS AS AT THE END OF NOVEMBER	2022		
			Empowerment Shareholding	We endorse/ar	e signatories to:	
Manager	Empowerment Rating	Total empowerment Shareholding (%)	Ownership/Partner(s)	Empowerment shareholding composition as a percentage of total empowerment ownership	CRISA (Code for Responsible Investing in South Africa)	PRI (United Nations Principles for Responsible Investing)
Abax Investments	Level 3	20.24%	Ikamva Abax Group Pty Ltd	100.00%	Yes	No
Absa Asset Management	Level 1	17.56%	Absa Group Limited	100.00%	Yes	Yes
Alexander Forbes Investments	Level 1	51.38%	Flow-through from Alexforbes Group Holdings	100.00%	Yes	Yes
Argon	Level 1	78.90%	Executive Management External Holding Staff Share Trust	33.00% 18.00% 49.00%	Yes	Yes
Balondolozi Investment Services	Level 1	54.07%	Balondolozi Employee Trust Fund Pedro Samuel Family Trust	49.00% 51.00%	Yes	Yes
Coronation	Level 1	29.00%	Black Staff Black-non-staff Imvula	33.14% 10.90% 55.97%	Yes	Yes
Foord	Level 4	22.40%	Black senior management Imbewu Yethu Empowerment Investments (RF)(Pty) Ltd	10.71% 89.29%	Yes	Yes
MandG Investments	Level 1	31.57%	MandG Staff Thesele Group	30.32% 69.68%	Yes	Yes
Matrix Fund Managers	Level 1	27.70%	Employees Sanlam Investment Holdings	17.36% 82.64%	Yes	Yes
Mergence Investment Managers	Level 2	79.51%	1x senior staff member Non-South African (Male) 1x senior staff member white (female) 3x senior staff members white (Male) 4x senior staff members black (Male) Founding partner/s and staff black (Male)	2.19% 2.19% 15.03% 17.35% 63.25%	Yes	Yes
Mianzo Asset Management	Level 1	100.00%	Luvo Tyandela Mianzo Employee Trust	55.00%	Yes	Yes
Momentum AM	Level 1	52.05%	Coronation Asset Management Shareholder Government Employees Pension Fund Kagiso Tiso Other shareholders Rand Merchant Investment Holdings	20.90% 8.70% 7.40% 36.70% 26.30%	Yes	Yes
Nedgroup Investments	Level 1	40.07%	Nedbank Limited	100.00%	Yes	Yes
Ninety One	Level 1	26.22%	Ninety One Limited	100.00%	Yes	Yes
Old Mutual Multi-Managers	Level 1	22.60%	Flow-through from Old Mutual Life Assurance Company (SA)	100.00%	Yes	Yes
OMIG	Level 1	28.79%	Flow-through from Old Mutual Limited	100.00%	Yes	Yes
Prescient	Level 1	54.99%	Prescient South Africa (Pty) Ltd	100.00%	Yes	Yes
PSG Asset Management	Level 8	8.36%	Empowerment Shareholding ARC Financial Services (Pty) Ltd	100.00% 25.00%	Yes	Yes
Sanlam Multi-Managers	Level 1	58.23%	Sanlam Limited	75.00%	Yes	Yes
Sasfin Asset Managers	Level 1	25.20%	Wiphold Mohamed Mayet Rayhaan Joosub RMI Investment Managers Sentio Staff Trust	100.00% 25.30% 25.30% 30.00% 14.30%	Yes	No
Sentio Capital	Level 1	73.77%	Trougot von Czettritz ARC Financial Services (Pty) Ltd	5.10%	Yes	No
SIM	Level 1	58.23%	Sanlam Limited	75.00%	Yes	Yes
STANLIB	Level 1	32.72%	Liberty Group	100.00%	Yes	Yes
STANLIB Multi Managers	Level 2	22.90%	Liberty Group	100.00%	Yes	Yes
÷			DEC Investment Holding Company (Pty) Ltd Taquanta Black Staff	53.23% 5.13%		
Taquanta Asset Managers	Level 1	56.97%	Work Biz Trading (Pty) Ltd	41.64%	Yes	No
Truffle	Level 1	23.80%	RMI Investment Managers Staff	88.70% 11.30%	Yes	No

			INVE	STMENT DATA	TO THE END OF	NOVEMBER 20)22						
				PER	FORMANCE DAT	A							
	Month	Quarter	Year to Date	1	Year	3 Yea	ars (p.a.)	5 Yea	ars (p.a.)	7 Yea	ars (p.a.)	10 Ye	ars (p.a.)
	Portfolio	Portfolio	Portfolio	Portfolio		Portfolio		Portfolio	Benchmark	Portfolio		Portfolio	Benchmark
					ADLINE CPI + 3%								
Absa Asset Management Absolute CPI +3%	1.26%	2.02%	5.11%	6.29%	10.63%	7.42%	8.27%	8.75%	7.91%	8.46%	8.11%	8.19%	8.18%
Alexander Forbes Investments Stable Focus	2.26%	2.72%	5.42%	7.51%	10.63%	7.94%	8.27%	7.52%	7.91%	7.20%	8.11%	7.58%	8.18%
Alexander Forbes Investments Stable Focus Combined	1.56%	2.30%	3.16%	5.10%	10.63%	7.73%	8.27%	7.43%	7.91%	7.16%	8.11%	*	*
Balondolozi Absolute Return Fund	7.08%	7.39%	5.25%	10.28%	10.63%	10.51%	8.27%	9.26%	7.91%	9.10%	8.11%	*	*
Matrix Global Absolute CPI + 3%	3.01%	4.20%	4.97%	8.08%	10.63%	10.62%	8.27%	9.27%	7.91%	9.22%	8.11%	*	*
Mianzo Absolute Return Fund	2.36%	3.22%	5.07%	7.83%	10.63%	8.10%	8.27%	6.56%	7.91%	7.86%	8.11%	*	*
Momentum Investments Real Return	2.26%	3.45%	6.87%	9.74%	10.63%	9.31%	8.27%	8.78%	7.91%	8.36%	8.11%	8.46%	8.18%
OMIG Capital Builder	1.79%	1.35%	-0.41%	1.85%	10.63%	6.01%	8.27%	5.05%	7.91%	5.92%	8.11%	6.38%	8.18%
Prescient Positive Return	1.92%	1.36%	1.20%	5.95%	10.63%	6.90%	8.27%	7.01%	7.91%	6.95%	8.11%	7.38%	8.18%
PSG Stable Fund	3.37%	5.18%	8.43%	11.98%	10.63%	11.00%	8.27%	8.29%	7.91%	8.77%	8.11%	*	*
SIM Absolute	2.57%	3.14%	5.42%	7.13%	10.63%	7.56%	8.27%	7.28%	7.91%	7.97%	8.11%	8.31%	8.18%
SIM CPI + 3% Global	2.57%	3.19%	3.95%	6.01%	10.63%	6.66%	8.27%	6.77%	7.91%	*	*	*	*
SMM Cautious Absolute Fund	1.58%	1.50%	3.09%	6.05%	10.63%	*	*	*	*	*	*	*	*
Taguanta True Absolute	0.81%	2.29%	7.51%	8.09%	10.63%	8.19%	8.27%	9.75%	7.91%	10.46%	8.11%	*	*
Truffle Low Equity Fund	1.58%	3.29%	12.33%	15.95%	10.63%	13.01%	8.27%	11.60%	7.91%	*	*	*	*
				HE	ADLINE CPI + 4%								
Abax Absolute fund	2.50%	4.50%	5.86%	8.26%	11.63%	9.14%	9.27%	8.67%	8.91%	*	*	*	*
Absa Asset Management Absolute Domestic CPI+4%	2.32%	3.47%	6.42%	8.33%	11.63%	8.60%	9.27%	8.14%	8.91%	7.86%	9.11%	8.10%	9.18%
Absa Asset Management Absolute Global CPI +4%	1.00%	2.80%	4.56%	6.50%	11.63%	7.73%	9.27%	6.95%	8.91%	6.69%	9.11%	7.83%	9.18%
Alexander Forbes Investments Real Return Focus Local	4.66%	5.40%	7.74%	10.89%	11.63%	10.28%	9.27%	8.05%	8.91%	8.01%	9.11%	8.45%	0.400/
Alexander Forbes Investments Real Return Focus Portfolio	3.29%	4.33%	4.47%										9.18%
			4.4770	7.14%	11.63%	9.38%	9.27%	7.81%	8.91%	7.80%	9.11%	8.82%	9.18%
Argon Absolute Return Global Balanced CPI+4% Fund	3.95%	5.03%	6.34%	7.14% 8.99%	11.63%	9.38%	9.27%	6.75%	8.91%				
	3.95% 4.83%	5.03% 5.28%								7.80%	9.11%	8.82%	9.18%
Argon SA Absolute Return			6.34%	8.99%	11.63%	7.96%	9.27%	6.75%	8.91%	7.80%	9.11%	8.82% *	9.18%
Argon SA Absolute Return	4.83%	5.28%	6.34% 6.18%	8.99% 8.89%	11.63% 11.63%	7.96% 7.75%	9.27% 9.27%	6.75% 6.49%	8.91% 8.91%	7.80% * 6.65%	9.11% * 9.11%	8.82% * 8.05%	9.18% * 9.18%
Argon Absolute Return Global Balanced CPI+4% Fund Argon SA Absolute Return Coronation Absolute Domestic Matrix Global Absolute CPI+4% Mergence CPI + 4% Fund	4.83% 4.69%	5.28% 5.06%	6.34% 6.18% 6.09%	8.99% 8.89% 9.94%	11.63% 11.63% 11.63%	7.96% 7.75% 9.97%	9.27% 9.27% 9.27%	6.75% 6.49% 6.82%	8.91% 8.91% 8.91%	7.80% * 6.65% 7.31%	9.11% * 9.11% 9.11%	8.82% * 8.05% 7.79%	9.18% * 9.18% 9.18%
Argon SA Absolute Return Coronation Absolute Domestic Matrix Global Absolute CPI+4% Mergence CPI + 4% Fund	4.83% 4.69% 3.50% 3.78%	5.28% 5.06% 4.56% 4.52%	6.34% 6.18% 6.09% 4.73% 5.63%	8.99% 8.89% 9.94% 8.13% 8.99%	11.63% 11.63% 11.63% 11.63% 11.63%	7.96% 7.75% 9.97% 11.03% 8.37%	9.27% 9.27% 9.27% 9.27% 9.27% 9.27%	6.75% 6.49% 6.82% 9.07% 6.35%	8.91% 8.91% 8.91% 8.91% 8.91%	7.80% * 6.65% 7.31% * 6.76%	9.11% * 9.11% 9.11% * 9.11%	8.82% * 8.05% 7.79% * 7.20%	9.18% * 9.18% 9.18% * 9.18%
Argon SA Absolute Return Coronation Absolute Domestic Matrix Global Absolute CPI+4% Mergence CPI + 4% Fund Momentum Investments Absolute Strategies	4.83% 4.69% 3.50% 3.78% 4.72%	5.28% 5.06% 4.56% 4.52% 5.06%	6.34% 6.18% 6.09% 4.73% 5.63% 6.67%	8.99% 8.89% 9.94% 8.13% 8.99% 10.22%	11.63% 11.63% 11.63% 11.63% 11.63%	7.96% 7.75% 9.97% 11.03% 8.37% 10.60%	9.27% 9.27% 9.27% 9.27% 9.27% 9.27%	6.75% 6.49% 6.82% 9.07% 6.35% 8.20%	8.91% 8.91% 8.91% 8.91% 8.91% 8.91%	7.80% * 6.65% 7.31% * 6.76% 7.84%	9.11% * 9.11% 9.11% * 9.11% * 9.11% 9.11%	8.82% * 8.05% 7.79% * 7.20% 7.76%	9.18% * 9.18% 9.18% * 9.18% 9.18%
Argon SA Absolute Return Coronation Absolute Domestic Matrix Global Absolute CPI+4% Mergence CPI + 4% Fund Momentum Investments Absolute Strategies Old Mutual Multi-Managers Defensive Balanced Fund	4.83% 4.69% 3.50% 3.78% 4.72% 2.89%	5.28% 5.06% 4.56% 4.52% 5.06% 3.00%	6.34% 6.18% 6.09% 4.73% 5.63% 6.67% 0.65%	8.99% 8.89% 9.94% 8.13% 8.99% 10.22% 3.39%	11.63% 11.63% 11.63% 11.63% 11.63% 11.63% 11.63%	7.96% 7.75% 9.97% 11.03% 8.37% 10.60% 8.10%	9.27% 9.27% 9.27% 9.27% 9.27% 9.27% 9.27% 9.27%	6.75% 6.49% 6.82% 9.07% 6.35% 8.20% 6.82%	8.91% 8.91% 8.91% 8.91% 8.91% 8.91% 8.91%	7.80% * 6.65% 7.31% * 6.76% 7.84% 7.04%	9.11% * 9.11% 9.11% * 9.11% 9.11% 9.11%	8.82% * 8.05% 7.79% * 7.20% 7.76% 8.83%	9.18% * 9.18% 9.18% * 9.18% 9.18% 9.18%
Argon SA Absolute Return Coronation Absolute Domestic Matrix Global Absolute CPI+4% Mergence CPI + 4% Fund Momentum Investments Absolute Strategies Old Mutual Multi-Managers Defensive Balanced Fund OMIG Stable Growth Fund	4.83% 4.69% 3.50% 3.78% 4.72% 2.89% 2.02%	5.28% 5.06% 4.56% 4.52% 5.06% 3.00% 3.14%	6.34% 6.18% 6.09% 4.73% 5.63% 6.67% 0.65% 4.01%	8.99% 8.89% 9.94% 8.99% 10.22% 3.39% 7.23%	11.63% 11.63% 11.63% 11.63% 11.63% 11.63% 11.63%	7.96% 7.75% 9.97% 11.03% 8.37% 10.60% 8.10% 9.58%	9.27% 9.27% 9.27% 9.27% 9.27% 9.27% 9.27% 9.27%	6.75% 6.49% 6.82% 9.07% 6.35% 8.20% 6.82% 7.96%	8.91% 8.91% 8.91% 8.91% 8.91% 8.91% 8.91% 8.91%	7.80% * 6.65% 7.31% * 6.76% 7.84%	9.11% * 9.11% 9.11% * 9.11% * 9.11% 9.11% 9.11%	8.82% * 8.05% 7.79% * 7.20% 7.76%	9.18% * 9.18% 9.18% * 9.18% 9.18%
Argon SA Absolute Return Coronation Absolute Domestic Matrix Global Absolute CPI+4%	4.83% 4.69% 3.50% 3.78% 4.72% 2.89%	5.28% 5.06% 4.56% 4.52% 5.06% 3.00%	6.34% 6.18% 6.09% 4.73% 5.63% 6.67% 0.65%	8.99% 8.89% 9.94% 8.13% 8.99% 10.22% 3.39%	11.63% 11.63% 11.63% 11.63% 11.63% 11.63% 11.63%	7.96% 7.75% 9.97% 11.03% 8.37% 10.60% 8.10%	9.27% 9.27% 9.27% 9.27% 9.27% 9.27% 9.27% 9.27%	6.75% 6.49% 6.82% 9.07% 6.35% 8.20% 6.82%	8.91% 8.91% 8.91% 8.91% 8.91% 8.91% 8.91%	7.80% * 6.65% 7.31% * 6.76% 7.84% 7.04% 8.01%	9.11% * 9.11% 9.11% * 9.11% 9.11% 9.11% 9.11%	8.82% * 8.05% 7.79% * 7.20% 7.76% 8.83% 9.13%	9.18% * 9.18% 9.18% * 9.18% 9.18% 9.18%
Argon SA Absolute Return Coronation Absolute Dornestic Matrix Global Absolute CPI+4% Mergence CPI + 4% Fund Momentum Investments Absolute Strategies Old Mutual Multi-Managers Defensive Balanced Fund OMIG Stable Growth Fund Sasfin Absolute Fund	4.83% 4.69% 3.50% 3.78% 4.72% 2.89% 2.02% 1.82%	5.28% 5.06% 4.56% 4.52% 5.06% 3.00% 3.14% 3.07%	6.34% 6.18% 6.09% 4.73% 5.63% 6.67% 0.65% 4.01% 3.43%	8.99% 8.89% 9.94% 8.13% 8.99% 10.22% 3.39% 7.23% 6.74% 5.44%	11.63% 11.63% 11.63% 11.63% 11.63% 11.63% 11.63% 11.63% 11.63% 11.63%	7.96% 7.75% 9.97% 11.03% 8.37% 10.60% 8.10% 9.58% 9.96% 9.01%	9.27% 9.27% 9.27% 9.27% 9.27% 9.27% 9.27% 9.27% 9.27%	6.75% 6.49% 6.82% 6.35% 8.20% 6.35% 6.82% 7.96% 8.64%	8.91% 8.91% 8.91% 8.91% 8.91% 8.91% 8.91% 8.91%	7.80% * 6.65% 7.31% * 6.76% 7.84% 7.04% 8.01% *	9.11% * 9.11% 9.11% * 9.11% 9.11% 9.11% 9.11% *	8.82% * 8.05% 7.79% * 7.20% 7.76% 8.83% 9.13% *	9.18% * 9.18% 9.18% * 9.18% 9.18% 9.18% 9.18% *
Argon SA Absolute Return Coronation Absolute Dornestic Matrix Global Absolute CPI+4% Mergence CPI + 4% Fund Momentum Investments Absolute Strategies Old Mutual Multi-Managers Defensive Balanced Fund OMIG Stable Growth Fund Sasfin Absolute Fund Sentio Absolute Fund	4 83% 4.69% 3.50% 3.78% 4.72% 2.89% 2.02% 1.82% 3.80%	5.28% 5.06% 4.56% 4.52% 3.00% 3.14% 3.07% 3.17%	6.34% 6.18% 6.09% 4.73% 5.63% 6.67% 0.65% 4.01% 3.43% 2.22%	8.99% 8.89% 9.94% 8.13% 8.99% 10.22% 10.22% 10.22% 10.22% 5.44% 5.44%	11.63% 11.63% 11.63% 11.63% 11.63% 11.63% 11.63% 11.63%	7.96% 7.75% 9.97% 11.03% 8.37% 10.60% 8.10% 9.58% 9.96% 9.01%	9.27% 9.27% 9.27% 9.27% 9.27% 9.27% 9.27% 9.27% 9.27%	6.75% 6.49% 6.82% 9.07% 6.35% 8.20% 6.82% 7.96% 8.64% 6.22%	8.91% 8.91% 8.91% 8.91% 8.91% 8.91% 8.91% 8.91%	7.80% • 6.65% 7.31% • 6.76% 7.84% 7.04% 8.01% • 4.75%	9.11% * 9.11% 9.11% * 9.11% 9.11% 9.11% 9.11% *	8.82% * 8.05% 7.79% * 7.20% 7.76% 8.83% 9.13% * *	9.18% * 9.18% 9.18% * 9.18% 9.18% 9.18% 9.18% *
Argon SA Absolute Return Coronation Absolute Dornestic Matrix Global Absolute CPI+4% Mergence CPI + 4% Fund Momentum Investments Absolute Strategies Old Mutual Multi-Managers Defensive Balanced Fund OMIG Stable Growth Fund Sasfin Absolute Fund	4.83% 4.69% 3.50% 3.78% 4.72% 2.89% 2.02% 1.82%	5.28% 5.06% 4.56% 4.52% 5.06% 3.00% 3.14% 3.07%	6.34% 6.18% 6.09% 4.73% 5.63% 6.67% 0.65% 4.01% 3.43%	8.99% 8.89% 9.94% 8.13% 8.99% 10.22% 3.39% 7.23% 6.74% 5.44%	11.63% 11.63% 11.63% 11.63% 11.63% 11.63% 11.63% 11.63% 11.63% 11.63%	7.96% 7.75% 9.97% 11.03% 8.37% 10.60% 8.10% 9.58% 9.96% 9.01%	9.27% 9.27% 9.27% 9.27% 9.27% 9.27% 9.27% 9.27% 9.27%	6.75% 6.49% 6.82% 6.35% 8.20% 6.35% 6.82% 7.96% 8.64%	8.91% 8.91% 8.91% 8.91% 8.91% 8.91% 8.91% 8.91%	7.80% * 6.65% 7.31% * 6.76% 7.84% 7.04% 8.01% *	9.11% * 9.11% 9.11% * 9.11% 9.11% 9.11% 9.11% *	8.82% * 8.05% 7.79% * 7.20% 7.76% 8.83% 9.13% *	9.18% * 9.18% 9.18% * 9.18% 9.18% 9.18% 9.18% *

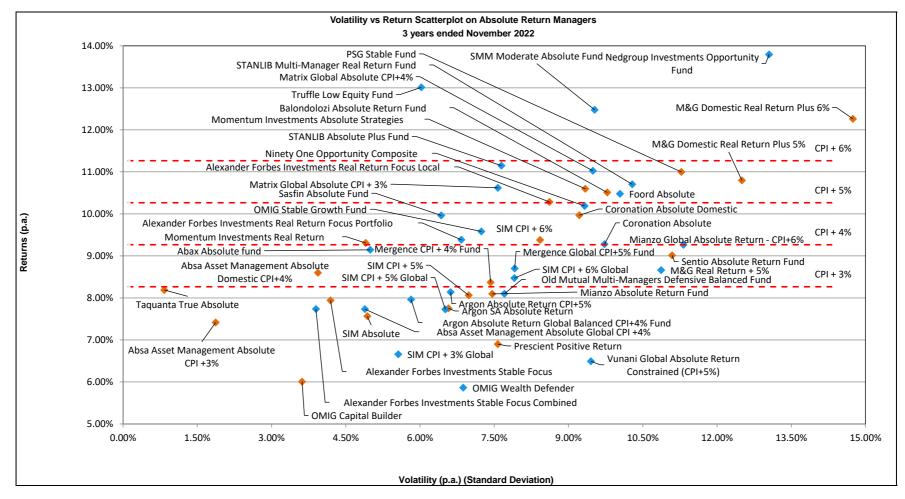
			INVE	STMENT DATA	TO THE END OF	NOVEMBER 20)22						
				PER	FORMANCE DAT	A							
			Year to Date			3 Ye	ears (p.a.)	5 Ye	ars (p.a.)		ars (p.a.)	10 Ye	ears (p.a.)
	Portfolio	Portfolio	Portfolio	Portfolio		Portfolio		Portfolio	Benchmark	Portfolio	Benchmark	Portfolio	Benchmark
				HE	ADLINE CPI + 5%								
Argon Absolute Return CPI+5%	3.99%	5.54%	4.87%	8.09%	12.63%	8.14%	10.27%	6.56%	9.91%	*	*	*	*
Coronation Absolute	3.02%	3.77%	1.08%	3.53%	12.63%	9.28%	10.27%	7.18%	9.91%	7.71%	10.11%	9.20%	10.18%
Foord Absolute	4.93%	4.48%	4.48%	6.95%	12.63%	10.48%	10.27%	6.67%	9.91%	6.53%	10.11%	9.13%	10.18%
M&G Domestic Real Return Plus 5%	5.57%	5.38%	6.70%	11.07%	12.63%	10.80%	10.27%	7.30%	9.91%	7.22%	10.11%	*	*
M&G Real Return + 5%	3.69%	4.44%	4.24%	8.02%	12.63%	8.66%	10.27%	6.05%	9.91%	6.36%	10.11%	8.72%	10.18%
Mergence Global CPI+5% Fund	3.44%	4.61%	4.38%	7.64%	12.63%	8.70%	10.27%	6.91%	9.91%	7.66%	10.11%	8.58%	10.18%
Nedgroup Investments Opportunity Fund	4.00%	4.52%	11.55%	17.77%	12.63%	13.79%	10.27%	9.40%	9.91%	9.51%	10.11%	11.24%	10.18%
OMIG Wealth Defender	1.39%	1.49%	-3.22%	0.07%	12.63%	5.87%	10.27%	4.73%	9.91%	5.75%	10.11%	7.86%	10.18%
SIM CPI + 5%	3.98%	4.71%	6.24%	8.39%	12.63%	8.06%	10.27%	7.05%	9.91%	7.83%	10.11%	8.60%	10.18%
SIM CPI + 5% Global	2.89%	3.94%	3.20%	5.57%	12.63%	7.73%	10.27%	7.26%	9.91%	7.75%	10.11%	9.25%	10.18%
			1					1					
SMM Moderate Absolute Fund	2.43%	3.09%	3.81%	7.50%	12.63%	12.48%	10.27%	10.45%	9.91%	9.28%	10.11%	10.73%	10.18%
STANLIB Absolute Plus Fund	4.64%	4.79%	8.40%	11.43%	12.63%	11.15%	10.27%	8.53%	9.91%	8.48%	10.11%	9.61%	10.18%
STANLIB Multi-Manager Real Return Fund	3.44%	4.32%	1.37%	4.62%	12.63%	10.70%	10.27%	8.41%	9.91%	8.26%	10.11%	9.05%	10.18%
			1					1					
				HE	ADLINE CPI + 6%								
M&G Domestic Real Return Plus 6%	6.66%	7.27%	8.05%	12.62%	13.63%	12.26%	11.27%	7.69%	10.91%	7.86%	11.11%	9.30%	11.18%
Mianzo Global Absolute Return - CPI+6%	3.89%	4.50%	4.00%	6.44%	13.63%	9.26%	11.27%	8.01%	10.91%	*	*	*	*
Ninety One Opportunity Composite	2.73%	3.37%	-0.97%	2.62%	13.63%	10.19%	11.27%	8.33%	10.91%	8.00%	11.11%	9.72%	11.18%
SIM CPI + 6%	5.33%	6.22%	6.95%	9.62%	13.63%	9.38%	11.27%	7.30%	10.91%	8.10%	11.11%	9.06%	11.18%
SIM CPI + 6% Global	3.78%	4.95%	3.34%	6.04%	13.63%	8.47%	11.27%	7.24%	10.91%	*	*	*	*
				MA	RKET STATISTIC	s							
Consumer Price Inflation (Headline CPI) [I-Net code: AECPI]	0.38%	0.66%	7.10%	7.63%		5.27%		4.91%		5.11%		5.18%	
STEFI	0.51%	1.49%	4.63%	4.98%		4.81%		5.79%		6.26%		6.13%	
Number of Participants	18	18	18	18		18		18		15		14	

				INVE	ESTMENT DATA	TO THE END OI	FNOVEMBER	2022							
			1										5 Years		
	1 Year Return (p.a.)		% positive months		Maximum drawdown	3 Year Return (p.a.)		% positive months		Maximum drawdown	5 Year Return (p.a.)		% positive months		Maximum drawdown
					н	EADLINE CPI + 3									
Absa Asset Management Absolute CPI +3%	6.29%	2.06%	83.33%	-0.61%	-0.61%	7.42%	1.87%	91.67%	-1.14%	-1.14%	8.75%	1.59%	95.00%	-1.14%	-1.14%
Alexander Forbes Investments Stable Focus	7.51%	4.00%	75.00%	-1.63%	-1.63%	7.94%	4.19%	80.56%	-3.83%	-4.64%	7.52%	3.43%	85.00%	-3.83%	-4.64%
Alexander Forbes Investments Stable Focus Combined	5.10%	4.12%	58.33%	-1.61%	-1.61%	7.73%	3.90%	72.22%	-2.49%	-2.84%	7.43%	3.47%	75.00%	-2.49%	-2.84%
Balondolozi Absolute Return Fund	10.28%	10.83%	58.33%	-4.24%	-6.29%	10.51%	9.78%	69.44%	-7.35%	-10.00%	9.26%	8.08%	68.33%	-7.35%	-10.00%
Matrix Global Absolute CPI + 3%	8.08%	6.32%	66.67%	-2.54%	-2.54%	10.62%	7.57%	77.78%	-5.58%	-7.75%	9.27%	6.32%	73.33%	-5.58%	-7.75%
Mianzo Absolute Return Fund	7.83%	4.53%	75.00%	-1.87%	-2.35%	8.10%	7.46%	75.00%	-7.74%	-10.82%	6.56%	6.73%	73.33%	-7.74%	-10.82%
Momentum Investments Real Return	9.74%	4.22%	75.00%	-1.77%	-1.77%	9.31%	4.90%	80.56%	-5.19%	-5.99%	8.78%	4.05%	81.67%	-5.19%	-5.99%
OMIG Capital Builder	1.85%	4.56%	50.00%	-2.49%	-3.15%	6.01%	3.62%	69.44%	-2.49%	-3.15%	5.05%	3.32%	63.33%	-2.49%	-3.15%
Prescient Positive Return	5.95%	8.36%	66.67%	-4.84%	-5.87%	6.90%	7.57%	69.44%	-6.50%	-9.48%	7.01%	6.36%	66.67%	-6.50%	-9.48%
PSG Stable Fund	11.98%	7.35%	83.33%	-3.57%	-3.57%	11.00%	11.28%	77.78%	-12.15%	-15.46%	8.29%	9.11%	71.67%	-12.15%	-15.46%
SIM Absolute	7.13%	4.30%	75.00%	-1.85%	-1.85%	7.56%	4.93%	83.33%	-5.22%	-6.24%	7.28%	3.99%	83.33%	-5.22%	-6.24%
SIM CPI + 3% Global	6.01%	4.90%	75.00%	-1.99%	-1.99%	6.66%	5.56%	77.78%	-5.82%	-6.73%	6.77%	4.78%	73.33%	-5.82%	-6.73%
SMM Cautious Absolute Fund	6.05%	5.96%	66.67%	-2.25%	-2.25%	*	*	*	*	*	*	*	*	*	*
Taguanta True Absolute	8.09%	0.35%	100.00%	0.48%	0.00%	8.19%	0.83%	97.22%	-0.60%	-0.60%	9.75%	0.88%	98.33%	-0.60%	-0.60%
Truffle Low Equity Fund	15.95%	6.02%	75.00%	-2.27%	-2.27%	13.01%	6.03%	72.22%	-2.43%	-3.44%	11.60%	5.89%	73.33%	-3.41%	-3.44%
					н	EADLINE CPI + 4	%								
Abax Absolute fund	8.26%	5.34%	66.67%	-1.94%	-1.94%	9.14%	4.99%	75.00%	-3.20%	-3.85%	8.67%	4.73%	75.00%	-3.20%	-3.85%
Absa Asset Management Absolute Domestic CPI+4%	8.33%	3.39%	75.00%	-1.23%	-1.23%	8.60%	3.94%	86.11%	-3.67%	-4.77%	8.14%	3.25%	86.67%	-3.67%	-4.77%
Absa Asset Management Absolute Global CPI +4%	6.50%	3.80%	83.33%	-1.92%	-1.92%	7.73%	4.89%	86.11%	-4.87%	-6.27%	6.95%	4.13%	80.00%	-4.87%	-6.27%
Alexander Forbes Investments Real Return Focus Local	10.89%	7.42%	66.67%	-3.13%	-3.27%	10.28%	8.62%	72.22%	-8.93%	-12.04%	8.05%	7.07%	68.33%	-8.93%	-12.04%
Alexander Forbes Investments Real Return Focus Portfolio	7.14%	6.49%	66.67%	-2.77%	-2.77%	9.38%	6.83%	77.78%	-5.97%	-7.84%	7.81%	5.90%	70.00%	-5.97%	-7.84%
Argon Absolute Return Global Balanced CPI+4% Fund	8.99%	5.84%	58.33%	-2.19%	-2.21%	7.96%	5.82%	69.44%	-4.78%	-7.12%	6.75%	5.35%	65.00%	-4.78%	-7.12%
Argon Absolute Return Global Balanced CP1+4% Fund	8.89%	<u>5.84%</u> 6.84%	58.33%	-2.19%	-2.21%	7.96%	5.82% 6.57%	66.67%	-4.78%	-7.12%	6.49%	5.81%	63.33%	-4.78%	-7.12%
Coronation Absolute Domestic	9.94%	8.74%	66.67%	-2.59%	-2.88%	9.97%	9.22%	72.22%	-5.70%	-8.67%	6.82%	7.73%	66.67%	-5.70%	-8.67%
Matrix Global Absolute CPI+4%	9.94%	7.53%	58.33%	-4.19%	-4.83%	9.97%	9.22%	69.44%	-7.33%	-12.09%	9.07%	8.05%	68.33%	-7.93%	-12.09%
Matrix Global Absolute CPI+4% Mergence CPI + 4% Fund	8.13%	6.51%	58.33%	-3.42%	-3.42%	8.37%	9.49%	66.67%	-7.33%	-10.61%	9.07%	6.43%	60.00%	-7.33%	-9.75%
	0.9976	0.5178	30.3378	-2.0378	-2.37 /8	0.37 /6	7.4378	00.07 %	-0.30 %	-9.7578	0.3378	0.4378	00.0078	-0.9078	-3.1378
Momentum Investments Absolute Strategies	10.22%	8.01%	66.67%	-3.50%	-4.08%	10.60%	9.34%	72.22%	-9.14%	-12.67%	8.20%	7.74%	68.33%	-9.14%	-12.67%
Old Mutual Multi-Managers Defensive Balanced Fund	3.39%	8.02%	58.33%	-3.46%	-5.67%	8.10%	7.70%	72.22%	-6.29%	-7.98%	6.82%	7.00%	63.33%	-6.29%	-7.98%
OMIG Stable Growth Fund	7.23%	5.61%	66.67%	-2.81%	-2.81%	9.58%	7.24%	77.78%	-6.83%	-9.09%	7.96%	5.99%	75.00%	-6.83%	-9.09%
Sasfin Absolute Fund	6.74%	5.74%	75.00%	-3.04%	-3.04%	9.96%	6.43%	80.56%	-6.18%	-7.78%	8.64%	5.24%	78.33%	-6.18%	-7.78%
Sentio Absolute Return Fund	5.44%	8.25%	66.67%	-4.29%	-6.54%	9.01%	11.09%	66.67%	-10.85%	-15.04%	6.22%	9.50%	63.33%	-10.85%	-15.60%
				I	MA	RKET STATISTIC	cs	 	·					I	
Consumer Price Inflation (Headline CPI) [I-Net code: AECPI]	7.63%	1.44%				5.27%	1.52%				4.91%	1.35%			
STEFI	4.98%	0.23%				4.81%	0.32%				5.79%	0.42%			

				INV	ESTMENT DAT	A TO THE END O	OF NOVEMBER	2022							
	1 Year Return (p.a.)		% positive months		Maximum drawdown	3 Year Return (p.a.)		% positive months		Maximum drawdown	5 Year Return (p.a.)		% positive months		Maximum drawdown
					ŀ	HEADLINE CPI +	5%								
Argon Absolute Return CPI+5%	8.09%	7.35%	50.00%	-2.88%	-3.35%	8.14%	6.62%	66.67%	-3.73%	-6.96%	6.56%	6.45%	61.67%	-3.73%	-6.96%
Coronation Absolute	3.53%	9.12%	58.33%	-4.04%	-6.25%	9.28%	9.73%	72.22%	-8.15%	-11.49%	7.18%	8.42%	68.33%	-8.15%	-11.49%
Foord Absolute	6.95%	7.29%	58.33%	-2.44%	-2.76%	10.48%	10.04%	63.89%	-3.75%	-6.94%	6.67%	10.18%	60.00%	-4.70%	-11.71%
M&G Domestic Real Return Plus 5%	11.07%	9.67%	66.67%	-4.17%	-5.20%	10.80%	12.50%	69.44%	-13.64%	-18.14%	7.30%	10.44%	63.33%	-13.64%	-18.94%
M&G Real Return + 5%	8.02%	7.79%	58.33%	-3.20%	-3.20%	8.66%	10.87%	72.22%	-12.34%	-15.51%	6.05%	9.19%	66.67%	-12.34%	-15.51%
Mergence Global CPI+5% Fund	7.64%	7.37%	58.33%	-3.18%	-3.53%	8.70%	7.91%	72.22%	-6.07%	-9.58%	6.91%	7.13%	65.00%	-6.07%	-9.58%
Nedgroup Investments Opportunity Fund	17.77%	7.08%	75.00%	-1.51%	-1.51%	13.79%	13.05%	80.56%	-16.21%	-20.36%	9.40%	11.36%	70.00%	-16.21%	-20.36%
OMIG Wealth Defender	0.07%	6.32%	50.00%	-2.89%	-6.46%	5.87%	6.87%	69.44%	-5.87%	-9.06%	4.73%	6.35%	61.67%	-5.87%	-9.06%
SIM CPI + 5%	8.39%	6.37%	75.00%	-2.83%	-3.12%	8.06%	6.98%	80.56%	-7.32%	-9.76%	7.05%	5.77%	76.67%	-7.32%	-9.76%
SIM CPI + 5% Global	5.57%	6.84%	58.33%	-2.97%	-3.57%	7.73%	6.51%	72.22%	-5.53%	-6.92%	7.26%	5.78%	68.33%	-5.53%	-6.92%
SMM Moderate Absolute Fund	7.50%	8.35%	75.00%	-3.76%	-3.76%	12.48%	9.53%	77.78%	-8.65%	-11.09%	10.45%	8.09%	71.67%	-8.65%	-11.09%
STANLIB Absolute Plus Fund	11.43%	7.57%	66.67%	-2.34%	-2.34%	11.15%	7.64%	72.22%	-7.00%	-7.84%	8.53%	6.44%	70.00%	-7.00%	-7.84%
STANLIB Multi-Manager Real Return Fund	4.62%	9.00%	58.33%	-3.88%	-5.99%	10.70%	10.29%	72.22%	-7.78%	-11.33%	8.41%	9.03%	66.67%	-7.78%	-11.33%
						EADLINE CPI +	6%								
M&G Domestic Real Return Plus 6%	12.62%	11.43%	66.67%	-4.90%	-6.40%	12.26%	14.75%	69.44%	-15.41%	-21.43%	7.69%	12.33%	63.33%	-15.41%	-23.04%
Vianzo Global Absolute Return - CPI+6%	6.44%	7.44%	58.33%	-3.51%	-5.61%	9.26%	11.32%	69.44%	-9.42%	-13.86%	8.01%	9.71%	70.00%	-9.42%	-13.86%
Vinety One Opportunity Composite	2.62%	9.50%	41.67%	-3.52%	-7.41%	10.19%	9.32%	63.89%	-4.27%	-7.41%	8.33%	8.84%	58.33%	-4.27%	-8.69%
SIM CPI + 6%	9.62%	8.45%	75.00%	-3.88%	-4.65%	9.38%	8.43%	75.00%	-7.93%	-10.85%	7.30%	7.12%	68.33%	-7.93%	-10.85%
SIM CPI + 6% Global	6.04%	8.14%	58.33%	-3.69%	-4.64%	8.47%	7.91%	72.22%	-6.67%	-8.84%	7.24%	7.00%	66.67%	-6.67%	-8.84%
				1	M	ARKET STATIST	ICS	1	1				1	1	
Consumer Price Inflation (Headline CPI) [I-Net code: AECPI]	7.63%	1.44%				5.27%	1.52%				4.91%	1.35%			
STEFI	4.98%	0.23%				4.81%	0.32%				5.79%	0.42%			

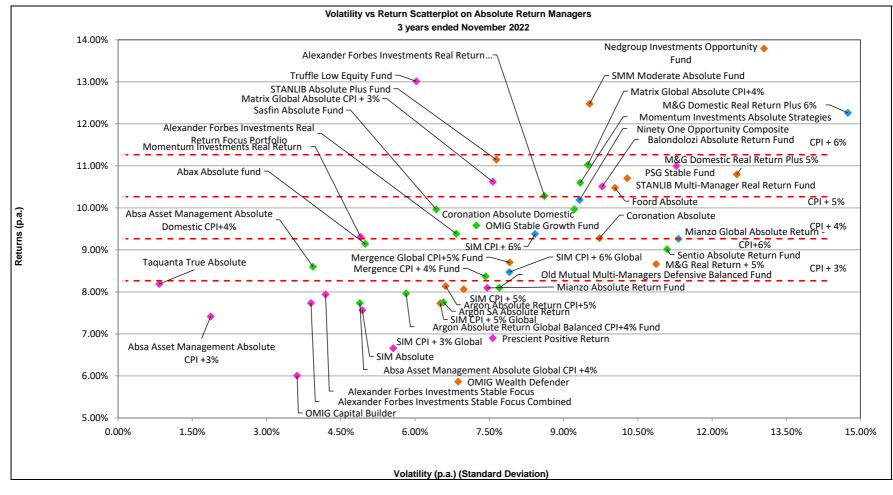
INVESTMENT DA	TA TO THE END OF NO	OVEMBER 2022	2		
			Calendar Year		
	2021	2020	2019	2018	2017
	HEADLINE CPI + 3%				
Absa Asset Management Absolute CPI +3%	8.03%	8.19%	11.52%	9.63%	10.44%
Alexander Forbes Investments Stable Focus	9.44%	7.71%	9.61%	4.07%	9.19%
Alexander Forbes Investments Stable Focus Combined	10.43%	9.16%	9.69%	5.12%	8.24%
Balondolozi Absolute Return Fund	15.25%	8.87%	12.47%	4.67%	12.47%
Matrix Global Absolute CPI + 3%	17.42%	9.05%	9.22%	5.32%	12.25%
Mianzo Absolute Return Fund	14.66%	3.10%	11.86%	-0.47%	13.20%
Momentum Investments Real Return	14.35%	5.61%	9.60%	6.37%	9.25%
OMIG Capital Builder	9.61%	8.60%	6.20%	1.84%	11.06%
Prescient Positive Return	16.99%	1.74%	11.25%	3.87%	7.91%
PSG Stable Fund	21.86%	3.15%	3.82%	2.79%	11.64%
SIM Absolute	8.90%	7.01%	9.71%	4.44%	10.53%
SIM Absolute SIM CPI + 3% Global	10.41%	5.07%	10.29%	5.20%	9.10%
SMM Cautious Absolute Fund	10.4170	*	10.2976	3.2070	9.1076
Taquanta True Absolute	8.30%	7.86%	11.81%	12.33%	12.71%
Truffle Low Equity Fund	14.32%	11.08%	14.01%	10.22%	4.97%
	11.0270	11.0070	11.0170	10.22 /0	1.01 /0
	HEADLINE CPI + 4%				
Abax Absolute fund	14.12%	7.29%	11.16%	7.58%	*
Absa Asset Management Absolute Domestic CPI+4%	11.88%	6.61%	8.79%	5.22%	9.73%
Absa Asset Management Absolute Global CPI +4%	13.70%	4.88%	7.36%	3.95%	8.20%
Alexander Forbes Investments Real Return Focus Local	18.69%	3.17%	8.22%	1.28%	11.85%
Alexander Forbes Investments Real Return Focus Portfolio	17.87%	5.49%	8.79%	3.29%	10.05%
Argon Absolute Return Global Balanced CPI+4% Fund	13.77%	2.56%	9.84%	1.09%	10.68%
Argon SA Absolute Return	12.59%	2.77%	10.18%	-0.23%	11.53%
Coronation Absolute Domestic	18.69%	4.20%	8.45%	-2.51%	10.31%
Matrix Global Absolute CPI+4%	19.85%	7.90%	9.81%	3.29%	*
Marine Global Absolute CF1+4 % Mergence CPI + 4% Fund	12.47%	5.73%	8.53%	0.12%	11.01%
	12.47%	5.73%	0.03%	0.1276	11.01%
Momentum Investments Absolute Strategies	19.39%	4.22%	8.83%	0.47%	9.84%
Old Mutual Multi-Managers Defensive Balanced Fund	17.00%	6.28%	11.90%	0.95%	8.25%
OMIG Stable Growth Fund	18.67%	5.96%	7.75%	3.67%	12.41%
Sasfin Absolute Fund	21.20%	5.13%	8.56%	5.24%	*
Sentio Absolute Return Fund	18.67%	4.76%	6.05%	-4.45%	4.94%
	MARKET STATISTICS				
Consumer Price Inflation (Headline CPI) [I-Net code: AECPI]	5.47%	3.17%	3.56%	5.18%	4.62%
, 					
STEFI	3.81%	5.39%	7.29%	7.25%	7.54%

INVESTMENT DA	TA TO THE END OF N	OVEMBER 2022	2		
			Calendar Year		
	2021	2020	2019	2018	2017
		Н	EADLINE CPI + 5	5%	
Argon Absolute Return CPI+5%	16.69%	1.71%	11.62%	-0.27%	*
Coronation Absolute	17.76%	8.68%	11.46%	-0.21%	8.93%
Foord Absolute	14.07%	12.06%	12.36%	-3.60%	7.52%
M&G Domestic Real Return Plus 5%	22.83%	1.70%	6.23%	-3.65%	13.20%
M&G Real Return + 5%	21.59%	0.45%	7.84%	-3.62%	11.86%
Mergence Global CPI+5% Fund	13.35%	7.92%	10.62%	0.22%	12.80%
Nedgroup Investments Opportunity Fund	30.82%	-1.13%	18.02%	-2.12%	4.65%
OMIG Wealth Defender	18.31%	2.67%	10.03%	-1.35%	11.43%
SIM CPI + 5%	12.03%	3.84%	10.42%	2.39%	11.43%
SIM CPI + 5% Global	14.16%	5.27%	11.32%	4.15%	9.56%
SMM Moderate Absolute Fund	23.85%	9.92%	14.20%	3.94%	7.99%
STANLIB Absolute Plus Fund	16.16%	8.03%	8.85%	1.78%	13.45%
STANLIB Multi-Manager Real Return Fund	21.36%	9.24%	11.97%	1.04%	10.35%
	HEADLINE CPI + 6%				
M&G Domestic Real Return Plus 6%	26.72%	0.94%	6.35%	-5.12%	15.75%
Mianzo Global Absolute Return - CPI+6%	16.35%	5.57%	15.22%	1.33%	10.19%
Ninety One Opportunity Composite	19.19%	12.05%	13.81%	-0.19%	10.20%
SIM CPI + 6%	14.63%	4.30%	10.67%	0.21%	12.51%
SIM CPI + 6% Global	16.30%	5.08%	11.72%	1.92%	10.58%
M	IARKET STATISTICS				
Consumer Price Inflation (Headline CPI) [I-Net code: AECPI]	5.47%	3.17%	3.56%	5.18%	4.62%
STEFI	3.81%	5.39%	7.29%	7.25%	7.54%



Domestic Mandate

Domestic and Global Mandate



CPI + 3%

CPI + 4%

CPI + 5%

CPI + 6%

EXPLANATORY NOTES

General Disclaimers :

This document has been prepared for use by clients of the Alexforbes Group. Any other third party that is not a client of the Alexforbes Group and for whose specific use this document has not been supplied, must be aware that Alexforbes Group shall not be liable for any damage, loss or liability of any nature incurred by any third party and resulting from the information contained herein.

The information contained herein is supplied on an "as is" basis and has not been compiled to meet any third party's individual requirements. It is the responsibility of any third party to satisfy himself or herself, prior to relying on this information that the content meets the third party's individual requirements.

Nothing in this document, when read in isolation and without professional advice, should be construed as solicitation, offer, advice, recommendation, or any other enticement to acquire or dispose of any financial product, advice or investment, or to engage in any financial transaction or investment. A third party should consult with an authorised financial advisor prior to making any financial decisions.

Alexforbes has taken all reasonable steps to ensure the quality and accuracy of the contents of this document and encourages all readers to report incorrect and untrue information, subject to the right of Alexforbes to determine, in its sole and absolute discretion, the contents of this document. Irrespective of the attempts by Alexforbes to ensure the correctness of this document, Alexforbes does not make any warranties or representations that the content will in all cases be true, correct or free from any errors. In particular, certain aspects of this document might rely on or be based on information supplied to Alexforbes by other persons or institutions.

FAIS Notice and Disclaimer: This information is not advice as defined and contemplated in the Financial Advisory and Intermediary Services Act, 37 of 2002, as amended. Alexforbes shall not be liable for any actions taken by any person based on the correctness of this information.

General :

Managers are ranked from highest to lowest active return. In some cases rankings may be different due to return differences disguised by the rounding.

Rankings are purely for illustrative purposes.

Performance Statistics:

Reasonable use of the survey may be made for purposes of comment and study provided that full acknowledgement is made to "Alexforbes". The rankings and statistical information have been supplied for illustrative purposes only. Performance figures are shown gross of fees. Performance should not be judged over a short period of time. Past performance is not necessarily a guide to future performance. Inflation figures lagged by one month. Characteristics updated quarterly. Median Compounded : The longer term median returns reflected are calculated by compounding the monthly median returns over the various periods. While all possible care is taken in the compilation of the survey, reliance is placed on information received from investment managers.

Statistical Definitions :

The Median is the value above or below which half the managers fall. The Upper Quartile is the value above which one quarter of the managers fall. The Lower Quartile is the value below which one quarter of the managers fall.

Risk Analysis Definitions :

"Volatility" is the annualised standard deviation of the manager's monthly returns.

"Volatility" is a measure of the variability of the manager's returns.

"Active return" is the return earned by the manager less the return on the benchmark.

"Active Return" is a measure of the value that the manager has added or detracted over the benchmark return.

"Tracking Error" is the annualised standard deviation of the monthly "Active Returns".

"Tracking Error" is a measure of the variability of the manager's returns relative to the benchmark returns.

"Information Ratio" is the "Active Return" divided by the "Tracking Error".

"Information Ratio" is a measure of the value added per unit of risk taken relative to the benchmark.

GIPS™ - Status:

C - Indication that manager is compliant but not verified

V - Indication that manager is verified

More information can be obtained from http://www.gipsstandards.org/