
Shari'ah Manager Watch™ Survey for the month ending June 2024



Alexforbes 5-times winner of the Best Investment Survey Provider award at the Africa Global Funds Awards from 2019 to 2023





	GENERAL INFORMATION		
	Benchmark Description	Portfolio Size (R m)	Admin - efficiency: Date data submitted
	INVESTMENT MANAGERS	I	_
	Balanced Mandates		
27four Shari'ah Balanced Prescient FoF	Average of South African - Multi Asset - High Equity Funds (net of fees)	501	12 July 2024
27four Shari'ah Multi-Managed Balanced Fund	27four Bespoke Shariah Benchmark	1 563	12 July 2024
27four Shari'ah Wealth Builder Fund	27four Bespoke Shariah Benchmark	662	12 July 2024
Alexander Forbes Investments Shari'ah Medium Growth	Alexander Forbes Investments Bespoke Shariah Benchmark	168	10 July 2024
Alexander Forbes Investments Shari'ah High Growth	Alexander Forbes Investments Bespoke Shariah Benchmark	1 271	10 July 2024
Camissa Islamic Balanced Fund	Mean of South African - Multi Asset - High Equity Funds	4 103	10 July 2024
Element Islamic Balanced	Average of all Shariah Balanced unit trust funds with a min track record of 1 year	117	09 July 2024
Oasis Crescent Balanced High Equity	Headline CPI + 3%	201	10 July 2024
Oasis Crescent Balanced Progressive	Headline CPI + 1%	1 226	10 July 2024
Oasis Crescent Balanced Stable	Headline Inflation	537	10 July 2024
Old Mutual Shari'ah Balanced	Old Mutual Bespoke Shariah Benchmark	5 249	11 July 2024
Sentio SCI Hikma Shari'ah Balanced	ASISA Category Average: SA - Multi Asset - High Equity	430	11 July 2024
SMM Nur Balanced Portfolio	Average of Peer group of Shariah Balanced funds	460	05 July 2024
STANLIB Multi-Manager Shari'ah Balanced	STANLIB Bespoke Shariah Benchmark	2 182	12 July 2024
	Equity Mandates - Domestic		
27four Shari'ah Active Equity	South Africa - Equity - General Category Average	779	12 July 2024
Camissa Islamic Equity Fund	Mean of South African - Equity - General Funds	2 286	10 July 2024
Element Islamic Equity	Average of all Shariah Equity funds with a min track record of 1 year	149	09 July 2024
Mazi Shari'ah Equity Fund	FTSE/JSE Shari'ah All Share Index	206	12 July 2024
Oasis Crescent Equity Fund	Average South African Shariah Equity General Portfolio	5 528	10 July 2024
Old Mutual Shari'ah Equity	Old Mutual Bespoke Shariah Benchmark	2 526	11 July 2024
Sentio SCI Hikma Shari'ah General Equity	ASISA Category Average: SA-Equity-General	395	11 July 2024
	Equity Mandates - Global		
Element Islamic Global Equity	Dow Jones Islamic Market World Index	170	09 July 2024
Old Mutual Global Islamic Equity	S&P Developed Markets Large and Mid-Cap Shariah Index	3 548	11 July 2024
Visio BCI Shari'ah Equity fund	FTSE/JSE Shari'ah All Share Index	412	10 July 2024
	TOTAL	34 668	

			BEE AND ESG DETAILS AS AT THE END OF JUNE 20)24				
			Empowerment Shareholding	We endorse/are signatories to:				
Manager	Empowerment Rating	Total empowerment Shareholding (%)	Ownership/Partner(s)	Empowerment shareholding composition as a percentage of total empowerment ownership	CRISA (Code for Responsible Investing in South Africa)	PRI (United Nations Principles for Responsible Investing)		
27four Investment Managers	Level 1	93.34%	Management and Staff	100.00%	Yes	Yes		
Alexander Forbes Investments	Level 1	51.38%	Flow-through from Alexforbes Group Holdings	100.00%	Yes	Yes		
Camissa Asset Management	Level 1	81.93%	Camissa Asset Management staff Sinayo Capital	74.00% 26.00%	Yes	Yes		
Element Investment Managers	Level 2	35.70%	Element Investment Team Lancaster Group VC Investors and Element Ops Staff	28.57% 23.25% 48.18%	Yes	Yes		
Mazi Asset Management	Level 1	98.00%	Mazi Staff	100.00%	Yes	Yes		
Oasis Group Holdings	Level 1	100.00%	Oasis Group Holdings (Pty) Ltd	100.00%	Yes	Yes		
OMIG	Level 1	54.97%	Imfundo Trust Old Mutual Limited OMIG Management	2.10% 86.30% 11.60%	Yes	Yes		
Sanlam Multi-Managers	Level 1	58.23%	Flow-through from Absa Financial Services Limited Flow-through from ARC Financial Services Investments (Pty) Ltd Flow-through from Sanlam Limited	12.50% 21.90% 65.60% 25.30%	Yes	Yes		
			RMI Investment Managers	25.30% 25.30% 30.00%				
			Sentio Staff Trust	14.30%				
Sentio Capital	Level 1	73.77%	Trougot von Czettritz	5.10%	Yes	No		
STANLIB Multi Managers	Level 2	22.90%	Liberty Group	100.00%	Yes	Yes		
Visio Fund Management	Level 1	40.75%	Empowerment Partners Royal Investment Managers and Staff	11.12% 88.88%	Yes	Yes		

					INVESTM	IENT DATA TO T	HE MONTH O	F JUNE 2024								
						PERFORM	ANCE DATA									
	Mc	onth	Q	uarter	Year	to Date	1	Year		Years p.a.)		Years o.a.)		Years p.a.)		Years p.a.)
	Portfolio	Benchmark	Portfolio	Benchmark	Portfolio	Benchmark	Portfolio	Benchmark	Portfolio	Benchmark	Portfolio	Benchmark	Portfolio	Benchmark	Portfolio	Bench
						Balanced	Mandates									
27four Shari'ah Balanced Prescient FoF	1.11%	1.83%	2.28%	3.76%	3.82%	5.46%	7.96%	10.26%	8.49%	8.99%	9.00%	8.83%	8.32%	7.72%	7.41%	6.72
27four Shari'ah Multi-Managed Balanced Fund	0.94%	0.43%	2.26%	2.57%	3.91%	4.35%	8.64%	8.38%	9.36%	9.46%	9.72%	9.80%	9.02%	8.95%	7.94%	6.42
27four Shari'ah Wealth Builder Fund	1.11%	0.45%	2.37%	2.59%	4.14%	4.54%	8.50%	8.24%	9.41%	10.04%	10.15%	10.53%	9.20%	9.52%	7.91%	6.42
Alexander Forbes Investments Shari'ah Medium Growth	0.98%	0.46%	2.87%	2.42%	3.24%	3.26%	6.69%	4.94%	8.37%	5.51%	8.77%	6.29%	*	*	*	*
Alexander Forbes Investments Shari'ah High Growth	1.07%	0.23%	2.86%	1.96%	4.16%	3.45%	8.52%	4.74%	9.89%	6.78%	10.15%	7.75%	9.33%	7.51%	*	*
Camissa Islamic Balanced Fund	-0.38%	1.83%	2.17%	3.77%	0.86%	5.47%	5.49%	10.27%	7.44%	9.02%	10.08%	8.83%	9.48%	7.79%	7.94%	6.85
Element Islamic Balanced	0.04%	0.65%	3.74%	2.13%	5.53%	3.84%	8.48%	6.46%	8.17%	7.87%	8.89%	8.49%	8.96%	7.76%	7.90%	6.60
Oasis Crescent Balanced High Equity	1.18%	0.42%	2.20%	1.97%	7.34%	3.80%	7.73%	8.20%	10.43%	9.01%	9.77%	8.04%	8.83%	7.86%	7.18%	8.02
Oasis Crescent Balanced Progressive	1.31%	0.26%	2.41%	1.48%	7.14%	2.81%	8.08%	6.20%	10.10%	7.01%	9.44%	6.04%	8.47%	5.86%	7.13%	6.02
Oasis Crescent Balanced Stable	0.43%	0.17%	1.14%	1.23%	5.26%	2.31%	7.04%	5.20%	8.70%	6.01%	8.34%	5.04%	7.86%	4.86%	7.32%	5.02
Old Mutual Shari'ah Balanced	1.09%	-0.98%	3.01%	2.43%	5.64%	2.87%	10.01%	4.12%	10.42%	6.86%	9.99%	8.07%	9.24%	8.32%	8.57%	7.23
			1												0.37%	1.23
Sentio SCI Hikma Shari'ah Balanced	2.52%	1.83%	3.78%	3.76%	6.07%	5.46%	9.45%	9.88%	7.87%	8.51%	8.12%	8.53%	8.03%	7.57%		
SMM Nur Balanced Portfolio	1.07%	1.03%	2.96%	2.93%	4.12%	5.47%	8.62%	8.61%	8.76%	8.84%	9.51%	8.40%	9.00%	7.57%	7.36%	5.97
STANLIB Multi-Manager Shari'ah Balanced	0.60%	0.72%	2.18%	2.51%	4.92%	6.16%	10.09%	9.35%	9.54%	9.60%	10.57%	10.38%	9.73%	10.56%		
						Equity Manda	tes - Domestic									
27four Shari'ah Active Equity	2.34%	1.54%	3.54%	3.86%	3.22%	5.27%	10.00%	8.87%	8.60%	8.65%	10.25%	7.51%	8.91%	6.83%	8.11%	5.41
Camissa Islamic Equity Fund	0.31%	3.25%	3.39%	7.35%	0.17%	5.47%	5.81%	9.60%	7.22%	9.46%	10.03%	8.77%	10.00%	7.51%	8.20%	5.77
Element Islamic Equity	1.06%	1.48%	5.93%	3.21%	6.99%	3.62%	12.54%	6.74%	12.05%	7.98%	12.35%	8.89%	11.52%	7.86%	7.93%	5.81
Mazi Shari'ah Equity Fund	1.41%	1.31%	8.03%	5.12%	4.55%	1.95%	2.84%	3.06%	8.77%	5.96%	11.52%	8.12%	*	*	*	*
Oasis Crescent Equity Fund	1.75%	1.47%	3.53%	4.27%	8.88%	4.05%	8.15%	9.64%	11.82%	9.93%	10.77%	10.86%	9.41%	9.94%	6.98%	7.36
Old Mutual Shari'ah Equity	1.59%	-2.13%	4.09%	3.25%	6.03%	1.44%	9.21%	0.31%	11.34%	5.93%	10.89%	8.42%	9.46%	8.82%	8.31%	6.83
Sentio SCI Hikma Shari'ah General Equity			5.28%	7.34%									9.40% 7.41%	7.32%	0.31%	0.03
Sentio SCI Fikilia Shall all General Equity	3.58%	3.29%	0.20%	7.34%	7.17%	5.33%	10.63%	9.46%	8.12%	9.05%	7.69%	8.42%	1.41%	1.32%		
						Equity Mand	lates - Global									
Element Islamic Global Equity	-2.04%	0.31%	0.76%	1.30%	6.33%	11.65%	9.87%	15.64%	13.21%	14.33%	13.62%	17.10%	11.45%	16.13%	11.49%	15.17
Old Mutual Global Islamic Equity	0.60%	0.89%	0.76%	1.11%	14.29%	14.81%	22.46%	19.26%	18.43%	17.79%	19.34%	21.25%	17.49%	19.88%	16.38%	18.09
Visio BCI Shari'ah Equity fund	0.39%	1.31%	3.70%	5.11%	8.92%	1.77%	11.46%	0.99%	10.17%	1.18%	11.12%	3.55%	9.40%	4.97%	8.16%	0.21
						IND	ICES									
FTSE/JSE All Share Index	4.08%		8.19%		5.75%		9.14%		10.96%		10.57%		10.29%		8.18%	
FTSE/JSE SWIX All Share Index	4.08%		8.19%		5.84%		9.81%		8.78%		8.05%		7.55%		6.71%	
FTSE/JSE SA Listed Property Index	5.95%		5.50%		9.55%		26.25%		11.65%		0.90%		-0.74%		3.24%	
FTSE/JSE Shariah All Share	1.31%		5.12%		1.95%		3.06%		5.96%		8.12%		9.49%		4.32%	
Headline Inflation	0.17%		1.23%		2.31%		5.20%		6.01%		5.04%		4.86%		5.02%	
Short Term Fixed Interest Rate Index	0.67%		2.06%		4.17%		8.55%		6.48%		6.06%		6.42%		6.57%	
Dow Jones Islamic Titans Index TR	2.34%		4.12%		20.31%		25.88%		20.49%		23.78%		21.65%		*	
Dow Jones Sukuk Index TR	-2.40%		-3.11%		0.49%		0.96%		7.97%		7.51%		7.60%		*	
NSE Lotus Islamic Index	-4.76%		-10.54%		-18.21%		-24.21%		-6.91%		-0.35%		-1.67%		*	
MSCI World Islamic GR	-2.00%		-3.65%		5.37%		9.23%		16.89%		16.44%		15.03%		*	

5
enchmark
6.72% 6.42% 6.42%
<u>6.42%</u>
0.42% *
*
6.85%
6.85% 6.60% 8.02%
6.02%
5.02%
7.000/
7.23% *
5.97%
*
5.41% 5.77%
5.81%
5.81% *
7.36%
0.000/
6.83% *
15.17%
18.09%
0.21%

SHARI'AH MANAGER WATCHTM SURVEY

Objective - The portfolios included in this survey represent S	Shari'ah complia	ant portfolios wi	th various benc	hmarks. No car	ve-outs are ref	ected.												
					EFFEC	CTIVE ASSE	T ALLOCATI	ON AT THE	END OF JUN	E 2024								
	Domestic Equities	SA Income	Domestic Murabahah Contracts	Domestic Sukuk	Domestic Property (Listed)	Domestic Cash	Commodities	Domestic Other	Total Domestic Assets	Int. Equities	Int. Sukuk	Int. Cash	Int. Real Estate	Int. Other	Int. Income	Africa	Total International	1
							Balanced	Mandates										
27four Shari'ah Balanced Prescient FoF*	39.66%	20.70%	3.53%	0.00%	0.00%	2.26%	0.00%	0.00%	66.15%	29.82%	3.22%	0.81%	0.00%	0.00%	0.00%	0.00%	33.85%	\Box
27four Shari'ah Multi-Managed Balanced Fund*	32.74%	0.00%	24.98%	4.49%	0.00%	2.11%	4.91%	0.00%	69.23%	25.76%	4.97%	0.04%	0.00%	0.00%	0.00%	0.00%	30.77%	
27four Shari'ah Wealth Builder Fund*	37.63%	0.00%	15.61%	4.73%	0.00%	1.60%	5.52%	0.00%	65.09%	30.68%	3.36%	0.87%	0.00%	0.00%	0.00%	0.00%	34.91%	
Alexander Forbes Investments Shari'ah Medium Growth	36.96%	0.00%	0.00%	20.71%	4.77%	14.88%	0.00%	0.00%	77.32%	13.09%	8.26%	1.26%	0.07%	0.00%	0.00%	0.00%	22.68%	
Alexander Forbes Investments Shari'ah High Growth	45.86%	0.00%	0.00%	5.62%	6.22%	4.83%	0.00%	0.00%	62.53%	27.04%	8.54%	1.75%	0.14%	0.00%	0.00%	0.00%	37.47%	_
Camissa Islamic Balanced Fund	34.45%	0.00%	0.00%	0.00%	0.03%	34.84%	0.00%	0.00%	69.33%	0.00%	0.00%	0.00%	0.00%	30.67%	0.00%	0.00%	30.67%	+
Element Islamic Balanced	30.23%	0.00%	0.00%	0.00%	0.44%	32.55%	2.10%	0.00%	65.32%	33.04%	0.00%	1.64%	0.00%	0.00%	0.00%	0.00%	34.68%	
Oasis Crescent Balanced High Equity**	35.03%	0.00%	7.38%	0.00%	10.88%	2.67%	0.00%	0.00%	55.96%	32.76%	6.33%	3.47%	0.97%	0.00%	0.00%	0.51%	44.04%	
Oasis Crescent Balanced Progressive**	35.22%	0.00%	8.97%	0.00%	11.53%	2.40%	0.00%	0.00%	58.13%	27.23%	6.20%	3.10%	4.83%	0.00%	0.00%	0.52%	41.87%	
Oasis Crescent Balanced Stable**	20.38%	0.00%	22.84%	0.00%	10.50%	3.92%	0.00%	0.00%	57.63%	20.67%	11.47%	6.67%	3.27%	0.00%	0.00%	0.29%	42.37%	
Old Mutual Shari'ah Balanced	35.65%	0.00%	0.00%	24.80%	0.37%	14.54%	0.00%	0.00%	75.37%	23.55%	0.00%	1.08%	0.00%	0.00%	0.00%	0.00%	24.63%	+
Sentio SCI Hikma Shari'ah Balanced	37.88%	0.00%	0.00%	20.87%	0.00%	11.39%	0.00%	0.00%	70.14%	21.51%	5.39%	1.71%	1.26%	0.00%	0.00%	0.00%	29.86%	\top
SMM Nur Balanced Portfolio	35.10%	24.50%	0.00%	0.00%	0.40%	14.10%	0.00%	0.00%	74.10%	24.20%	0.00%	0.40%	0.40%	0.00%	0.90%	0.00%	25.90%	
STANLIB Multi-Manager Shari'ah Balanced	55.09%	0.00%	0.00%	5.43%	1.37%	28.00%	0.00%	4.09%	93.98%	5.44%	0.00%	0.17%	0.00%	0.41%	0.00%	0.00%	6.02%	

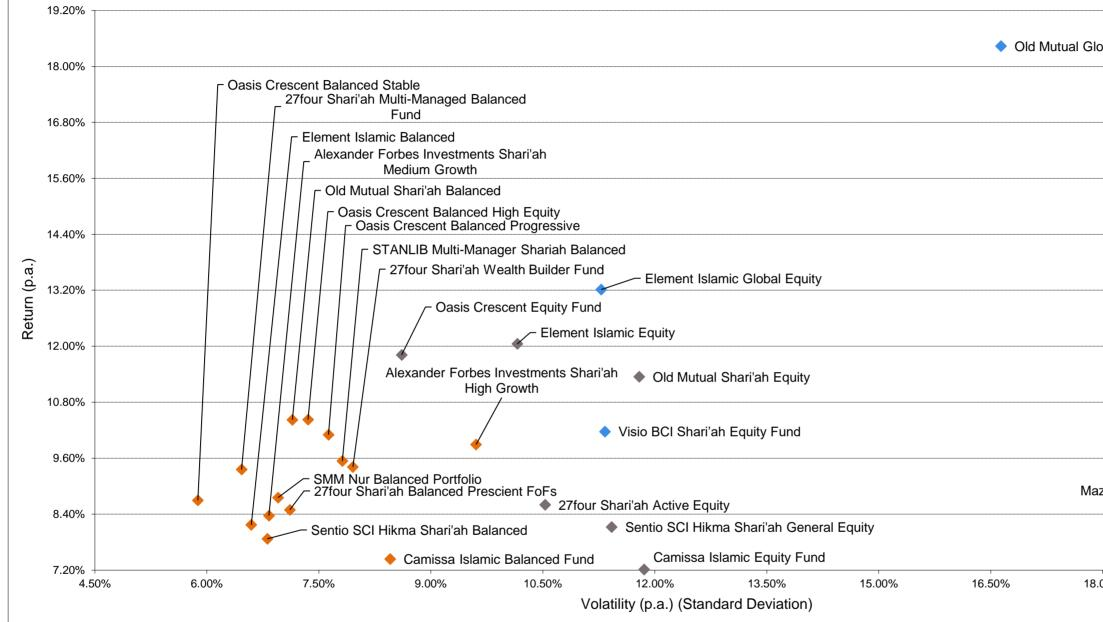
* AA lagged by a quarter.

** International Murabahahs included in Int Cash.

_	
	Total Assets
	100.00%
	100.00%
	100.00%
	100.00%
	100.00%
	100.00%
	100.00%
	100.00%
	100.00%
	100.00%
	100.00%
	100.00%
	100.00%
	100.00%

					INVESTI		TA TO THE E	END OF JUNE 2	2024									
							SK VS RETU											
			Calculat	ted on 3 ye	ar performa							Calculated	d on 5 yea	ar performan	ce returns	5		
	3 Year Return (p.a.)	Rank	Volatility (Risk)	Rank	Active Return	Rank	Tracking Error	Information Ratio	Rank	5 Year Return (p.a.)	Rank	Volatility (Risk)	Rank	Active Return	Rank	Tracking Error	Information Ratio	Rank
						Bal	anced Mand	ates										
27four Shari'ah Balanced Prescient FoF	8.49%	10	7.11%	7	-0.50%	11	3.06%	-0.16	12	9.00%	10	8.20%	7	0.17%	11	3.25%	0.05	10
27four Shari'ah Multi-Managed Balanced Fund	9.36%	7	6.46%	2	-0.10%	10	1.70%	-0.06	10	9.72%	7	7.53%	3	-0.08%	12	3.93%	-0.02	12
27four Shari'ah Wealth Builder Fund	9.41%	6	7.96%	12	-0.63%	12	2.16%	-0.29	13	10.15%	2	9.31%	11	-0.38%	13	5.03%	-0.08	13
Alexander Forbes Investments Shari'ah Medium Growth	8.37%	11	6.83%	5	2.86%	4	2.38%	1.20	1	8.77%	12	8.54%	9	2.48%	3	2.67%	0.93	1
Alexander Forbes Investments Shari'ah High Growth	9.89%	4	9.61%	14	3.11%	2	3.25%	0.96	2	10.15%	3	11.60%	14	2.40%	4	3.63%	0.66	2
		· ·					0.2070											
Camissa Islamic Balanced Fund	7.44%	14	8.46%	13	-1.58%	14	4.51%	-0.35	14	10.08%	4	10.25%	13	1.25%	7	4.29%	0.29	7
Element Islamic Balanced	8.17%	12	6.59%	3	0.30%	7	3.68%	0.08	7	8.89%	11	7.12%	2	0.40%	9	3.85%	0.10	9
Oasis Crescent Balanced High Equity	10.43%	1	7.35%	9	1.42%	6	7.49%	0.17	6	9.77%	6	7.95%	4	1.73%	6	8.07%	0.20	8
Oasis Crescent Balanced Progressive	10.10%	3	7.63%	10	3.09%	3	7.75%	0.39	5	9.44%	9	8.14%	6	3.40%	1	8.26%	0.41	6
Oasis Crescent Balanced Stable	8.70%	9	5.88%	1	2.69%	5	5.98%	0.45	4	8.34%	13	6.04%	1	3.30%	2	6.14%	0.54	4
Old Mutual Shari'ah Balanced	10.42%	2	7.15%	8	3.56%	4	4.38%	0.81	3	9.99%	F	8.12%	F	1.92%	5	4.26%	0.45	F
Sentio SCI Hikma Shari'ah Balanced	7.87%	<u> </u>	6.81%	<u> </u>	-0.63%	13	4.38%	-0.15	<u> </u>	8.12%	<u>5</u> 14	8.42%	<u>5</u> 8	-0.41%	5 14	4.26%	-0.09	5 14
SMM Nur Balanced Portfolio	8.76%	8	6.95%	6	-0.03%	9	4.33%	-0.15	9	9.51%	8	8.61%	<u> </u>	1.11%	8	1.82%	0.61	3
STANLIB Multi-Manager Shari'ah Balanced	9.54%	5	7.81%	11	-0.06%	8	3.96%	-0.02	8	10.57%	<u> </u>	9.52%	10	0.19%	10	4.29%	0.04	11
	0.0470		7.0170	11	0.0070	0	0.0070	0.02	0	10.0770	1	0.0270	12	0.1070	10	4.2370	0.04	
			Lower volatility	v = hiaher								Lower volatility	= hiaher					
				ranking	-													
			rankin	5		Eauity I	Mandates - D	omestic					,	<u> </u>		<u> </u>		
27four Shari'ah Active Equity	8.60%	5	10.53%	3	-0.05%	5	2.98%	-0.02	5	10.25%	5	13.15%	3	2.73%	3	4.46%	0.61	2
Camissa Islamic Equity Fund	7.22%	7	11.86%	6	-2.25%	7	6.49%	-0.35	7	10.03%	6	14.18%	5	1.25%	5	6.04%	0.21	5
Element Islamic Equity	12.05%	1	10.16%	2	4.07%	2	5.06%	0.80	1	12.35%	1	11.11%	2	3.47%	1	5.22%	0.66	1
Mazi Shari'ah Equity Fund	8.77%	4	19.90%	7	2.81%	3	6.42%	0.44	3	11.52%	2	22.94%	7	3.40%	2	6.24%	0.54	3
Oasis Crescent Equity Fund	11.82%	2	8.61%	1	1.88%	4	6.33%	0.30	4	10.77%	4	9.60%	1	-0.09%	6	7.41%	-0.01	6
Old Mutual Shari'ah Equity	11.34%	3	11.79%	5	5.42%	1	7.93%	0.68	2	10.89%	3	14.03%	4	2.47%	4	8.22%	0.30	4
Sentio SCI Hikma Shari'ah General Equity	8.12%	6	11.42%	4	-0.93%	6	5.91%	-0.16	6	7.69%	7	14.21%	6	-0.73%	7	5.32%	-0.14	7
						Equity	Mondates											
	40.040/	0	11.000/	4	4.440/		Mandates -		0	40.000/	0	44.00%		0.400/	0	40.040/	0.00	0
Element Islamic Global Equity	13.21%	2	11.28%	1	-1.11%	3	11.86%	-0.09	3	13.62%	2	11.93%	1	-3.48%	3	10.81%	-0.32	3
Old Mutual Global Islamic Equity Visio BCI Shari'ah Equity fund	<u> </u>	1 3	<u> 16.64%</u> 11.33%	3	0.64% 8.99%	2	5.23% 13.98%	0.12	2	<u> 19.34%</u> 11.12%	3	16.05% 14.19%	3	-1.91% 7.58%	2	6.11% 13.25%	-0.31 0.57	2
	10.1770		11.5576	۷	0.9970	1	15.90 %	0.04		11.12/0	5	14.1370	۷.	7.5076	1	15.2576	0.07	
			Lower volatility	v = hiaher								Lower volatility	= hiaher					
			rankin	-								ranking	-					
				5			INDICES						,					
FTSE/JSE All Share Index	10.96%		15.19%							10.57%		16.91%						
FTSE/JSE SWIX All Share Index	8.78%		13.85%							8.05%		16.23%						
FTSE/JSE SA Listed Property Index	11.65%		17.43%							0.90%		27.28%						
FTSE/JSE Shariah All Share	5.96%		20.26%							8.12%		22.60%						
Headline Inflation	6.01%		1.33%							5.04%		1.39%						
Short Term Fixed Interest Rate Index	6.48%		0.52%							6.06%		0.50%						
Dow Jones Islamic Titans Index TR	20.49%		18.82%							23.78%		18.02%						
Dow Jones Sukuk Index TR	7.97%		12.16%							7.51%		13.33%						
NSE Lotus Islamic Index	-6.91%		47.24%							-0.35%		40.41%						
MSCI World Islamic GR	16.89%		15.90%							16.44%		15.36%						

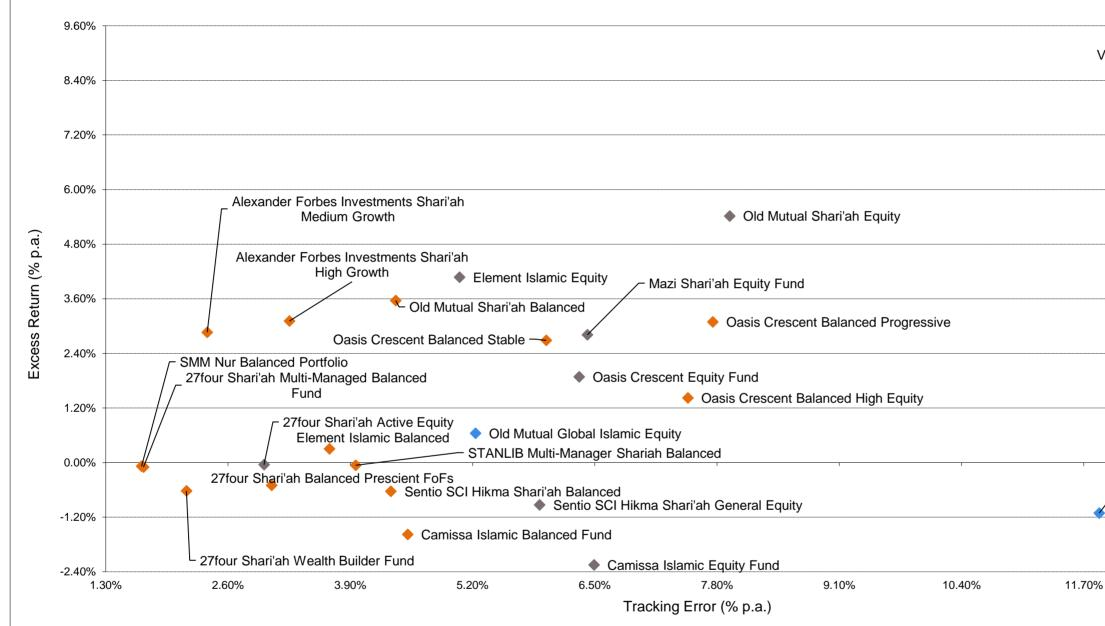
Risk vs Return Scatterplot on Shari'ah Compliant Portfolios - Balanced and Equity mandates 3 Years ended 30 June 2024



- Balanced Mandates
- Equity Mandates Domestic
- Equity Mandates Global

obal Islamic	Equity	
izi Shari'ah I	Equity Fund 🔶	
.00%	19.50%	21.00%

Excess Return vs Tracking Error Scatterplot - Shariah Compliant Portfolios - Balanced and Equity mandates 3 Years ended 30 June 2024



- Balanced Mandates
- Equity Mandates Domestic
- Equity Mandates Global

∕isio BCI Shari'ah Equity Fund →	•
- Element Islamic Global Equity	
5 13.00%	14.30%

	INV	ESTABLE PERFO	ORMANCE DATA AN	IALYSIS TO THE E	ND OF JUNE 2024	4		
	Return - Month	Return - Quarter	Return - Year to Date	Return - 1 Year	Return - 3 Years (p.a.)	Return - 5 Years (p.a.)	Return - 7 Years (p.a.)	Return - 10 Years (p.a.)
				Balanced Mandate	S			
Highest	2.52%	3.78%	7.34%	10.09%	10.43%	10.57%	9.73%	8.57%
Upper Quartile	1.11%	2.93%	5.61%	8.63%	9.81%	10.06%	9.24%	7.93%
Median	1.07%	2.39%	4.54%	8.49%	9.06%	9.61%	9.00%	7.66%
Average	0.93%	2.59%	4.72%	8.24%	9.07%	9.46%	8.88%	7.67%
Lower Quartile	0.69%	2.21%	3.96%	7.78%	8.40%	8.91%	8.47%	7.33%
Lowest	-0.38%	1.14%	0.86%	5.49%	7.44%	8.12%	7.86%	7.13%
Range	2.90%	2.64%	6.48%	4.60%	2.99%	2.45%	1.88%	1.43%
Number of Participants	14	14	14	14	14	14	13	10
			Equi	ty Mandates - Dom	nestic			
Highest	3.58%	8.03%	8.88%	12.54%	12.05%	12.35%	11.52%	8.31%
Upper Quartile	2.04%	5.60%	7.08%	10.31%	11.58%	11.21%	9.86%	8.20%
Median	1.59%	4.09%	6.03%	9.21%	8.77%	10.77%	9.44%	8.11%
Average	1.72%	4.83%	5.29%	8.45%	9.70%	10.50%	9.45%	7.91%
Lower Quartile	1.24%	3.54%	3.89%	6.98%	8.36%	10.14%	9.03%	7.93%
Lowest	0.31%	3.39%	0.17%	2.84%	7.22%	7.69%	7.41%	6.98%
Range	3.26%	4.64%	8.70%	9.70%	4.83%	4.67%	4.10%	1.34%
Number of Participants	7	7	7	7	7	7	6	5
			Εqι	uity Mandates - Glo	obal			
Highest	0.60%	3.70%	14.29%	22.46%	18.43%	19.34%	17.49%	16.38%
Upper Quartile	0.49%	2.23%	11.60%	16.96%	15.82%	16.48%	14.47%	13.93%
Median	0.39%	0.76%	8.92%	11.46%	13.21%	13.62%	11.45%	11.49%
Average	-0.35%	1.74%	9.85%	14.60%	13.94%	14.70%	12.78%	12.01%
Lower Quartile	-0.82%	0.76%	7.62%	10.66%	11.69%	12.37%	10.43%	9.82%
Lowest	-2.04%	0.76%	6.33%	9.87%	10.17%	11.12%	9.40%	8.16%
Range	2.63%	2.94%	7.97%	12.59%	8.26%	8.22%	8.08%	8.22%
Number of Participants	3	3	3	3	3	3	3	3

	41	NVESTABLE ACTIVE		TA ANALYSIS TO TH	HE END OF JUNE 20	24		
	Active Return - Month	Active Return - Quarter	Active Return - Year to Date	Active Return - 1 Year	Active Return - 3 Years (p.a.)	Active Return - 5 Years (p.a.)	Active Return - 7 Years (p.a.)	Active Return - 10 Years (p.a.)
				Balanced Equity				
Highest	2.07%	1.62%	4.34%	5.89%	3.56%	3.40%	2.99%	2.30%
Upper Quartile	0.74%	0.55%	2.50%	1.87%	2.82%	2.28%	1.70%	1.47%
Median	0.51%	0.02%	0.30%	0.50%	0.12%	1.18%	0.96%	1.32%
Average	0.27%	0.05%	0.49%	0.75%	0.96%	1.25%	1.05%	1.14%
Lower Quartile	-0.08%	-0.28%	-1.04%	-0.32%	-0.40%	0.17%	0.47%	1.10%
Lowest	-2.21%	-1.59%	-4.61%	-4.78%	-1.58%	-0.41%	-0.82%	-0.84%
Number of Participants	14	14	14	14	14	14	13	10
Highest	3.72%	2.91%	4.82%	8.90%	5.42%	3.47%	3.66%	2.70%
Upper Quartile	0.54%	1.78%	3.98%	3.48%	3.44%	3.07%	2.39%	2.43%
Median	0.28%	-0.32%	2.60%	1.12%	1.88%	2.47%	1.36%	2.12%
Average	0.26%	-0.09%	1.41%	1.64%	1.56%	1.79%	1.41%	1.67%
Lower Quartile	-0.16%	-1.40%	-0.10%	-0.85%	-0.49%	0.58%	0.23%	1.48%
Lowest	-2.94%	-3.96%	-5.30%	-3.79%	-2.25%	-0.73%	-0.53%	-0.38%
Number of Participants	7	7	7	7	7	7	6	5
			Eq	uity Mandates - Glol	bal			
Highest	-0.92%	-0.54%	7.14%	10.47%	8.99%	7.58%	4.44%	7.96%
Upper Quartile	-1.28%	-0.76%	4.03%	6.41%	6.46%	4.81%	2.16%	5.05%
Median	-1.64%	-0.98%	0.91%	2.35%	3.94%	2.05%	-0.12%	2.14%
Average	-1.64%	-0.98%	0.91%	2.35%	3.94%	2.05%	-0.12%	2.14%
Lower Quartile	-1.99%	-1.19%	-2.21%	-1.71%	1.41%	-0.72%	-2.40%	-0.77%
Lowest	-2.35%	-1.41%	-5.32%	-5.77%	-1.11%	-3.48%	-4.67%	-3.68%
Number of Participants	2	2	2	2	2	2	2	2

Network Network Network Network Network Network Network Network 270/cr Shari'ah Balancad Fund 11.37% 2.27% 11 -0.13% -0.01% 0.20% 0.22% 1.00% 8 10.05% 5 9.94% 0.90% 0.27% 8 2.32% 2.018% 3.04% 7 6.93% 5.28% 1.00% 8 10.15% 1.34% 0.27% 0.90% 6.22% 1.01% 5.55% 5.39% 0.44% Alexander Forbes Investments Shari'ah High Growh 8.84% 4.18% 4.46% 3 1.27% 4.01% 5.28% 2 30.38% 0.18% 1.18% 4.48% 1.27% 4.01% 5.28% 2 30.38% 0.18% 1.18% 4.26% 1.27% 4.01% 5.28% 2 30.38% 0.18% 0.18% 0.18% 0.18% 0.18% 0.18% 0.18% 0.18% 0.18% 0.18% 0.42% 0.42% 0.116% 5.25% 3.24% 0.28% 5.26%	INVESTMENT DATA TO THE END OF JUNE 2024																				
Portfolio Benchmark Active Return Rank								PEI	RFORMAN	CE DATA											
Portfold Backmark Return Raturn Return Re			Calendar Yea	ar 2023			Calendar Ye	ear 2022		Calendar Year 2021				Calendar Year 2020				Calendar Year 2019			
270xr Sharian Balancad Prescient FoF 9.98% 12.23% -2.27% 11 0.13% 0.03% 8 23.28% 20.18% 3.10% 7 6.83% 6.28% 1.66% 5 8.94% 9.00% -0.56% 270xr Sharian Wealth Builder Fund 10.87% 12.48% 10.48% 12.48% 10.18% 12.48% 3.10% 7 6.83% 6.49% 2.47% 3 10.16% 15.84% -4.48% -5.28% 2.18% 10.16% 15.84% -5.28% -5.28% 2.12% 11 8.86% 6.49% -2.47% 3 10.16% 15.84% -5.86% -4.46% -5.28% 2.03% 0.94% 12 7.23% 5.21% 2.04% 11.16% 0.43% 11.16% 0.43% 11.12% -4.46% 12.28% 1.02% 12.28% 1.02% 1.04% 1.04% 2.04% 0.26% 0.03% 0.18% 0.18% 0.13% 0.26% 0.03% 0.12% 1.04% 1.16% 0.26% 0.03% 0.18% 0.14%		Portfolio	Benchmark		Rank	Portfolio	Benchmark		Rank	Portfolio	Benchmark		Rank	Portfolio	Benchmark		Rank	Portfolio	Benchmark		Rank
27/Dvc Shariah Multi-Managed Balanced Fund 11.38% 12.78% -1.40% 9 0.69% -0.21% 0.00% 5 22.88% 19.82% 3.00% 8 7.09% 6.84% 1.06% 8 10.15% 13.48% -3.49% Zitrus Shariah Medium Growth 5.82% 2.68% 1.40% 5.77% 1 21.87% 20.03% 0.94% 12 7.23% 5.21% 4.105% 9.43% 1.65% Alexander Forbes Investments Shariah Medium Growth 5.82% 2.68% 0.49% 1.2 7.23% 5.21% 4.00% 9.4% 1.65% Alexander Forbes Investments Shariah Medium Growth 8.21% 1.22% 4.40% 3 0.18% 1.2 7.23% 5.20% 4.40% 9.5% 2.28% 20.03% 0.84% 1.6 6.20% 1.15% 9.51% 2.09% 1.12% Camisse Islanic Balanced Fund 8.21% 1.60% 0.69% 7 22.85% 20.30% 3.44% 4 9.51% 5.20% 4.41% 9.51% 2.09% 1.15% 9.51% 2.09% 1.16% 9.20% 1.16% 9.20% <td></td> <td></td> <td></td> <td></td> <td></td> <td></td> <td></td> <td>B</td> <td>alanced Ma</td> <td>andates</td> <td></td>								B	alanced Ma	andates											
ZPCourSharlah Wealth Builder Fund 10.67% 13.49% -2.62% 12 -0.48% -1.68% 1.23% 3 26.61% 2.02% 11 9.69% 6.49% 2.47% 3 10.15% 15.55% -5.39% Alexander Forbes Investments Sharlah Huigh Growth 8.64% 4.18% 4.46% 3 1.27% 4.01% 5.28% 2.03% 30.18% 0.18% 13 6.12% 5.20% 2.07% 4 11.89% 9.43% 1.12% Camisas Islamic Balanced Fund 8.21% 12.26% 4.04% 0.49% 6.08% 7.22,60% 8.34% 4 9.51% 5.20% 4.30% 1 11.89% 9.41% 2.08% 0.08% 7.22,60% 4.30% 1 11.89% 9.41% 2.08% 0.33% 6.47% 1.491% 2 4.27% 6.47% 1.27% 1.45% 2.08% 0.20% 6.286% 2.237% 0.02% 4.30% 1 11.88% 9.41% 2.20% 2.33% 8.47% 14.91% 2.4 4.27% 6.47% 17% 0.42% 6.56% 3.72% 2.26% 3.72%	27four Shari'ah Balanced Prescient FoF		12.23%	-2.27%	11	-0.13%	-0.51%	0.37%	8	23.28%	20.18%	3.10%	7		5.28%	1.65%	5	8.94%	9.50%	-0.56%	9
Alexander Forbes Investments Shariah High Growth 5.84% 2.68% 3.13% 5 4.80% 1.40% 5.77% 1 21.87% 2.03% 0.94% 12 7.23% 5.21% 2.02% 4 11.08% 9.4% 1.65% Alexander Forbes Investments Shariah High Growth 8.64% 4.18% 4.40% 14 5.27% 1 21.87% 2.03% 0.94% 12 7.23% 5.21% 4.04% 14 0.35% 0.64% 0.89% 6 28.66% 20.30% 8.13% 4 1.51% 5.20% 4.30% 1 11.68% 12.09% 11.88% 1.20% 0.43% 1 11.65% 12.09% 12.09% 1 11.55% 12.09% 12.09% 13 22.65% 23.47% 0.08% 4 1.03% 4.47% 17.65% 1 3.63% 4.17% 1.45% 6.56% 5.60% 2.00% 13 24.12% 6.47% 17.76% 1 3.63% 4.17% 1.45% 6.56% 5.60%	27four Shari'ah Multi-Managed Balanced Fund	11.38%	12.78%	-1.40%	9	0.69%	-0.21%	0.90%	5	22.88%	19.82%	3.06%	8	7.99%	6.93%	1.06%	8	10.16%	13.64%	-3.48%	13
Alexander Forbes Investments Shariah High Growth 8.4% 4.18% 4.46% 3 1.2% 4.01% 5.28% 2 30.36% 0.18% 13 6.12% 5.69% 0.43% 9 12.99% 11.88% 1.12% Camissa blanic Balanced Fund 12.11% 12.29% 4.04% 14 0.39% 0.64% 7 22.66% 23.34% 4 9.51% 5.20% 1 11.18% 9.61% 2.04% Camissa blanic Balanced Fund 10.17% 8.52% 1.66% 0.06% 7 22.66% 23.47% 0.82% 14 9.51% 1.018% 9.61% 2.04% Oasis Crescent Balanced Progressiva 10.61% 6.52% 4.09% 4 1.40% 1.42% 6.47% 17.6% 1 3.63% 4.17% 1.41% 4.43% 1.27% 1.42% 6.47% 17.6% 1 3.66% 5.69% 5.79% Oasis Crescent Balanced Progressiva 10.87% 7.55% 7.51% 1 0.26% 0.30% 0.65% <td< td=""><td></td><td></td><td></td><td>-2.82%</td><td>12</td><td></td><td>-1.68%</td><td>1.23%</td><td>3</td><td>26.61%</td><td></td><td>2.12%</td><td>11</td><td></td><td>6.49%</td><td></td><td>3</td><td></td><td>15.55%</td><td>-5.39%</td><td>14</td></td<>				-2.82%	12		-1.68%	1.23%	3	26.61%		2.12%	11		6.49%		3		15.55%	-5.39%	14
Carnissa Islamic Balanced Fund 8.21% 12.25% 4.04% 14 0.35% 0.54% 0.89% 6 28.65% 23.30% 5.34% 9.51% 5.20% 4.30% 1 11.67% 9.25% 2.44% Desis Crescent Balanced High Equity 10.17% 8.52% 4.09% 4 2.38% 2.44% 0.42% 10 11.67% 9.25% 2.44% Dasis Crescent Balanced High Equity 10.61% 6.52% 4.09% 4 -1.40% 8.41% -9.80% 13 2.412% 6.47% 17.65% 1 3.63% 4.17% -0.55% 11 10.16% 4.58% 5.60% Dasis Crescent Balanced Stable 10.87% 5.22% 5.35% 2 -1.03% 7.41% -8.43% 12 18.19% 5.47% 12.22% 3 4.62% 3.17% 1.46% 5.65% 5.67% Old Mutual Shariah Balanced 14.75% 7.25% 7.51% 1 -0.26% 0.30% -0.56% 10 23.50% 19.46% 4.	Alexander Forbes Investments Shari'ah Medium Growth	5.82%	2.68%	3.13%	5	4.36%	-1.40%	5.77%	1		20.93%	0.94%	12			2.02%	4	11.08%	9.43%	1.65%	6
Element Islamic Balanced 7,74% 9,55% -1,82% 10 -0.92% -1,60% 0.68% 7 22,65% 23,47% -0.82% 14 5,03% 5,45% -0.42% 10 11,87% 9,23% 2,44% Oasis Crescent Balanced Progressive 10,61% 6,52% 4,09% 4 -1,40% 8,41% -9,80% 13 24,12% 6,47% 17,76% 1 3,63% 4,17% -0,55% 11 10,16% 4,56% 5,60% Oasis Crescent Balanced Stable 10,67% 6,52% 4,09% 4 -1,40% 8,41% -9,80% 13 24,12% 6,47% 17,76% 1 3,63% 4,17% -0,55% 11 10,16% 4,56% 5,60% Old Mutual Shariah Balanced 14,75% 7,25% 7,51% 1 -0,26% 0,30% -0,56% 10 23,50% 12,71% 10 6,36% 5,24% 11,2% 7 7,69% 9,52% 1,63% Sentio SCHilkma Shariah Balanced 10,17%	Alexander Forbes Investments Shari'ah High Growth	8.64%	4.18%	4.46%	3	1.27%	-4.01%	5.28%	2	30.36%	30.18%	0.18%	13	6.12%	5.69%	0.43%	9	12.99%	11.88%	1.12%	7
Element Islamic Balanced 7,74% 9,55% 1.12% 10 -0.92% 1.60% 0.68% 7 22,65% 23,47% -0.82% 14 5.03% 5.45% -0.42% 10 11.87% 9,23% 2.44% Oasis Crescent Balanced Progressive 10.61% 6.52% 4.09% 4 -1.40% 8.41% -9.80% 13 24.12% 6.47% 17.65% 1 3.63% 4.17% -0.55% 11 10.16% 4.56% 5.60% Oasis Crescent Balanced Stable 10.67% 6.52% 4.09% 4 -1.40% 8.41% -9.80% 13 24.12% 6.47% 17.65% 1 3.63% 4.17% -0.55% 11 10.16% 4.56% 5.60% Old Mutual Shariah Balanced 10.77% 7.55% 1 -0.26% 0.30% -0.56% 10 23.50% 19.46% 4.04% 6 5.14% 7.0% -2.56% 13 10.08% 1.63% Stribus Clinkma Shariah Balanced 10.17% 10.20%																					
Oasis Crescent Balanced High Equity 10.17% 8.52% 1.05% 6 -0.05% 10.41% -1.04% 14 23.38% 8.47% 14.91% 2 4.72% 6.17% -1.45% 12 10.28% 6.56% 3.72% Oasis Crescent Balanced Progressive 10.61% 6.52% 4.03% 7.41% 9.80% 13 24.12% 6.47% 17.65% 1 3.63% 4.17% -0.55% 11 10.18% 6.56% 3.72% Oasis Crescent Balanced Stable 10.87% 5.52% 5.35% 2 -1.03% 7.41% 9.80% 13 24.12% 6.47% 17.65% 1 3.65% 5.79% Old Mutual Shariah Balanced 14.75% 7.25% 7.51% 1 -0.26% 0.30% 0.56% 10 23.50% 10 6.36% 5.24% 1.12% 7 7.69% 9.52% -1.53% Sentio SCI Hikma Shariah Balanced 10.01% 6.00% 0.00% 0.02% 0.99% 2.271% 2.63% 5.24% 1.12% 7 7.69% 9.52% -1.83% Stravit SCI Hikma Shariah Bal									6				4				1				5
Oasis Crescent Balanced Progressive 10.61% 6.52% 4.09% 4 -1.40% 8.41% -9.80% 13 24.12% 6.47% 17.65% 1 3.63% 4.17% -0.55% 11 10.16% 4.56% 5.60% Oasis Crescent Balanced Stable 10.87% 5.52% 5.35% 2 -1.03% 7.41% -8.43% 12 18.18% 5.47% 12.72% 3 4.62% 3.17% 1.45% 6 9.35% 3.56% 5.79% Old Mutual Shari ah Balanced 14.75% 7.25% 7.51% 1 0.026% 0.30% -0.56% 10 23.50% 19.46% 4.04% 6 5.14% 7.07% -2.56% 13 10.08% -1.57% Sertio SCI Hikma Shariah Balanced 7.39% 10.02% -0.04% 8 0.06% -0.92% 0.98% 4 25.10% 22.39% 2.71% 9 6.94% 3.35% 3.59% 2 9.79% 8.79% 1.00% STANLIB Muti-Manager Shari'ah Balanced 10.47% 0.69% 0.41% 0.66% 5 34.51% 3.191% 2.54% <td></td> <td></td> <td></td> <td></td> <td>10</td> <td></td> <td></td> <td></td> <td>7</td> <td></td> <td></td> <td></td> <td>14</td> <td></td> <td></td> <td></td> <td></td> <td></td> <td></td> <td></td> <td>4</td>					10				7				14								4
Oasis Crescent Balanced Stable 10.87% 5.52% 5.35% 2 1.03% 7.41% -8.43% 12 18.18% 5.47% 12.72% 3 4.62% 3.17% 1.45% 6 9.35% 3.56% 5.79% Old Mutual Shari'ah Balanced 14.75% 7.51% 1 -0.26% 0.30% -0.56% 10 23.50% 19.46% 4.04% 6 5.14% 7.70% -2.56% 13 10.08% 11.65% -1.57% Sentio SCI Hikma Shari'ah Balanced 7.39% 10.95% -3.56% 13 -0.97% -0.27% 9 22.74% 20.18% 2.57% 10 6.36% 5.24% 1.12% 7 7.69% 9.52% -1.83% SIM Nur Balanced Portfolio 10.17% 10.20% -0.04% 8 0.06% -0.92% 0.98% 4 25.10% 22.39% 3.35% 3.35% 3.59% 1 4.00% -1.69% -1.01% -1.69% -1.69% 1.00% -1.69% -1.69% -1.00% -2.6					6								2								3
Old Mutual Shari'ah Balanced 14.75% 7.25% 7.51% 1 -0.26% 0.30% -0.27% 9 23.50% 10 23.50% 10 6 5.14% 7.70% -2.56% 13 10.08% -1.57% Sentio SCI Hikma Shari'ah Balanced 7.39% 10.95% -3.56% 13 -0.97% -0.27% 9 22.74% 20.18% 2.57% 10 6.36% 5.24% 1.12% 7 7.69% 9.52% -1.83% SMM Nur Balanced 10.17% 10.20% -0.04% 8 0.06% -0.92% 0.98% 4 25.10% 22.39% 2.71% 9 6.94% 3.35% 3.59% 2 9.79% 8.79% 1.00% STANLIB Multi-Manager Shari'ah Balanced 12.31% 11.26% 1.04% 7 -0.69% -0.01% -0.66% 5 34.51% 7.30% 11.66% -4.36% 14 10.52% 2.66% Carrissa Islamic Equity Fund 6.42% 7.35% -0.66% 5 34.51% <t< td=""><td>· · · · · · · · · · · · · · · · · · ·</td><td></td><td></td><td></td><td>4</td><td></td><td></td><td></td><td></td><td></td><td></td><td></td><td>1</td><td></td><td></td><td></td><td>11</td><td></td><td></td><td></td><td>2</td></t<>	· · · · · · · · · · · · · · · · · · ·				4								1				11				2
Sentio SCI Hikma Shari'ah Balanced 7.39% 10.95% -3.56% 13 -0.97% -0.27% 9 22.74% 20.18% 2.57% 10 6.36% 5.24% 1.12% 7 7.69% 9.52% -1.83% SMM Nur Balanced Portfolio 10.17% 10.20% -0.04% 8 0.06% -0.92% 0.98% 4 25.10% 22.39% 2.71% 9 6.94% 3.35% 3.59% 2 9.79% 8.79% 1.00% STANLIB Multi-Manager Shari'ah Balanced 12.31% 1.04% 7 -0.69% -0.01% -0.68% 1 9.72% 7.38% 5 7.30% 11.66% 4.36% 14 10.52% 13.79% -3.26% Equity Mandates - Domestic Equity Mandates - Domestic Canisas Islamic Equity Fund 6.42% 7.35% 0.66% 5 34.51% 31.91% 2.60% 5 9.74% -1.59% 11.33% 1 5.30% 7.96% -2.66% Camisa Islamic Equity Fund <td>Oasis Crescent Balanced Stable</td> <td>10.87%</td> <td>5.52%</td> <td>5.35%</td> <td>2</td> <td>-1.03%</td> <td>7.41%</td> <td>-8.43%</td> <td>12</td> <td>18.18%</td> <td>5.47%</td> <td>12.72%</td> <td>3</td> <td>4.62%</td> <td>3.17%</td> <td>1.45%</td> <td>6</td> <td>9.35%</td> <td>3.56%</td> <td>5.79%</td> <td>1</td>	Oasis Crescent Balanced Stable	10.87%	5.52%	5.35%	2	-1.03%	7.41%	-8.43%	12	18.18%	5.47%	12.72%	3	4.62%	3.17%	1.45%	6	9.35%	3.56%	5.79%	1
Sentio SCI Hikma Shari'ah Balanced 7.39% 10.95% -3.56% 13 -0.97% -0.27% 9 22.74% 20.18% 2.57% 10 6.36% 5.24% 1.12% 7 7.69% 9.52% -1.83% SMM Nur Balanced Portfolio 10.17% 10.20% -0.04% 8 0.06% -0.92% 0.98% 4 25.10% 22.39% 2.71% 9 6.94% 3.35% 3.59% 2 9.79% 8.79% 1.00% STANLIB Multi-Manager Shari'ah Balanced 12.31% 1.04% 7 -0.69% -0.01% -0.68% 1 9.72% 7.38% 5 7.30% 11.66% 4.36% 14 10.52% 13.79% -3.26% Equity Mandates - Domestic Equity Mandates - Domestic Canisas Islamic Equity Fund 6.42% 7.35% 0.66% 5 34.51% 31.91% 2.60% 5 9.74% -1.59% 11.33% 1 5.30% 7.96% -2.66% Camisa Islamic Equity Fund <td></td>																					
SMM Nur Balanced Portfolio 10.17% 10.20% -0.04% 8 0.06% -0.92% 0.98% 4 25.10% 22.39% 2.71% 9 6.94% 3.35% 3.59% 2 9.79% 8.79% 1.00% STANLIB Multi-Manager Shari'ah Balanced 12.31% 11.26% 1.04% 7 -0.69% -0.01% -0.68% 11 27.10% 19.72% 7.38% 5 7.30% 11.66% -4.36% 14 10.52% 13.79% -3.26% Control of the contr					1				10				6				13				10
STANLIB Multi-Manager Shari'ah Balanced 12.31% 11.26% 1.04% 7 -0.69% -0.01% -0.68% 11 27.10% 19.72% 7.38% 5 7.30% 11.66% -4.36% 14 10.52% 13.79% -3.26% V <					13				9				10				7				11
And and and and any of the second s					8				4				9								8
27four Shari'ah Active Equity 10.40% 8.27% 2.13% 3 -4.00% -3.34% -0.66% 5 34.51% 31.91% 2.60% 5 9.74% -1.59% 11.33% 1 5.30% 7.96% -2.66% Camissa Islamic Equity Fund 6.42% 7.35% -0.94% 5 -2.55% 3.05% -5.61% 6 39.55% 26.98% 12.57% 1 6.52% 2.20% 4.32% 3 12.02% 7.96% 4.06% Element Islamic Equity Fund 10.55% 8.37% 2.17% 2 -0.19% -3.36% 3.16% 2 33.34% 32.00% 1.34% 6 7.20% 4.91% 2.29% 4 13.77% 8.03% 5.74% Mazi Shari'ah Equity Fund -7.18% -4.67% -2.51% 7 14.09% 5.29% 8.80% 1 34.07% 30.96% 3.11% 4 15.10% -7.51% 2 16.45% 10.67% 0.11% Oasis Crescent Equity Fund 9.18% 10.50%<	STANLIB Multi-Manager Shari'ah Balanced	12.31%	11.26%	1.04%	7	-0.69%	-0.01%	-0.68%	11	27.10%	19.72%	7.38%	5	7.30%	11.66%	-4.36%	14	10.52%	13.79%	-3.26%	12
27four Shari'ah Active Equity 10.40% 8.27% 2.13% 3 -4.00% -3.34% -0.66% 5 34.51% 31.91% 2.60% 5 9.74% -1.59% 11.33% 1 5.30% 7.96% -2.66% Camissa Islamic Equity Fund 6.42% 7.35% -0.94% 5 -2.55% 3.05% -5.61% 6 39.55% 26.98% 12.57% 1 6.52% 2.20% 4.32% 3 12.02% 7.96% 4.06% Element Islamic Equity 10.55% 8.37% 2.17% 2 -0.19% -3.36% 3.16% 2 33.34% 32.00% 1.34% 6 7.20% 4.91% 2.29% 4 13.77% 8.03% 5.74% Mazi Shari'ah Equity Fund -7.18% -4.67% -2.51% 7 14.09% 5.29% 8.80% 1 34.07% 30.96% 3.11% 4 15.10% 7.51% 2 16.45% 16.70% -0.25% Oasis Crescent Equity Fund 9.18% 10.50% -1.32% 6 0.80% -2.09% 3.28% 3.28% 7.09% <th< td=""><td></td><td></td><td></td><td></td><td></td><td></td><td></td><td>Equity</td><td>v Mandatos</td><td>- Domostic</td><td></td><td></td><td></td><td></td><td></td><td></td><td></td><td></td><td></td><td></td><td></td></th<>								Equity	v Mandatos	- Domostic											
Camissa Islamic Equity Fund 6.42% 7.35% -0.94% 5 -2.55% 3.05% -5.61% 6 39.55% 26.98% 12.57% 1 6.52% 2.20% 4.32% 3 12.02% 7.96% 4.06% Element Islamic Equity 10.55% 8.37% 2.17% 2 -0.19% -3.36% 3.16% 2 33.34% 32.00% 1.34% 6 7.20% 4.91% 2.29% 4 13.77% 8.03% 5.74% Mazi Shari'ah Equity Fund -7.18% -4.67% -2.51% 7 14.09% 5.29% 8.80% 1 34.07% 30.96% 3.11% 4 15.10% 7.51% 2 16.45% 16.70% -0.25% Oasis Crescent Equity Fund 9.18% 10.50% -1.32% 6 0.80% -2.09% 3 28.73% 35.82% -7.09% 7 3.88% 6.10% -2.22% 6 10.68% 10.57% 0.11% Oasis Crescent Equity Fund 14.03% 4.62% 9.41% 1 -2.13% -3.53% 1.40% 4 36.23% 32.49% 3 <td>27 four Sharilah Activa Equity</td> <td>10.40%</td> <td>0.070/</td> <td>2 120/</td> <td>2</td> <td>4.00%</td> <td>2 2 4 0/</td> <td></td> <td></td> <td>1</td> <td>21 019/</td> <td>2 60%</td> <td>5</td> <td>0.749/</td> <td>1 50%</td> <td>11 220/</td> <td>1</td> <td>E 20%</td> <td>7.069/</td> <td>2.66%</td> <td>6</td>	27 four Sharilah Activa Equity	10.40%	0.070/	2 120/	2	4.00%	2 2 4 0/			1	21 019/	2 60%	5	0.749/	1 50%	11 220/	1	E 20%	7.069/	2.66%	6
Element Islamic Equity 10.55% 8.37% 2.17% 2 -0.19% -3.36% 3.16% 2 33.34% 32.00% 1.34% 6 7.20% 4.91% 2.29% 4 13.77% 8.03% 5.74% Mazi Shari'ah Equity Fund -7.18% -4.67% -2.51% 7 14.09% 5.29% 8.80% 1 34.07% 30.96% 3.11% 4 15.10% 7.58% 7.51% 2 16.45% 16.70% -0.25% Oasis Crescent Equity Fund 9.18% 10.50% -1.32% 6 0.80% -2.09% 2.89% 3 28.73% 35.82% -7.09% 7 3.88% 6.10% -2.22% 6 10.68% 10.57% 0.11% Oasis Crescent Equity Fund 14.03% 4.62% 9.41% 1 -2.13% -3.53% 1.40% 4 36.23% 32.99% 3.24% 3 2.37% 6.16% -3.79% 7 10.67% 15.51% -4.84%					5				<u>5</u>				<u> </u>				<u> </u> 2				6
Maxi Shari'ah Equity Fund -7.18% -4.67% -2.51% 7 14.09% 5.29% 8.80% 1 34.07% 30.96% 3.11% 4 15.10% 7.58% 7.51% 2 16.45% 16.70% -0.25% Oasis Crescent Equity Fund 9.18% 10.50% -1.32% 6 0.80% -2.09% 2.89% 3 28.73% 35.82% -7.09% 7 3.88% 6.10% -2.22% 6 10.68% 10.57% 0.11% Old Mutual Shari'ah Equity 14.03% 4.62% 9.41% 1 -2.13% -3.53% 1.40% 4 36.23% 32.99% 3.24% 3 2.37% 6.16% -3.79% 7 10.67% 15.51% -4.84%	· · ·				<u> </u>				2				<u> </u>				<u> </u>				<u> </u>
Oasis Crescent Equity Fund 9.18% 10.50% -1.32% 6 0.80% -2.09% 2.89% 3 28.73% 35.82% -7.09% 7 3.88% 6.10% -2.22% 6 10.68% 10.57% 0.11% Oasis Crescent Equity Fund 9.18% 10.50% -1.32% 6 0.80% -2.09% 2.89% 3 28.73% 35.82% -7.09% 7 3.88% 6.10% -2.22% 6 10.68% 10.57% 0.11% V <td></td> <td></td> <td></td> <td></td> <td><u> </u></td> <td></td> <td></td> <td></td> <td><u> </u></td> <td></td> <td></td> <td></td> <td>0</td> <td></td> <td></td> <td></td> <td>4</td> <td></td> <td></td> <td></td> <td></td>					<u> </u>				<u> </u>				0				4				
Image: Constraint of the constraint					6				3								6				
		9.1070	10.3076	-1.52 /0	0	0.0078	-2.0970	2.0370	5	20.7570	55.02 /0	-7.0370	I	5.0070	0.1070	-2.22 /0	0	10.0076	10.57 /0	0.1170	
	Old Mutual Shari'ab Equity	1/ 03%	1 62%	Q /1%	1	-2 13%	-3 53%	1 /0%	1	36.23%	32.00%	3 24%	3	2 37%	6 16%	-3 70%	7	10.67%	15 51%	-1.81%	7
					4				7				2				5				5
		0.0070	0.0070	0.2070	<u>т</u>	7.0770	2.0170	0.0770	1	01.0270	20.2070	0.0770	۲	1.0070	1.0170	0.0770	0	1.22/0	0.0070		
Equity Mandates - Global						<u> </u>		Equi	ty Mandate	es - Global								I			
Element Islamic Global Equity 21.76% 35.26% -13.50% 3 -3.49% -20.04% 16.55% 1 23.58% 25.18% -1.60% 3 12.19% 32.96% -20.77% 3 18.68% 25.49% -6.81%	Element Islamic Global Equity	21.76%	35.26%	-13.50%	3	-3.49%	-20.04%	16.55%	1	23.58%	25.18%	-1.60%	3	12.19%	32.96%	-20.77%	3	18.68%	25.49%	-6.81%	2
					2				2				2				2				3
Visio BCI Shari'ah Equity fund 14.30% -8.32% 22.62% 1 -3.36% -0.53% -2.83% 3 31.41% 23.02% 8.39% 1 6.77% 3.33% 3.44% 1 6.60% 12.51% -5.91%					1				3				1				1				1

Objective - The portfolios included in this survey represent Shari'ah compliant portfolios with various benchmarks. Shari'ah related informationabout the manager is reflected below.

			Manager Information		
Asset Manager	Shari'ah Advisory Board / Supervisory Committee	Shari'ah Standard	Frequency of portfolio auditing for Shariah compliance	Who manages the Shari'ah compliance of the fund?	How is non-permissable income "purified"?
27four Investment Managers	Mufti Ahmed Suliman Mufti Mohammed Ashraf Mufti Zaid Haspatel	AAOIFI	Bi-annually	The Shari'ah Supervisory Board (SSB) advises on Shari'ah compliance matters.	Distributions of non-permissable income (NPI) is done according to an NPI application process, overseen and approved by the SSB.
Alexander Forbes Investments	Mufti Ahmed Suliman Mufti Yusuf Suliman Mufti Mohammad Karaan	AAOIFI	Bi-annually	Alexander Forbes Investment Shari'ah Supervisory Committee in conjunction with the Compliance team.	Donated to charities approved by the Alexander Forbes Investments' Shari'ah Supervisory Committee.
Camissa Asset Management	Maulana Muhammed Carr Mufti Zubair Bayat Mufti Ahmed Suliman	AAOIFI	Bi-annually	Camissa Shari'ah Board in conjunction with internal Shari'ah supervisory processes.	h Donated to charities approved by the Camissa Asset Management's Shari'ah Advisory Board.
Element Investment Managers	Mufti Mohammed Ali Mufti Ashraf Qureshi Mufti Ahmed Suliman Mufti Yusuf Suliman	Adheres to AAOIFI with the exception that Total Assets are used as the denominator to assess permissibility of company /share balance sheet ratios instead of Total Market Capitilisation.	Monthly	Element Shari'ah Board in conjunction with the portfolio manager.	Donated to charities, typically the asset manager donates to Mustadifin and IPSA.
Mazi Asset Management	Mufti Ahmed Suliman Mufti Yusuf Suliman Mufti Mohammad Karaan	AAOIFI	Bi-annually	Alexander Forbes Investment Shari'ah Supervisory Committee in conjunction with the Compliance team.	Donated to charities approved by the Alexander Forbes Investments' Shari'ah Supervisory Committee.
Oasis Asset Management	Shaykh Nedham Yaqoobi Shaykh Yusuf Talal De Lorenzo Prof. Mohd Daud Bakar Mohamed Shaheen Ebrahim	AAOIFI IAIE IFSB GCIBFI	Annually	Oasis Shari'ah Advisory Board in conjunction with the Compliance team.	Donated to a registered charitable organisation for charitable causes in the area of disaster relief, education, sport and healthcare.
Old Mutual Investment Group	Mufti Shafique Ahmed Jakhura Adv. Mohamed Shoaib Omar Mufti Zubair Bayat	AAOIFI	Annually	Old Mutual Investment Group's Shari'ah Supervisory Board in conjunction with the Compliance team as well as the Albaraka Bank's Shari'ah compliance department.	Deposited into the account of the SA Muslim Charitable Trust. The Trust is an independent organisation and is responsible for all charitable allocations. The Trust contributes towards four primary sectors: education, health, social
Sanlam Investment Managemen	See details for Camissa Asset Managers t See details for Old Mutual Investment Group See details for Sentio Capital Management	AAOIFI	See details for Camissa Asset Managers See details for Old Mutual Investment Group See details for Sentio Capital Management	See details for Camissa Asset Managers See details for Old Mutual Investment Group See details for Sentio Capital Management	Sanlam Private Wealth's Shari'ah platform assists with the distribution to charities. Charities who have benefitted in the past includes the Mustadafin Foundation and Gift of the Givers.
Sentio Capital Management	Qari Ayoob Essack Mufti Zaid Haspatal Mufti Ahmed Suliman	AAOIFI	Annually	Sentio Shari'ah Supervisory Board in conjunction with internal Shari'ah compliance processes.	Donated to charities approved by the Sentio Shari'ah Supervisory Board. Past recipients include the Caring Women's Forum and the Soweto Shura Council.
STANLIB Multi-Manager	Mufti Ahmed Suliman Suhail Mohamed Mufti Shafique Jakhura	AAOIFI	Annually	Shariah Advisory Committee	No NPI is accrued in the fund. It is stripped out in the underlying funds when the distribute. Also we don't earn bank interests, hence we don't generate any in the fund.
Visio Fund Management	Adv. Mohamed Shoaib Omar Mufti Bilal Jakhura Mufti Fahim Hoosen	AAOIFI	Annually	Visio BCI Shari'ah Supervisory Board in conjunction with internal Shari'ah compliance processes and the BCI Manco compliance department.	Donated to charities approved by the Visio Fund Management's Shari'ah Advisory Board.

Objective - The portfolios included in this survey represent Shari'ah compliant portfolios with various benchmarks. No carve-outs are reflected.

	BENCHMARK DESCRIPTIONS
	Balanced Mandates
27four Shari'ah Balanced Prescient FoF	Multi Asset - High Equity Portfolio Category Average (Net of fees)
	SA Equity: Average of SA Shari'ah General Equity Funds,
	Newplat: NewPlat ETF,
	SA Income: STeFI
	International: MSCI World Islamic Net TR Index,
27four Shari'ah Multi-Managed Balanced Fund	Global Sukuk: Dow Jones Global Sukuk Index
	SA Equity: Average of SA Shari'ah General Equity Funds,
	Newplat: NewPlat ETF,
	SA Income: STeFI
	International: MSCI World Islamic Net TR Index,
27four Shari'ah Wealth Builder Fund	Global Sukuk: Dow Jones Global Sukuk Index
Alexander Forbes Investments Shari'ah Medium Growth	STeFI Composite - 1% 40.00%, Shari'ah Equity Index 40.00%, MSCI World Islamic
Alexander Forbes Investments Shari'ah High Growth	Shari'ah Equity Index 50.00%, MSCI World Islamic Index 25.00%, STeFI Composite
Camissa Islamic Balanced Fund	Average performance South African - Multi Asset - High Equity funds
	Inception to 31 Dec 2012: Average TR of the Domestic Prudential Variable Equity ca
Element Islamic Balanced	Equity category; 1 Nov 2014 Average of all Shari'ah Balanced unit trust funds with a
Oasis Crescent Balanced High Equity	Headline Inflation + 3%
Oasis Crescent Balanced Progressive	Headline Inflation + 1%
Oasis Crescent Balanced Stable	Headline Inflation
	45% Customised SA Shari'ah Equity Index // 10% S&P Developed Markets Large ar
Old Mutual Shari'ah Balanced	month US Dollar LIBOR
Sentio SCI Hikma Shari'ah Balanced	(ASISA) South African MA High Equity
SMM Nur Balanced Portfolio	Market value weighted average return of the peer group of Shari'ah Balanced funds
STANLIB Multi-Manager Shari'ah Balanced	35% JSE/FTSE Shariah ALSI, 32.5% STeFI Composite less 0.5%, 30% Dow Jones
U	
	Equity Mandates - Domestic
27four Shari'ah Active Equity	Average of SA Shari'ah General Equity Funds
Camissa Islamic Equity Fund	Average performance in General Equity unit trust universe
Element Islamic Equity	Average of all Shari'ah Equity funds with a minimum track record of 1 year
Mazi Shari'ah Equity Fund	FTSE/JSE Shari'ah All Share Index (J143)
	Average South African Shari'ah Equity General benchmark. This is a peer group wh
Oasis Crescent Equity Fund	performance track record of more than 3 years.
Old Mutual Shari'ah Equity	85% Customised SA Shariah Equity Index and 15% S&P Dev Markets Large & Mid-
Sentio SCI Hikma Shari'ah General Equity	(ASISA) South African EQ General
	Equity Mandates - Global
Element Islamic Global Equity	Dow Jones Islamic Market World Index
Old Mutual Global Islamic Equity	S&P Developed Markets Large and Mid-Cap Shari'ah Index
Visio BCI Shari'ah Equity fund	FTSE JSE SHARIAH INDEX (J143 INDEX)

ic Index 10.00%, DJ Sukuk Index 5.00%, Shari'ah Local Property 5.00%

ite - 1% 13.00%, Shari'ah Local Property 7.00%, DJ Sukuk Index 5.00%

category; 1 Jan 2013 Average TR of South African - Multi Asset - High a minimum track record of 1 year

and Mid-Cap Shari'ah Index // 40% STEFI Composite Index – 0.5% // 5% 3

3

es Islamic Market World Index, 2.5% Bloomberg US T.Bill 1-3M TR Index

which consists of all funds with similar characteristics that have a

d-Cap Shari'ah Index

EXPLANATORY NOTES

The portfolios reflected in this survey comply with Shari'ah guidelines that govern Islamic Investment funds.

The general principles of Islamic Investments are:

- * The investment must comply with Shari'ah principles that govern Islamic investment funds and that prohibit investment in companies whose primary business is not consistent with Shari'ah principles;
- * Securities that do not meet specified financial parameters are excluded. This would include limits on interest bearing debt, interest earning assets or any other form of non-permissable income;
- * The fund manager conducts a purification process on the non-permissable income generated. The non-permissable income is usually donated to charity.

Glossary and Abbreviations:

AAOIFI - Accounting and Auditing Organisation for Islamic Financial Institutions.	GCIBF - General Council for Islan
IAIE - International Association for Islamic Economics.	IFSB - Islamic Financial Services
Halal refers to something that is permissible according to Islamic law. To be considered acceptable, a business transaction	Haram describes anything that is profit from any activity that violate and conventional financial service
	Purification refers to getting rid o unacceptable practices, so invest haram sources.
The Shariah sets guidelines for what is right and wrong in everyday life, including standards for food, family life, and business transactions.	Sukuk are asset-backed securitie Islamic prohibition on interest. Inst by the underlying assets. Sukuk a Islamic contracts.

General Disclaimers :

The information contained herein is supplied on an "as is" basis and has not been compiled to meet any third party's individual requirements. It is the responsibility of any third party to satisfy himself or herself, prior to relying on this information that the content meets the third party's individual requirements.

Nothing in this document, when read in isolation and without professional advice, should be construed as solicitation, offer, advice, recommendation, or any other enticement to acquire or dispose of any financial product, advice or investment, or to engage in any financial transaction or investment. A third party should consult with an authorised financial advisor prior to making any financial decisions.

Alexforbes has taken all reasonable steps to ensure the quality and accuracy of the contents of this document and encourages all readers to report incorrect and untrue information, subject to the right of Alexforbes to determine, in its sole and absolute discretion, the contents of this document. Irrespective of the attempts by Alexforbes to ensure the correctness of this document, Alexforbes does not make any warranties or representations that the content will in all cases be true, correct or free from any errors. In particular, certain aspects of this document might rely on or be based on information supplied to Alexforbes by other persons or institutions.

Performance figures are shown gross of fees and taxes. Past history is not necessarily a guide to future performance.

Quantitative figures are calculated on 3 year performance returns.

Performance should not be judged over a short period of time.

FAIS Notice and Disclaimer: This information is not advice as defined and contemplated in the Financial Advisory and Intermediary Services Act, 37 of 2002, as amended. Alexforbes shall not be liable for any actions taken by any person based on the correctness of this information.

<u>General :</u>

Managers are ranked from highest to lowest active return. In some cases rankings may be different due to return differences disguised by the rounding. Rankings are purely for illustrative purposes.

ess is not consistent with Shari'ah principles; her form of non-permissable income;

amic Banks and Financial Institutions.

s Board.

s unacceptable under Shariah law. It is considered inappropriate for a Muslim investor to tes Islamic principles. Certain industries, including alcohol, pornography, gambling, pork, ces, are inherently haram.

of unacceptable profits. Shariah prohibits Muslims from profiting, even indirectly, from stors are expected to account for and give away any income derived from riba or other

ties designed to provide a relatively fixed stream of investment income without violating the istead of interest payments, sukuk investors receive a pass-through of income generated are a Shariah-compliant tool for raising capital and may be structured around a variety of